# 6.2.3

2. Annual e-governance report approved by Governing Council/statutory bodies such as College Council, attested by Principal.

e- Administration

Faculty Feedback

From 2016-17 to 2020-21

# R. VITHALRAGINUCKINIEEIRANUG COLLEGE OF

O MIDC, VILAD GHAT, AHMEDNAGAR - 414111

# Staff Wise Feedback

Feedback for the year : 2016-2017 Branch : CIVIL Year : 2ND YR

### Staff Name : SHIRKE ANKUSH JAGANNATH

Feedback : SE CIVIL

#### Subject : ENGINEERING GEOLOGY

For Section : A

| Questions   | Rating | Rating % |
|---|--------|----------|
| CLASS ROOM CONTROL AND DISCIPLINE   | 3.40   | 85.00 %  |
| HOW DOSE THE TEACHER EXPLAIN THE SUBJECT?   | 3.53   | 88.25 %  |
| HOW IS CLARITY OF COMMUNICATION AND SPEED OF DELIVERY?                                  | 3.89   | 97.25 %  |
| NEATNESS AND CLARITY OF WRITING ON BLACK BOARD  | 3.58   | 89.50 %  |
| WHETHER TEACHER SOLVE OR DISCUSES UNIVERSITY QUESTION PAPER IN CLASSROOM?               | 3.62   | 90.50 %  |
| WHETHER THE TEACHER WAS WELL PREPARED FOR THE SUBJECT?                                  | 4.00   | 100.00 % |
| WHETHER THE TEACHER CONDUCTS LECTURES REGULARLY?  | 3.59   | 89.75 %  |
| WHETHER THE TEACHER ENCOURAGES QUESTIONS FROM STUDENT AND PROVIDES SATISFACTORY ANSWER? | 3.68   | 92.00 %  |

Total No Of Students : 19 All Question Average Rating :

91.53 %

#### Staff Name : WAGH MANOJ PANDURANG

Subject : DAMS AND HYDRAULIC STRUCTURES For Section : A

3.66

Feedback : BE CIVIL

| Questions   | Rating | Rating % |
|---|--------|----------|
| CLASS ROOM CONTROL AND DISCIPLINE   | 3.47   | 86.75 %  |
| HOW DOSE THE TEACHER EXPLAIN THE SUBJECT?   | 3.42   | 85.50 %  |
| HOW IS CLARITY OF COMMUNICATION AND SPEED OF DELIVERY?                                  | 3.81   | 95.25 %  |
| NEATNESS AND CLARITY OF WRITING ON BLACK BOARD  | 3.82   | 95.50 %  |
| WHETHER TEACHER SOLVE OR DISCUSES UNIVERSITY QUESTION PAPER IN CLASSROOM?               | 3.78   | 94.50 %  |
| WHETHER THE TEACHER WAS WELL PREPARED FOR THE SUBJECT?                                  | 3.82   | 95.50 %  |
| WHETHER THE TEACHER CONDUCTS LECTURES REGULARLY?  | 3.61   | 90.25 %  |
| WHETHER THE TEACHER ENCOURAGES QUESTIONS FROM STUDENT AND PROVIDES SATISFACTORY ANSWER? | 3.67   | 91.75 %  |

**Total No Of Students :** 17 All Question Average Rating : 3.68 91.88 %

Staff Name : KULKARNI VENKATESH RANGARAO

Subject : CONCRETE TECHNOLOGY

Feedback : SE CIVIL

For Section : A

Rating Questions Rating % CLASS ROOM CONTROL AND DISCIPLINE 2.85 71.25 % HOW DOSE THE TEACHER EXPLAIN THE SUBJECT? 3.11 77.75 % HOW IS CLARITY OF COMMUNICATION AND SPEED OF DELIVERY? 2.89 72.25 % NEATNESS AND CLARITY OF WRITING ON BLACK BOARD 2.74 68.50 % WHETHER TEACHER SOLVE OR DISCUSES UNIVERSITY QUESTION PAPER IN CLASSROOM? 2.81 70.25 % WHETHER THE TEACHER WAS WELL PREPARED FOR THE SUBJECT? 3.37 84.25 % WHETHER THE TEACHER CONDUCTS LECTURES REGULARLY? 3.36 84.00 % WHETHER THE TEACHER ENCOURAGES QUESTIONS FROM STUDENT AND PROVIDES 3.05 76.25 % SATISFACTORY ANSWER? 19 3.02

Total No Of Students :

All Question Average Rating :

75.56 %



#### Staff Name : AUTADE PANKAJ BHAUSAHEB

Feedback : TEST 7

#### Subject : ENGINEERING MECHANICS

For Section : B

| Questions   | Rating | Rating % |
|---|--------|----------|
| CLASS ROOM CONTROL AND DISCIPLINE   | 1.00   | 25.00 %  |
| NEATNESS AND CLARITY OF WRITING ON BLACK BOARD                            | 1.00   | 25.00 %  |
| WHETHER TEACHER SOLVE OR DISCUSES UNIVERSITY QUESTION PAPER IN CLASSROOM? | 2.50   | 62.50 %  |
| WHETHER THE TEACHER CONDUCTS LECTURES REGULARLY?                          | 2.50   | 62.50 %  |
| Feedback : TE CIVIL For Section : A                                       |        |          |
| Questions   | Rating | Rating % |
| CLASS ROOM CONTROL AND DISCIPLINE   | 3.85   | 96.25 %  |
| HOW DOSE THE TEACHER EXPLAIN THE SUBJECT?                                 | 3.92   | 98.00 %  |
| HOW IS CLARITY OF COMMUNICATION AND SPEED OF DELIVERY?                    | 3.85   | 96.25 %  |
| NEATNESS AND CLARITY OF WRITING ON BLACK BOARD                            | 3.44   | 86.00 %  |
| WHETHER TEACHER SOLVE OR DISCUSES UNIVERSITY QUESTION PAPER IN CLASSROOM? | 3.92   | 98.00 %  |
| WHETHER THE TEACHER WAS WELL PREPARED FOR THE SUBJECT?                    | 3.69   | 92.25 %  |
| WHETHER THE TEACHER CONDUCTS LECTURES REGULARLY?                          | 3.75   | 93.75 %  |
| WHETHER THE TEACHER ENCOURAGES QUESTIONS FROM STUDENT AND PROVIDES        | 3.92   | 98,00 %  |

Total No Of Students : 13

#### All Question Average Rating : 3.11

77.79 %

# Staff Name : GUNJAL MANDAR VASANTRAO

#### ENGINEERING ECONOMICS For Section : B

Subject : PROJECT MANAGEMENT AND

Feedback : TE CIVIL

| Questions   | Rating | Rating % |
|---|--------|----------|
| CLASS ROOM CONTROL AND DISCIPLINE   | 3.56   | 89.00 %  |
| HOW DOSE THE TEACHER EXPLAIN THE SUBJECT?   | 3.63   | 90.75 %  |
| HOW IS CLARITY OF COMMUNICATION AND SPEED OF DELIVERY?                                  | 3.34   | 83.50 %  |
| NEATNESS AND CLARITY OF WRITING ON BLACK BOARD  | 3.05   | 76.25 %  |
| WHETHER TEACHER SOLVE OR DISCUSES UNIVERSITY QUESTION PAPER IN CLASSROOM?               | 3.47   | 86.75 %  |
| WHETHER THE TEACHER WAS WELL PREPARED FOR THE SUBJECT?                                  | 3.61   | 90.25 %  |
| WHETHER THE TEACHER CONDUCTS LECTURES REGULARLY?  | 3.59   | 89.75 %  |
| WHETHER THE TEACHER ENCOURAGES QUESTIONS FROM STUDENT AND PROVIDES SATISFACTORY ANSWER? | 3.59   | 89.75 %  |

Total No Of Students : 31

All Question Average Rating : 3.48

Patil

87.00 %

#### Staff Name : AYAN ASIMKUMAR SENGUPTA

Feedback : TE CIVIL

Subject : STRUCTURAL DESIGN II For Section : B

| Questions   | Rating | Rating % |
|---|--------|----------|
| CLASS ROOM CONTROL AND DISCIPLINE   | 3.47   | 86.75 %  |
| HOW DOSE THE TEACHER EXPLAIN THE SUBJECT?   | 3.56   | 89.00 %  |
| HOW IS CLARITY OF COMMUNICATION AND SPEED OF DELIVERY?                                  | 3.34   | 83.50 %  |
| NEATNESS AND CLARITY OF WRITING ON BLACK BOARD  | 3.15   | 78.75 %  |
| WHETHER TEACHER SOLVE OR DISCUSES UNIVERSITY QUESTION PAPER IN CLASSROOM?               | 3.44   | 86.00 %  |
| WHETHER THE TEACHER WAS WELL PREPARED FOR THE SUBJECT?                                  | 3.70   | 92.50 %  |
| WHETHER THE TEACHER CONDUCTS LECTURES REGULARLY?  | 3.68   | 92.00 %  |
| WHETHER THE TEACHER ENCOURAGES QUESTIONS FROM STUDENT AND PROVIDES SATISFACTORY ANSWER? | 3.69   | 92.25 %  |



### All Question Average Rating : 3.50 87.59 %

Staff Name : BHALERAO AARTI UMESH

Feedback : SE CIVIL

Subject : STRUCTURAL ANALYSIS-I

For Section : A

| Questions   | Rating | Rating % |
|---|--------|----------|
| CLASS ROOM CONTROL AND DISCIPLINE   | 3.60   | 90.00 %  |
| HOW DOSE THE TEACHER EXPLAIN THE SUBJECT?   | 3.84   | 96.00 %  |
| HOW IS CLARITY OF COMMUNICATION AND SPEED OF DELIVERY?                                  | 3.84   | 96.00 %  |
| NEATNESS AND CLARITY OF WRITING ON BLACK BOARD  | 3.84   | 96.00 %  |
| WHETHER TEACHER SOLVE OR DISCUSES UNIVERSITY QUESTION PAPER IN CLASSROOM?               | 3.57   | 89.25 %  |
| WHETHER THE TEACHER WAS WELL PREPARED FOR THE SUBJECT?                                  | 3.68   | 92.00 %  |
| WHETHER THE TEACHER CONDUCTS LECTURES REGULARLY?  | 3.64   | 91.00 %  |
| WHETHER THE TEACHER ENCOURAGES QUESTIONS FROM STUDENT AND PROVIDES SATISFACTORY ANSWER? | 3.68   | 92.00 %  |

#### Total No Of Students : 19

All Question Average Rating : 3.71

92.78 %

Staff Name : SHIRKE ANIRUDH HARISHCHANDRA

Feedback : TE CIVIL

Subject : FOUNDATION ENGINEERING

For Section : A

| Questions   | Rating                               | Rating %  |
|---|--------------------------------------|---|
| CLASS ROOM CONTROL AND DISCIPLINE   | 3.69                                 | 92.25 %   |
| HOW DOSE THE TEACHER EXPLAIN THE SUBJECT?   | 3.92                                 | 98.00 %   |
| HOW IS CLARITY OF COMMUNICATION AND SPEED OF DELIVERY?  | 3.92                                 | 98.00 %   |
| NEATNESS AND CLARITY OF WRITING ON BLACK BOARD  | 3.44                                 | 86.00 %   |
| WHETHER TEACHER SOLVE OR DISCUSES UNIVERSITY QUESTION PAPER IN CLASSROOM?   | 3.92                                 | 98.00 %   |
| WHETHER THE TEACHER WAS WELL PREPARED FOR THE SUBJECT?  | 4.00                                 | 100.00 %  |
| WHETHER THE TEACHER CONDUCTS LECTURES REGULARLY?  | 3.88                                 | 97.00 %   |
| WHETHER THE TEACHER ENCOURAGES QUESTIONS FROM STUDENT AND PROVIDES SATISFACTORY ANSWER?   | 3.77                                 | 94.25 %   |
| Feedback : BE CIVIL For Section : B   |                                      |   |
|   | Rating                               | Rating %  |
| Feedback : BE CIVIL For Section : B   | Rating<br>4.00                       | <b>Rating %</b><br>100.00 %                             |
| Feedback : BE CIVIL For Section : B Questions   |                                      | 1   |
| Feedback : BE CIVIL     For Section : B       Questions       CLASS ROOM CONTROL AND DISCIPLINE   | 4.00                                 | 100.00 %  |
| Feedback : BE CIVIL     For Section : B       Questions       CLASS ROOM CONTROL AND DISCIPLINE       HOW DOSE THE TEACHER EXPLAIN THE SUBJECT?   | 4.00                                 | 100.00 %<br>100.00 %                                    |
| Feedback : BE CIVIL       For Section : B         Questions       Class Room CONTROL AND DISCIPLINE         HOW DOSE THE TEACHER EXPLAIN THE SUBJECT?       HOW IS CLARITY OF COMMUNICATION AND SPEED OF DELIVERY?  | 4.00<br>4.00<br>4.00                 | 100.00 %<br>100.00 %<br>100.00 %<br>95.75 %             |
| Feedback : BE CIVIL       For Section : B         Questions         CLASS ROOM CONTROL AND DISCIPLINE         HOW DOSE THE TEACHER EXPLAIN THE SUBJECT?         HOW IS CLARITY OF COMMUNICATION AND SPEED OF DELIVERY?         NEATNESS AND CLARITY OF WRITING ON BLACK BOARD   | 4.00<br>4.00<br>4.00<br>3.83         | 100.00 %<br>100.00 %<br>100.00 %                        |
| Feedback : BE CIVIL       For Section : B         Questions       Class Room Control and Discipline         HOW DOSE THE TEACHER EXPLAIN THE SUBJECT?       Image: Clarity of Communication and Speed of Delivery?         NEATNESS AND CLARITY OF WRITING ON BLACK BOARD       Image: ClassRoom?         WHETHER TEACHER SOLVE OR DISCUSES UNIVERSITY QUESTION PAPER IN CLASSROOM?       Image: ClassRoom? | 4.00<br>4.00<br>4.00<br>3.83<br>4.00 | 100.00 %<br>100.00 %<br>100.00 %<br>95.75 %<br>100.00 % |

Total No Of Students : 13

All Question Average Rating :

96.92 %

Staff Name : PATHARE DIPAK SANJAY


Feedback : SE CIVIL

Subject : FLUID MECHANICS I

For Section : A

| Rating | Rating %     |
|--------|--------------|
| 3.75   | 93.75 %      |
| 4.00   | 100.00 %     |
| 4.00   | 100.00 %     |
|        | 3.75<br>4.00 |





3.88

| NEATNESS AND CLARITY OF WRITING ON BLACK BOARD   | 3.74 | 93.50 %  |
|--|------|----------|
| WHETHER TEACHER SOLVE OR DISCUSES UNIVERSITY QUESTION PAPER IN CLASSROOM?                  | 3.76 | 94.00 %  |
| WHETHER THE TEACHER WAS WELL PREPARED FOR THE SUBJECT?                                     | 4.00 | 100.00 % |
| WHETHER THE TEACHER CONDUCTS LECTURES REGULARLY?   | 3.64 | 91.00 %  |
| WHETHER THE TEACHER ENCOURAGES QUESTIONS FROM STUDENT AND PROVIDES<br>SATISFACTORY ANSWER? | 3.95 | 98.75 %  |

All Question Average Rating : 3.86

96.38 %

Staff Name : ASAVA SURAJ LAXMINARAYAN

#### Feedback : TE CIVIL

Subject : PROJECT MANAGEMENT AND ENGINEERING ECONOMICS For Section : A

| Questions   | Rating                               | Rating %  |
|---|--------------------------------------|---|
| CLASS ROOM CONTROL AND DISCIPLINE   | 3.77                                 | 94.25 %   |
| HOW DOSE THE TEACHER EXPLAIN THE SUBJECT?   | 3.92                                 | 98.00 %   |
| HOW IS CLARITY OF COMMUNICATION AND SPEED OF DELIVERY?  | 3.85                                 | 96.25 %   |
| NEATNESS AND CLARITY OF WRITING ON BLACK BOARD  | 3.50                                 | 87.50 %   |
| WHETHER TEACHER SOLVE OR DISCUSES UNIVERSITY QUESTION PAPER IN CLASSROOM?   | 4.00                                 | 100.00 %  |
| WHETHER THE TEACHER WAS WELL PREPARED FOR THE SUBJECT?  | 3.92                                 | 98.00 %   |
| WHETHER THE TEACHER CONDUCTS LECTURES REGULARLY?  | 3.88                                 | 97.00 %   |
| WHETHER THE TEACHER ENCOURAGES QUESTIONS FROM STUDENT AND PROVIDES<br>SATISFACTORY ANSWER?  | 3.85                                 | 96.25 %   |
| Feedback : TE CIVIL For Section : B   |                                      |   |
|   | Rating                               | Rating %  |
| Feedback : TE CIVIL For Section : B Questions   | Rating<br>3.41                       | Rating %  |
| Feedback : TE CIVIL     For Section : B       Questions   |                                      | - Color   |
| Feedback : TE CIVIL For Section : B   | 3.41                                 | 85.25 %   |
| Feedback : TE CIVIL     For Section : B       Questions       CLASS ROOM CONTROL AND DISCIPLINE       HOW DOSE THE TEACHER EXPLAIN THE SUBJECT?   | 3.41<br>3.34                         | 85.25 %<br>83.50 %                                  |
| Feedback : TE CIVIL     For Section : B       Questions       CLASS ROOM CONTROL AND DISCIPLINE       HOW DOSE THE TEACHER EXPLAIN THE SUBJECT?   | 3.41<br>3.34<br>3.34                 | 85.25 %<br>83.50 %<br>83.50 %                       |
| Feedback : TE CIVIL       For Section : B         Questions         Questions         CLASS ROOM CONTROL AND DISCIPLINE         HOW DOSE THE TEACHER EXPLAIN THE SUBJECT?         HOW IS CLARITY OF COMMUNICATION AND SPEED OF DELIVERY?         NEATNESS AND CLARITY OF WRITING ON BLACK BOARD   | 3.41<br>3.34<br>3.34<br>3.05         | 85.25 %<br>83.50 %<br>83.50 %<br>76.25 %            |
| Feedback : TE CIVIL       For Section : B         Questions       Questions         CLASS ROOM CONTROL AND DISCIPLINE       Image: Class Room Control and Discipline         HOW DOSE THE TEACHER EXPLAIN THE SUBJECT?       Image: Clarity of Communication and Speed of Delivery?         NEATNESS AND CLARITY OF WRITING ON BLACK BOARD       Image: Class Room Room Room Room Room Room Room Ro | 3.41<br>3.34<br>3.34<br>3.05<br>3.28 | 85.25 %<br>83.50 %<br>83.50 %<br>76.25 %<br>82.00 % |

Total No Of Students : 31 All Question Average Rating : 3.59

89.69 %

Staff Name : CHAVAN PRASHANT ANIL

Subject : ADVANCE SURVEYING

Feedback : TE CIVIL

For Section : B

| Questions   | Rating | Rating % |
|---|--------|----------|
| CLASS ROOM CONTROL AND DISCIPLINE   | 3.50   | 87.50 %  |
| HOW DOSE THE TEACHER EXPLAIN THE SUBJECT?   | 3.69   | 92.25 %  |
| HOW IS CLARITY OF COMMUNICATION AND SPEED OF DELIVERY?                                  | 3.46   | 86.50 %  |
| NEATNESS AND CLARITY OF WRITING ON BLACK BOARD  | 3.25   | 81.25 %  |
| WHETHER TEACHER SOLVE OR DISCUSES UNIVERSITY QUESTION PAPER IN CLASSROOM?               | 3.47   | 86.75 %  |
| WHETHER THE TEACHER WAS WELL PREPARED FOR THE SUBJECT?                                  | 3.70   | 92.50 %  |
| WHETHER THE TEACHER CONDUCTS LECTURES REGULARLY?  | 3.74   | 93.50 %  |
| WHETHER THE TEACHER ENCOURAGES QUESTIONS FROM STUDENT AND PROVIDES SATISFACTORY ANSWER? | 3.75   | 93.75 %  |

31 **Total No Of Students :** 

#### All Question Average Rating : 3.57

Staff Name : KANAWADE BHIMAJI DASHRATH

Subject : QUANTITY SURVEYING, COTRACTS AND TENDERS



ACAD-R-14 Rev-00 Date-15/06/2017

89.25 %

#### Feedback : BE CIVIL

| Questions   | Rating                               | Rating %  |
|---|--------------------------------------|---|
| CLASS ROOM CONTROL AND DISCIPLINE   | 3.42                                 | 85.50 %   |
| HOW DOSE THE TEACHER EXPLAIN THE SUBJECT?   | 3.47                                 | 86.75 %   |
| HOW IS CLARITY OF COMMUNICATION AND SPEED OF DELIVERY?  | 3.63                                 | 90.75 %   |
| NEATNESS AND CLARITY OF WRITING ON BLACK BOARD  | 3.65                                 | 91.25 %   |
| WHETHER TEACHER SOLVE OR DISCUSES UNIVERSITY QUESTION PAPER IN CLASSROOM?   | 3.56                                 | 89.00 %   |
| WHETHER THE TEACHER WAS WELL PREPARED FOR THE SUBJECT?  | 3.71                                 | 92.75 %   |
| WHETHER THE TEACHER CONDUCTS LECTURES REGULARLY?  | 3.61                                 | 90.25 %   |
| WHETHER THE TEACHER ENCOURAGES QUESTIONS FROM STUDENT AND PROVIDES  | 3.39                                 | 84.75 %   |
| SATISFACTORY ANSWER? Feedback : BE CIVIL For Section : B  |                                      |   |
|   | Rating                               | Rating %  |
| Feedback : BE CIVIL For Section : B Questions   | Rating<br>3.83                       | <b>Rating %</b><br>95.75 %                          |
| Feedback : BE CIVIL For Section : B   |                                      | 95.75 %   |
| Feedback : BE CIVIL     For Section : B       Questions       CLASS ROOM CONTROL AND DISCIPLINE       HOW DOSE THE TEACHER EXPLAIN THE SUBJECT?   | 3.83                                 | 1   |
| Feedback : BE CIVIL     For Section : B       Questions       CLASS ROOM CONTROL AND DISCIPLINE   | 3.83<br>3.17                         | 95.75 %<br>79.25 %                                  |
| Feedback : BE CIVIL       For Section : B         Questions       End of the section is a section of the sectio | 3.83<br>3.17<br>3.83                 | 95.75 %<br>79.25 %<br>95.75 %<br>91.75 %            |
| Feedback : BE CIVIL       For Section : B         Questions       CLASS ROOM CONTROL AND DISCIPLINE         HOW DOSE THE TEACHER EXPLAIN THE SUBJECT?       Image: Clarity of communication and speed of delivery?         NEATNESS AND CLARITY OF WRITING ON BLACK BOARD       Image: Clarity of writing writing writing of writing of writing of writing of  | 3.83<br>3.17<br>3.83<br>3.67         | 95.75 %<br>79.25 %<br>95.75 %                       |
| Feedback : BE CIVIL       For Section : B         Questions       Class Room Control and Discipline         HOW DOSE THE TEACHER EXPLAIN THE SUBJECT?       Image: Clarity of Communication and Speed of Delivery?         NEATNESS AND CLARITY OF WRITING ON BLACK BOARD       Image: Class Room Reaction Paper in ClassRoom?  | 3.83<br>3.17<br>3.83<br>3.67<br>3.83 | 95.75 %<br>79.25 %<br>95.75 %<br>91.75 %<br>95.75 % |

Total No Of Students : 17

All Question Average Rating : 3.66

91.56 %

Staff Name : BHOSALE NILAM RAMESH

Subject : ARCHITECTURAL PLANNING AND DESIGN OF BUILDINGS For Section : A

Feedback : SE CIVIL

| Questions   | Rating | Rating % |
|---|--------|----------|
| CLASS ROOM CONTROL AND DISCIPLINE   | 3.20   | 80.00 %  |
| HOW DOSE THE TEACHER EXPLAIN THE SUBJECT?   | 3.53   | 88.25 %  |
| HOW IS CLARITY OF COMMUNICATION AND SPEED OF DELIVERY?                                  | 3.84   | 96.00 %  |
| NEATNESS AND CLARITY OF WRITING ON BLACK BOARD  | 3.63   | 90.75 %  |
| WHETHER TEACHER SOLVE OR DISCUSES UNIVERSITY QUESTION PAPER IN CLASSROOM?               | 3.43   | 85.75 %  |
| WHETHER THE TEACHER WAS WELL PREPARED FOR THE SUBJECT?                                  | 3.74   | 93.50 %  |
| WHETHER THE TEACHER CONDUCTS LECTURES REGULARLY?  | 3.55   | 88.75 %  |
| WHETHER THE TEACHER ENCOURAGES QUESTIONS FROM STUDENT AND PROVIDES SATISFACTORY ANSWER? | 3.63   | 90.75 %  |

Total No Of Students : 19

# All Question Average Rating : 3.57

89.22 %

### Staff Name : NARWADE PRASHANT ANNASAHEB

Feedback : TE MECH

Subject : DESIGN OF MACHINE ELEMENTS -II For Section : A

Questions Rating Rating % CLASS ROOM CONTROL AND DISCIPLINE 4.00 100.00 % 3.00 75.00 % HOW DOSE THE TEACHER EXPLAIN THE SUBJECT? 100.00 % 4.00 HOW IS CLARITY OF COMMUNICATION AND SPEED OF DELIVERY? 3.00 75.00 % NEATNESS AND CLARITY OF WRITING ON BLACK BOARD 1.00 25.00 % WHETHER TEACHER SOLVE OR DISCUSES UNIVERSITY QUESTION PAPER IN CLASSROOM?

| WHETHER THE TEACHER WAS WELL PREPARED FOR THE SUBJECT?                                  | 4.00 | 100.00 % |
|---|------|----------|
| WHETHER THE TEACHER CONDUCTS LECTURES REGULARLY?  | 1.00 | 25.00 %  |
| WHETHER THE TEACHER ENCOURAGES QUESTIONS FROM STUDENT AND PROVIDES SATISFACTORY ANSWER? | 1.00 | 25.00 %  |

#### All Question Average Rating : 2.63

65.63 %

Staff Name : SHAH CHANDANA RAMESHCHANDRA

#### Feedback : TE MECH

1

# Subject : MECHATRONICS

For Section : A

| Questions   | Rating | Rating % |
|---|--------|----------|
| CLASS ROOM CONTROL AND DISCIPLINE   | 4.00   | 100.00 % |
| HOW DOSE THE TEACHER EXPLAIN THE SUBJECT?   | 3.00   | 75.00 %  |
| HOW IS CLARITY OF COMMUNICATION AND SPEED OF DELIVERY?                                  | 4.00   | 100.00 % |
| NEATNESS AND CLARITY OF WRITING ON BLACK BOARD  | 4.00   | 100.00 % |
| WHETHER TEACHER SOLVE OR DISCUSES UNIVERSITY QUESTION PAPER IN CLASSROOM?               | 1.00   | 25.00 %  |
| WHETHER THE TEACHER WAS WELL PREPARED FOR THE SUBJECT?                                  | 4.00   | 100.00 % |
| WHETHER THE TEACHER CONDUCTS LECTURES REGULARLY?  | 2.00   | 50.00 %  |
| WHETHER THE TEACHER ENCOURAGES QUESTIONS FROM STUDENT AND PROVIDES SATISFACTORY ANSWER? | 1.00   | 25.00 %  |

Total No Of Students : 1

# Subject : ENERGY ENGINEERING

All Question Average Rating : 2.88

For Section : A

Staff Name : KACHARE ASHOK RAJARAM

#### Feedback : BE MECH

Rating Rating % Ouestions 4.00 100.00 % CLASS ROOM CONTROL AND DISCIPLINE 4.00 100.00 % HOW DOSE THE TEACHER EXPLAIN THE SUBJECT? 4.00 100.00 % HOW IS CLARITY OF COMMUNICATION AND SPEED OF DELIVERY? 4.00 100.00 % NEATNESS AND CLARITY OF WRITING ON BLACK BOARD 3.00 75.00 % WHETHER TEACHER SOLVE OR DISCUSES UNIVERSITY QUESTION PAPER IN CLASSROOM? 75.00 % 3.00 WHETHER THE TEACHER WAS WELL PREPARED FOR THE SUBJECT? 4.00 100.00 % WHETHER THE TEACHER CONDUCTS LECTURES REGULARLY? 4.00 100.00 % WHETHER THE TEACHER ENCOURAGES QUESTIONS FROM STUDENT AND PROVIDES SATISFACTORY ANSWER? For Section : C Feedback : BE MECH Rating Rating % Questions 4.00 100.00 % CLASS ROOM CONTROL AND DISCIPLINE 4.00 100.00 % HOW DOSE THE TEACHER EXPLAIN THE SUBJECT? 4,00 100.00 % HOW IS CLARITY OF COMMUNICATION AND SPEED OF DELIVERY? NEATNESS AND CLARITY OF WRITING ON BLACK BOARD 4.00 100.00 % WHETHER TEACHER SOLVE OR DISCUSES UNIVERSITY QUESTION PAPER IN CLASSROOM? 4.00 100.00 % 4.00 100.00 % WHETHER THE TEACHER WAS WELL PREPARED FOR THE SUBJECT? 100.00 % 4.00 WHETHER THE TEACHER CONDUCTS LECTURES REGULARLY?

Total No Of Students : 1

SATISFACTORY ANSWER?

All Question Average Rating :

96.88 %

100.00 %

#### Staff Name : TAGAD BHARAT TRIMBAK

WHETHER THE TEACHER ENCOURAGES QUESTIONS FROM STUDENT AND PROVIDES

#### Subject : APPLIED THERMODYNAMICS



4.00

3.88

71.88 %

#### Feedback : SE MECH

| Questions  | Rating                               | Rating %                                    |
|--|--------------------------------------|---|
| CLASS ROOM CONTROL AND DISCIPLINE  | 3.40                                 | 85.00 %                                     |
| HOW DOSE THE TEACHER EXPLAIN THE SUBJECT?  | 2.50                                 | 62.50 %                                     |
| HOW IS CLARITY OF COMMUNICATION AND SPEED OF DELIVERY?   | 3.60                                 | 90.00 %                                     |
| NEATNESS AND CLARITY OF WRITING ON BLACK BOARD   | 3.40                                 | 85.00 %                                     |
| WHETHER TEACHER SOLVE OR DISCUSES UNIVERSITY QUESTION PAPER IN CLASSROOM?  | 2.50                                 | 62.50 %                                     |
| WHETHER THE TEACHER WAS WELL PREPARED FOR THE SUBJECT?   | 3.60                                 | 90.00 %                                     |
| WHETHER THE TEACHER CONDUCTS LECTURES REGULARLY?   | 2.40                                 | 60.00 %                                     |
| WHETHER THE TEACHER ENCOURAGES QUESTIONS FROM STUDENT AND PROVIDES   | 3.00                                 | 75.00 %                                     |
| SATISFACTORY ANSWER?<br>Feedback : BE MECH For Section : B   | n Broger<br>Decusion                 | iles fillion<br>Folgelies                   |
|  | Rating                               | Rating %                                    |
| Feedback : BE MECH For Section : B Questions   | Rating<br>4.00                       |   |
| Feedback : BE MECH     For Section : B       Questions       CLASS ROOM CONTROL AND DISCIPLINE   |                                      | <b>Rating %</b> 100.00 % 75.00 %            |
| Feedback : BE MECH For Section : B   | 4.00                                 | 100.00 %                                    |
| Feedback : BE MECH     For Section : B       Questions       CLASS ROOM CONTROL AND DISCIPLINE       HOW DOSE THE TEACHER EXPLAIN THE SUBJECT?   | 4.00<br>3.00                         | 100.00 %<br>75.00 %                         |
| Feedback : BE MECH       For Section : B         Questions         Questions         CLASS ROOM CONTROL AND DISCIPLINE         HOW DOSE THE TEACHER EXPLAIN THE SUBJECT?       HOW IS CLARITY OF COMMUNICATION AND SPEED OF DELIVERY?  | 4.00<br>3.00<br>4.00                 | 100.00 %<br>75.00 %<br>100.00 %             |
| Feedback : BE MECH       For Section : B         Questions         Questions         CLASS ROOM CONTROL AND DISCIPLINE         HOW DOSE THE TEACHER EXPLAIN THE SUBJECT?         HOW IS CLARITY OF COMMUNICATION AND SPEED OF DELIVERY?         NEATNESS AND CLARITY OF WRITING ON BLACK BOARD   | 4.00<br>3.00<br>4.00<br>4.00         | 100.00 %<br>75.00 %<br>100.00 %<br>100.00 % |
| Feedback : BE MECH       For Section : B         Questions         Questions         CLASS ROOM CONTROL AND DISCIPLINE         HOW DOSE THE TEACHER EXPLAIN THE SUBJECT?         HOW IS CLARITY OF COMMUNICATION AND SPEED OF DELIVERY?         NEATNESS AND CLARITY OF WRITING ON BLACK BOARD         WHETHER TEACHER SOLVE OR DISCUSES UNIVERSITY QUESTION PAPER IN CLASSROOM? | 4.00<br>3.00<br>4.00<br>4.00<br>4.00 | 100.00 %<br>75.00 %<br>100.00 %<br>100.00 % |

#### Total No Of Students : 3

All Question Average Rating : 3.46

86.56 %

Staff Name : KACHARE AMIT DNYANDEO

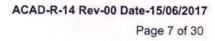
Subject : DESIGN OF MACHINE ELEMENTS -II For Section : C

Feedback : TE MECH

| Questions  | Rating                                       | Rating %   |
|--|--|--|
| CLASS ROOM CONTROL AND DISCIPLINE  | 2.00   | 50.00 %  |
| HOW DOSE THE TEACHER EXPLAIN THE SUBJECT?  | 2.00   | 50.00 %  |
| HOW IS CLARITY OF COMMUNICATION AND SPEED OF DELIVERY?   | 1.00   | 25.00 %  |
| NEATNESS AND CLARITY OF WRITING ON BLACK BOARD   | 2.50   | 62.50 %  |
| WHETHER TEACHER SOLVE OR DISCUSES UNIVERSITY QUESTION PAPER IN CLASSROOM?  | 2.00   | 50.00 %  |
| WHETHER THE TEACHER WAS WELL PREPARED FOR THE SUBJECT?   | 2.00   | 50.00 %  |
| WHETHER THE TEACHER CONDUCTS LECTURES REGULARLY?   | 1.67   | 41.75 %  |
| WHETHER THE TEACHER ENCOURAGES QUESTIONS FROM STUDENT AND PROVIDES SATISFACTORY ANSWER?  | 2.00   | 50.00 %  |
| Feedback : BE MECH For Section : C   |  |  |
|  | Rating                                       | Rating %   |
| Feedback : BE MECH For Section : C   | Rating<br>4.00                               | Rating %   |
| Feedback : BE MECH For Section : C Questions   |  |  |
| Feedback : BE MECH     For Section : C       Questions       CLASS ROOM CONTROL AND DISCIPLINE   | 4.00   | 100.00 %   |
| Feedback : BE MECH     For Section : C       Questions       CLASS ROOM CONTROL AND DISCIPLINE       HOW DOSE THE TEACHER EXPLAIN THE SUBJECT?   | 4.00<br>4.00                                 | 100.00 %<br>100.00 %                                     |
| Feedback : BE MECH       For Section : C         Questions       Class Room CONTROL AND DISCIPLINE         HOW DOSE THE TEACHER EXPLAIN THE SUBJECT?       Inclass Clarity of Communication and Speed of Delivery?         NEATNESS AND CLARITY OF WRITING ON BLACK BOARD       Inclass Clarity of Writing ON BLACK BOARD  | 4.00<br>4.00<br>4.00                         | 100.00 %<br>100.00 %<br>100.00 %<br>100.00 %             |
| Feedback : BE MECH       For Section : C         Questions       Class Room Control and Discipline         HOW DOSE THE TEACHER EXPLAIN THE SUBJECT?       Image: Clarity of Communication and Speed of Delivery?         NEATNESS AND CLARITY OF WRITING ON BLACK BOARD       Image: Classroom?         WHETHER TEACHER SOLVE OR DISCUSES UNIVERSITY QUESTION PAPER IN CLASSROOM?       Image: Classroom? | 4.00<br>4.00<br>4.00<br>4.00<br>4.00         | 100.00 %<br>100.00 %<br>100.00 %                         |
| Feedback : BE MECH       For Section : C         Questions       Class Room Control and Discipline         HOW DOSE THE TEACHER EXPLAIN THE SUBJECT?       Explanation and SPEED OF DELIVERY?  | 4.00<br>4.00<br>4.00<br>4.00<br>4.00<br>4.00 | 100.00 %<br>100.00 %<br>100.00 %<br>100.00 %<br>100.00 % |



ikhe Patil



All Question Average Rating : 2.95

73.70 %

Staff Name : WAGHMARE RAJESH SATISH Feedback : BE MECH Subject : ENERGY ENGINEERING

For Section : A

| Questions   | Rating | Rating % |
|---|--------|----------|
| CLASS ROOM CONTROL AND DISCIPLINE   | 4.00   | 100.00 % |
| HOW DOSE THE TEACHER EXPLAIN THE SUBJECT?   | 4.00   | 100.00 % |
| HOW IS CLARITY OF COMMUNICATION AND SPEED OF DELIVERY?                                  | 4.00   | 100.00 % |
| NEATNESS AND CLARITY OF WRITING ON BLACK BOARD  | 4.00   | 100.00 % |
| WHETHER TEACHER SOLVE OR DISCUSES UNIVERSITY QUESTION PAPER IN CLASSROOM?               | 3.00   | 75.00 %  |
| WHETHER THE TEACHER WAS WELL PREPARED FOR THE SUBJECT?                                  | 4.00   | 100.00 % |
| WHETHER THE TEACHER CONDUCTS LECTURES REGULARLY?  | 4.00   | 100.00 % |
| WHETHER THE TEACHER ENCOURAGES QUESTIONS FROM STUDENT AND PROVIDES SATISFACTORY ANSWER? | 4.00   | 100.00 % |

#### Total No Of Students :

All Question Average Rating : 3.88

96.88 %

100.00 %

Staff Name : MARKAD KANIF MACHINDRA

1

Subject : MECHANICAL SYSTEM DESIGN For Section : A

Feedback : BE MECH

| Questions   | Rating | Rating % |
|---|--------|----------|
| CLASS ROOM CONTROL AND DISCIPLINE   | 4.00   | 100.00 % |
| HOW DOSE THE TEACHER EXPLAIN THE SUBJECT?   | 4.00   | 100.00 % |
| HOW IS CLARITY OF COMMUNICATION AND SPEED OF DELIVERY?                                  | 4.00   | 100.00 % |
| NEATNESS AND CLARITY OF WRITING ON BLACK BOARD  | 4.00   | 100.00 % |
| WHETHER TEACHER SOLVE OR DISCUSES UNIVERSITY QUESTION PAPER IN CLASSROOM?               | 4.00   | 100.00 % |
| WHETHER THE TEACHER WAS WELL PREPARED FOR THE SUBJECT?                                  | 4.00   | 100.00 % |
| WHETHER THE TEACHER CONDUCTS LECTURES REGULARLY?  | 4.00   | 100.00 % |
| WHETHER THE TEACHER ENCOURAGES QUESTIONS FROM STUDENT AND PROVIDES SATISFACTORY ANSWER? | 4.00   | 100.00 % |

Total No Of Students : 1

All Question Average Rating : 4.00

#### Staff Name : PATEKAR VIVEK POPAT

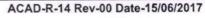
Feedback : SE MECH

Subject : FLUID MECHANICS

For Section : A

| Questions   | Rating | Rating % |
|---|--------|----------|
| CLASS ROOM CONTROL AND DISCIPLINE   | 3.00   | 75.00 %  |
| HOW DOSE THE TEACHER EXPLAIN THE SUBJECT?   | 1.50   | 37.50 %  |
| HOW IS CLARITY OF COMMUNICATION AND SPEED OF DELIVERY?                                  | 1.80   | 45.00 %  |
| NEATNESS AND CLARITY OF WRITING ON BLACK BOARD  | 1.80   | 45.00 %  |
| WHETHER TEACHER SOLVE OR DISCUSES UNIVERSITY QUESTION PAPER IN CLASSROOM?               | 2.17   | 54.25 %  |
| WHETHER THE TEACHER WAS WELL PREPARED FOR THE SUBJECT?                                  | 2.40   | 60.00 %  |
| WHETHER THE TEACHER CONDUCTS LECTURES REGULARLY?  | 2.60   | 65.00 %  |
| WHETHER THE TEACHER ENCOURAGES QUESTIONS FROM STUDENT AND PROVIDES SATISFACTORY ANSWER? | 2.25   | 56.25 %  |
| Feedback : TE MECH For Section : A  |        |          |
| Questions   | Rating | Rating % |
| CLASS ROOM CONTROL AND DISCIPLINE   | 4.00   | 100.00 % |
| HOW DOSE THE TEACHER EXPLAIN THE SUBJECT?   | 3.00   | 75.00 %  |
| HOW IS CLARITY OF COMMUNICATION AND SPEED OF DELIVERY?                                  | 4.00   | 100.00 % |





| NEATNESS AND CLARITY OF WRITING ON BLACK BOARD   | 4.00 | 100.00 % |
|--|------|----------|
| WHETHER TEACHER SOLVE OR DISCUSES UNIVERSITY QUESTION PAPER IN CLASSROOM?                  | 1.00 | 25.00 %  |
| WHETHER THE TEACHER WAS WELL PREPARED FOR THE SUBJECT?                                     | 4.00 | 100.00 % |
| WHETHER THE TEACHER CONDUCTS LECTURES REGULARLY?   | 4.00 | 100.00 % |
| WHETHER THE TEACHER ENCOURAGES QUESTIONS FROM STUDENT AND PROVIDES<br>SATISFACTORY ANSWER? | 1.00 | 25.00 %  |

#### All Question Average Rating : 2.66

66.44 %

Staff Name : NANNAWARE DATTATRAY KARBHARI

#### Feedback : TE MECH

#### Subject : DESIGN OF MACHINE ELEMENTS -II For Section : A

| Questions   | Rating | Rating % |
|---|--------|----------|
| CLASS ROOM CONTROL AND DISCIPLINE   | 4.00   | 100.00 % |
| HOW DOSE THE TEACHER EXPLAIN THE SUBJECT?   | 3.00   | 75.00 %  |
| HOW IS CLARITY OF COMMUNICATION AND SPEED OF DELIVERY?                                  | 4.00   | 100.00 % |
| NEATNESS AND CLARITY OF WRITING ON BLACK BOARD  | 3.00   | 75.00 %  |
| WHETHER TEACHER SOLVE OR DISCUSES UNIVERSITY QUESTION PAPER IN CLASSROOM?               | 1.00   | 25.00 %  |
| WHETHER THE TEACHER WAS WELL PREPARED FOR THE SUBJECT?                                  | 4.00   | 100.00 % |
| WHETHER THE TEACHER CONDUCTS LECTURES REGULARLY?  | 4.00   | 100.00 % |
| WHETHER THE TEACHER ENCOURAGES QUESTIONS FROM STUDENT AND PROVIDES SATISFACTORY ANSWER? | 3.00   | 75.00 %  |

Total No Of Students : 1

#### All Question Average Rating : 3.25

81.25 %

#### Staff Name : CHOPADE MRINALINI SANDEEP

#### Subject : MANUFACTURING PROCESS-II For Section : C

Feedback : TE MECH

| Questions   | Rating | Rating % |
|---|--------|----------|
| CLASS ROOM CONTROL AND DISCIPLINE   | 1.67   | 41.75 %  |
| HOW DOSE THE TEACHER EXPLAIN THE SUBJECT?   | 2.00   | 50.00 %  |
| HOW IS CLARITY OF COMMUNICATION AND SPEED OF DELIVERY?                                  | 1.00   | 25.00 %  |
| NEATNESS AND CLARITY OF WRITING ON BLACK BOARD  | 1.50   | 37.50 %  |
| WHETHER TEACHER SOLVE OR DISCUSES UNIVERSITY QUESTION PAPER IN CLASSROOM?               | 1.00   | 25.00 %  |
| WHETHER THE TEACHER WAS WELL PREPARED FOR THE SUBJECT?                                  | 1.50   | 37.50 %  |
| WHETHER THE TEACHER CONDUCTS LECTURES REGULARLY?  | 1.00   | 25.00 %  |
| WHETHER THE TEACHER ENCOURAGES QUESTIONS FROM STUDENT AND PROVIDES SATISFACTORY ANSWER? | 1.00   | 25.00 %  |

### Total No Of Students : 2

All Question Average Rating : 1.33

33.34 %

### Staff Name : BIDWE MANDAR MARUTI Feedback : SE MECH

Subject : FLUID MECHANICS For Section : A

| Questions  | Rating | Rating % |
|--|--------|----------|
| CLASS ROOM CONTROL AND DISCIPLINE  | 2.60   | 65.00 %  |
| HOW DOSE THE TEACHER EXPLAIN THE SUBJECT?  | 2.25   | 56.25 %  |
| HOW IS CLARITY OF COMMUNICATION AND SPEED OF DELIVERY?                                     | 3.20   | 80.00 %  |
| NEATNESS AND CLARITY OF WRITING ON BLACK BOARD   | 3.20   | 80.00 %  |
| WHETHER TEACHER SOLVE OR DISCUSES UNIVERSITY QUESTION PAPER IN CLASSROOM?                  | 2.67   | 66.75 %  |
| WHETHER THE TEACHER WAS WELL PREPARED FOR THE SUBJECT?                                     | 3.40   | 85.00 %  |
| WHETHER THE TEACHER CONDUCTS LECTURES REGULARLY?   | 2.80   | 70.00 %  |
| WHETHER THE TEACHER ENCOURAGES QUESTIONS FROM STUDENT AND PROVIDES<br>SATISFACTORY ANSWER? | 3.25   | 81.25 %  |

Principal thalrao Vikhe Petil ge of Engineering Mmednagar

All Question Average Rating : 2.92 73.03 %

# Staff Name : TAMBE SUPRIYA RAVINDRA

Feedback : SE MECH

Subject : THEORY OF MACHINES-I

For Section : A

| Questions   | Rating | Rating % |
|---|--------|----------|
| CLASS ROOM CONTROL AND DISCIPLINE   | 2.60   | 65.00 %  |
| HOW DOSE THE TEACHER EXPLAIN THE SUBJECT?   | 2.00   | 50.00 %  |
| HOW IS CLARITY OF COMMUNICATION AND SPEED OF DELIVERY?                                  | 3.00   | 75.00 %  |
| NEATNESS AND CLARITY OF WRITING ON BLACK BOARD  | 3.00   | 75.00 %  |
| WHETHER TEACHER SOLVE OR DISCUSES UNIVERSITY QUESTION PAPER IN CLASSROOM?               | 2.67   | 66.75 %  |
| WHETHER THE TEACHER WAS WELL PREPARED FOR THE SUBJECT?                                  | 3.20   | 80.00 %  |
| WHETHER THE TEACHER CONDUCTS LECTURES REGULARLY?  | 3.00   | 75.00 %  |
| WHETHER THE TEACHER ENCOURAGES QUESTIONS FROM STUDENT AND PROVIDES SATISFACTORY ANSWER? | 3.00   | 75.00 %  |

#### 3 Total No Of Students :

#### 2.81 All Question Average Rating :

70.22 %

Staff Name : KADAM KAVERI SOMNATH

Subject : APPLIED THERMODYNAMICS

Feedback : SE MECH

For Section : A

| Questions   | Rating | Rating % |
|---|--------|----------|
| CLASS ROOM CONTROL AND DISCIPLINE   | 2.00   | 50.00 %  |
| HOW DOSE THE TEACHER EXPLAIN THE SUBJECT?   | 1.38   | 34.50 %  |
| HOW IS CLARITY OF COMMUNICATION AND SPEED OF DELIVERY?                                  | 1.60   | 40.00 %  |
| NEATNESS AND CLARITY OF WRITING ON BLACK BOARD  | 1.80   | 45.00 %  |
| WHETHER TEACHER SOLVE OR DISCUSES UNIVERSITY QUESTION PAPER IN CLASSROOM?               | 2.17   | 54.25 %  |
| WHETHER THE TEACHER WAS WELL PREPARED FOR THE SUBJECT?                                  | 1.60   | 40.00 %  |
| WHETHER THE TEACHER CONDUCTS LECTURES REGULARLY?  | 1.60   | 40.00 %  |
| WHETHER THE TEACHER ENCOURAGES QUESTIONS FROM STUDENT AND PROVIDES SATISFACTORY ANSWER? | 1.50   | 37.50 %  |
| Total No Of Students: 3 All Question Average Rating                                     | : 1.71 | 42.66 %  |

**Total No Of Students :** 3

### Staff Name : VYAVAHARE SWAPNIL SHIVRAM

#### Subject : NUMERICAL METHODS AND OPTIMIZATION For Section : C

Feedback : TE MECH

| Questions   | Rating | Rating % |
|---|--------|----------|
| CLASS ROOM CONTROL AND DISCIPLINE   | 2.00   | 50.00 %  |
| HOW DOSE THE TEACHER EXPLAIN THE SUBJECT?   | 2.00   | 50.00 %  |
| HOW IS CLARITY OF COMMUNICATION AND SPEED OF DELIVERY?                                  | 1.00   | 25.00 %  |
| NEATNESS AND CLARITY OF WRITING ON BLACK BOARD  | 2.50   | 62.50 %  |
| WHETHER TEACHER SOLVE OR DISCUSES UNIVERSITY QUESTION PAPER IN CLASSROOM?               | 4.00   | 100.00 % |
| WHETHER THE TEACHER WAS WELL PREPARED FOR THE SUBJECT?                                  | 1.50   | 37.50 %  |
| WHETHER THE TEACHER CONDUCTS LECTURES REGULARLY?  | 2.00   | 50.00 %  |
| WHETHER THE TEACHER ENCOURAGES QUESTIONS FROM STUDENT AND PROVIDES SATISFACTORY ANSWER? | 1.67   | 41.75 %  |

Total No Of Students : 2 All Question Average Rating :

52.09 %

#### Staff Name : PATHARE YOGESH SANJAY

#### Subject : MECHATRONICS





2.08

| Questions   | Rating | Rating % |
|---|--------|----------|
| CLASS ROOM CONTROL AND DISCIPLINE   | 1.33   | 33.25 %  |
| HOW DOSE THE TEACHER EXPLAIN THE SUBJECT?   | 1.67   | 41.75 %  |
| HOW IS CLARITY OF COMMUNICATION AND SPEED OF DELIVERY?                                  | 1.00   | 25.00 %  |
| NEATNESS AND CLARITY OF WRITING ON BLACK BOARD  | 2.00   | 50.00 %  |
| WHETHER TEACHER SOLVE OR DISCUSES UNIVERSITY QUESTION PAPER IN CLASSROOM?               | 2.00   | 50.00 %  |
| WHETHER THE TEACHER WAS WELL PREPARED FOR THE SUBJECT?                                  | 2.50   | 62.50 %  |
| WHETHER THE TEACHER CONDUCTS LECTURES REGULARLY?  | 1.67   | 41.75 %  |
| WHETHER THE TEACHER ENCOURAGES QUESTIONS FROM STUDENT AND PROVIDES SATISFACTORY ANSWER? | 2.67   | 66.75 %  |

#### All Question Average Rating : 1.86

46.38 %

#### Staff Name : KALE VAISHNAW GORAKHNATH

#### Subject : NFORMATION THEORY, CODING AND COMMUNICATION NETWORKS For Section : B

Feedback : TE E&TC

Questions Rating Rating % CLASS ROOM CONTROL AND DISCIPLINE 3.33 83.25 % HOW DOSE THE TEACHER EXPLAIN THE SUBJECT? 3.32 83.00 % HOW IS CLARITY OF COMMUNICATION AND SPEED OF DELIVERY? 3.38 84.50 % NEATNESS AND CLARITY OF WRITING ON BLACK BOARD 3.00 75.00 % WHETHER TEACHER SOLVE OR DISCUSES UNIVERSITY QUESTION PAPER IN CLASSROOM? 3.30 82.50 % WHETHER THE TEACHER WAS WELL PREPARED FOR THE SUBJECT? 3.33 83.25 % WHETHER THE TEACHER CONDUCTS LECTURES REGULARLY? 3.52 88.00 % WHETHER THE TEACHER ENCOURAGES QUESTIONS FROM STUDENT AND PROVIDES 3.40 85.00 % SATISFACTORY ANSWER?

Total No Of Students : 29

All Question Average Rating :

83.06 %

#### Staff Name : DESHPANDE NILKANTH MUKUND

Subject : NFORMATION THEORY, CODING AND COMMUNICATION NETWORKS For Section : A

3.32

Feedback : TE E&TC

| Questions   | Rating         | Rating %                |
|---|----------------|-------------------------|
| CLASS ROOM CONTROL AND DISCIPLINE   | 3.54           | 88.50 %                 |
| HOW DOSE THE TEACHER EXPLAIN THE SUBJECT?   | 3.00           | 75.00 %                 |
| HOW IS CLARITY OF COMMUNICATION AND SPEED OF DELIVERY?                                  | 3.09           | 77.25 %                 |
| NEATNESS AND CLARITY OF WRITING ON BLACK BOARD  | 2.71           | 67.75 %                 |
| WHETHER TEACHER SOLVE OR DISCUSES UNIVERSITY QUESTION PAPER IN CLASSROOM?               | 3.23           | 80.75 %                 |
| WHETHER THE TEACHER WAS WELL PREPARED FOR THE SUBJECT?                                  | 3.22           | 80.50 %                 |
| WHETHER THE TEACHER CONDUCTS LECTURES REGULARLY?  | 3.38           | 84.50 %                 |
| WHETHER THE TEACHER ENCOURAGES QUESTIONS FROM STUDENT AND PROVIDES SATISFACTORY ANSWER? | 3.21           | 80.25 %                 |
| Feedback : TE E&TC For Section : B  |                |                         |
|   |                |                         |
| Questions   | Rating         | Rating %                |
| Questions<br>CLASS ROOM CONTROL AND DISCIPLINE  | Rating<br>2.95 |                         |
|   |                | <b>Rating %</b> 73.75 % |
| CLASS ROOM CONTROL AND DISCIPLINE   | 2.95           | 73.75 %                 |

| WHETHER THE TEACHER CONDUCTS LECTURES REGULARLY?  | 3.06 | 76.50 %            |
|---|------|--------------------|
| WHETHER THE TEACHER WAS WELL PREPARED FOR THE SUBJECT?  | 2.80 | 70.00 %            |
| WHETHER TEACHER SOLVE OR DISCUSES UNIVERSITY QUESTION PAPER IN CLASSROOM?<br>WHETHER THE TEACHER WAS WELL PREPARED FOR THE SUBJECT? | 2.78 | 69.50 %<br>70.00 % |
| WHETHER TEACHER SOLVE OR DISCUSES UNIVERSITY QUESTION PAPER IN CLASSROOM?   | 2.78 | 69.50 %            |
| NEATNESS AND CLARITY OF WRITING ON BLACK BOARD  | 2.53 | 63.25 %            |
| HOW IS CLARITY OF COMMUNICATION AND SPEED OF DELIVERY?<br>NEATNESS AND CLARITY OF WRITING ON BLACK BOARD                            | 2.66 | 66.50 %<br>63.25 % |
| HOW IS CLARITY OF COMMUNICATION AND SPEED OF DELIVERY?  | 2.66 | 66.50 %            |

#### All Question Average Rating : 2.91

72.71 %

#### Staff Name : BHALERAO POURNIMA PRABHAKAR

Feedback : SE E&TC

29

Subject : CONTROL SYSTEMS

For Section : A

| Questions   | Rating | Rating % |
|---|--------|----------|
| CLASS ROOM CONTROL AND DISCIPLINE   | 2.67   | 66.75 %  |
| CLASS ROOM CONTROL AND DISCIPLINE   | 2.67   | 66.75 %  |
| HOW DOSE THE TEACHER EXPLAIN THE SUBJECT?   | 2.63   | 65.75 %  |
| HOW DOSE THE TEACHER EXPLAIN THE SUBJECT?   | 2.63   | 65.75 %  |
| HOW IS CLARITY OF COMMUNICATION AND SPEED OF DELIVERY?                                  | 2.88   | 72.00 %  |
| HOW IS CLARITY OF COMMUNICATION AND SPEED OF DELIVERY?                                  | 2.88   | 72.00 %  |
| NEATNESS AND CLARITY OF WRITING ON BLACK BOARD  | 2.75   | 68.75 %  |
| NEATNESS AND CLARITY OF WRITING ON BLACK BOARD  | 2.75   | 68.75 %  |
| WHETHER TEACHER SOLVE OR DISCUSES UNIVERSITY QUESTION PAPER IN CLASSROOM?               | 2.75   | 68.75 %  |
| WHETHER TEACHER SOLVE OR DISCUSES UNIVERSITY QUESTION PAPER IN CLASSROOM?               | 2.75   | 68.75 %  |
| WHETHER THE TEACHER WAS WELL PREPARED FOR THE SUBJECT?                                  | 3.14   | 78.50 %  |
| WHETHER THE TEACHER WAS WELL PREPARED FOR THE SUBJECT?                                  | 3.14   | 78.50 %  |
| WHETHER THE TEACHER CONDUCTS LECTURES REGULARLY?  | 3.08   | 77.00 %  |
| WHETHER THE TEACHER CONDUCTS LECTURES REGULARLY?  | 3.08   | 77.00 %  |
| WHETHER THE TEACHER ENCOURAGES QUESTIONS FROM STUDENT AND PROVIDES SATISFACTORY ANSWER? | 2.92   | 73.00 %  |
| WHETHER THE TEACHER ENCOURAGES QUESTIONS FROM STUDENT AND PROVIDES SATISFACTORY ANSWER? | 2.92   | 73.00 %  |

Total No Of Students : 11

All Question Average Rating : 2.85

e Pati

ning

71.31 %

### Staff Name : LANDGE AMOL RAMDAS Feedback : BE E&TC

Subject : AUDIO VIDEO ENGINEERING For Section : A

| Rating | Rating %                                     |
|--------|--|
| 2.39   | 59.75 %                                      |
| 2.86   | 71.50 %                                      |
| 2.67   | 66.75 %                                      |
| 2.52   | 63.00 %                                      |
| 2.69   | 67.25 %                                      |
| 2.58   | 64.50 %                                      |
| 2.85   | 71.25 %                                      |
|        | 2.39<br>2.86<br>2.67<br>2.52<br>2.69<br>2.58 |



| WHETHER THE TEACHER ENCOURAGES QUESTIONS FROM STUDENT AND PROVIDES | 2.83      | 70.75 %        |
|--|-----------|----------------|
| SATISFACTORY ANSWER?   | A WILLIAM | A10-69065 7.33 |

#### All Question Average Rating : 2.67

66.84 %

81.56 %

### Staff Name : UDAWANT SANDIP RAJENDRA

Feedback : BE E&TC

Subject : MOBILE COMMUNICATION

For Section : B

| Questions   | Rating | Rating % |
|---|--------|----------|
| CLASS ROOM CONTROL AND DISCIPLINE   | 3.15   | 78.75 %  |
| HOW DOSE THE TEACHER EXPLAIN THE SUBJECT?   | 3.48   | 87.00 %  |
| HOW IS CLARITY OF COMMUNICATION AND SPEED OF DELIVERY?                                  | 2.97   | 74.25 %  |
| NEATNESS AND CLARITY OF WRITING ON BLACK BOARD  | 3.19   | 79.75 %  |
| WHETHER TEACHER SOLVE OR DISCUSES UNIVERSITY QUESTION PAPER IN CLASSROOM?               | 3.31   | 82.75 %  |
| WHETHER THE TEACHER WAS WELL PREPARED FOR THE SUBJECT?                                  | 3.47   | 86.75 %  |
| WHETHER THE TEACHER CONDUCTS LECTURES REGULARLY?  | 3.25   | 81.25 %  |
| WHETHER THE TEACHER ENCOURAGES QUESTIONS FROM STUDENT AND PROVIDES SATISFACTORY ANSWER? | 3.28   | 82.00 %  |

Total No Of Students : 25

All Question Average Rating : 3.26

### Staff Name : KALAWADE CHAITANYA KIRAN

Feedback : TE E&TC

Subject : ADVANCED PROCESSORS For Section : A

| Questions   | Rating | Rating % |
|---|--------|----------|
| CLASS ROOM CONTROL AND DISCIPLINE   | 3.75   | 93.75 %  |
| HOW DOSE THE TEACHER EXPLAIN THE SUBJECT?   | 3.46   | 86.50 %  |
| HOW IS CLARITY OF COMMUNICATION AND SPEED OF DELIVERY?                                  | 3.68   | 92.00 %  |
| NEATNESS AND CLARITY OF WRITING ON BLACK BOARD  | 2.91   | 72.75 %  |
| WHETHER TEACHER SOLVE OR DISCUSES UNIVERSITY QUESTION PAPER IN CLASSROOM?               | 3.73   | 93.25 %  |
| WHETHER THE TEACHER WAS WELL PREPARED FOR THE SUBJECT?                                  | 3.52   | 88.00 %  |
| WHETHER THE TEACHER CONDUCTS LECTURES REGULARLY?  | 3.58   | 89.50 %  |
| WHETHER THE TEACHER ENCOURAGES QUESTIONS FROM STUDENT AND PROVIDES SATISFACTORY ANSWER? | 3.50   | 87.50 %  |

Total No Of Students : 21

#### All Question Average Rating :

87.91 %

3.52

### Staff Name : DHAWALE VAISHALI ASHOK Feedback : TE E&TC

Subject : POWER ELECTRONICS

For Section : B

| Questions   | Rating | Rating % |
|---|--------|----------|
| CLASS ROOM CONTROL AND DISCIPLINE   | 2.70   | 67.50 %  |
| CLASS ROOM CONTROL AND DISCIPLINE   | 2.70   | 67.50 %  |
| HOW DOSE THE TEACHER EXPLAIN THE SUBJECT?                                 | 2.53   | 63.25 %  |
| HOW DOSE THE TEACHER EXPLAIN THE SUBJECT?                                 | 2.53   | 63.25 %  |
| HOW IS CLARITY OF COMMUNICATION AND SPEED OF DELIVERY?                    | 2.67   | 66.75 %  |
| HOW IS CLARITY OF COMMUNICATION AND SPEED OF DELIVERY?                    | 2.67   | 66.75 %  |
| NEATNESS AND CLARITY OF WRITING ON BLACK BOARD                            | 2.65   | 66.25 %  |
| NEATNESS AND CLARITY OF WRITING ON BLACK BOARD                            | 2.65   | 66.25 %  |
| WHETHER TEACHER SOLVE OR DISCUSES UNIVERSITY QUESTION PAPER IN CLASSROOM? | 2.83   | 70.75 %  |
| WHETHER TEACHER SOLVE OR DISCUSES UNIVERSITY QUESTION PAPER IN CLASSROOM? | 2.83   | 70.75 %  |
| WHETHER THE TEACHER WAS WELL PREPARED FOR THE SUBJECT?                    | 2.77   | 69.25 %  |
| WHETHER THE TEACHER WAS WELL PREPARED FOR THE SUBJECT?                    | 2.77   | 69.25 %  |
| WHETHER THE TEACHER CONDUCTS LECTURES REGULARLY?                          | 3.06   | 76.50 %  |
| WHETHER THE TEACHER CONDUCTS LECTURES REGULARLY?                          | 3.06   | 76.50 %  |



21.2 Principal Dr Vithalrao Vikhe Patil College of Engineerin ACAD-R-14 Rev-00 Date-15/06/2017

| WHETHER THE TEACHER ENCOURAGES QUESTIONS FROM STUDENT AND PROVIDES<br>SATISFACTORY ANSWER? | 2.72 | 68.00 % |
|--|------|---------|
| WHETHER THE TEACHER ENCOURAGES QUESTIONS FROM STUDENT AND PROVIDES<br>SATISFACTORY ANSWER? | 2.72 | 68.00 % |

#### All Question Average Rating : 2.74

68.53 %

Staff Name : AVHAD MANOJ BHAGAWANRAO

Feedback : SE E&TC

Subject : DATA STRUCTURES

For Section : A

| Questions  | Rating                               | Rating %  |
|--|--------------------------------------|---|
| CLASS ROOM CONTROL AND DISCIPLINE  | 3.50                                 | 87.50 %   |
| HOW DOSE THE TEACHER EXPLAIN THE SUBJECT?  | 3.50                                 | 87.50 %   |
| HOW IS CLARITY OF COMMUNICATION AND SPEED OF DELIVERY?   | 3.75                                 | 93.75 %   |
| NEATNESS AND CLARITY OF WRITING ON BLACK BOARD   | 3.36                                 | 84.00 %   |
| WHETHER TEACHER SOLVE OR DISCUSES UNIVERSITY QUESTION PAPER IN CLASSROOM?  | 3.50                                 | 87.50 %   |
| WHETHER THE TEACHER WAS WELL PREPARED FOR THE SUBJECT?   | 3.82                                 | 95.50 %   |
| WHETHER THE TEACHER CONDUCTS LECTURES REGULARLY?   | 3.54                                 | 88.50 %   |
| WHETHER THE TEACHER ENCOURAGES QUESTIONS FROM STUDENT AND PROVIDES SATISFACTORY ANSWER?  | 3.58                                 | 89.50 %   |
| Feedback : SE E&TC For Section : A   |                                      |   |
| Feedback : SE E&TC For Section : A Questions   | Rating                               | Rating %  |
|  | Rating<br>3.50                       | 1   |
| Questions  |                                      | 87.50 %   |
| Questions CLASS ROOM CONTROL AND DISCIPLINE  | 3.50                                 | <b>Rating %</b><br>87.50 %<br>87.50 %<br>93.75 %    |
| Questions CLASS ROOM CONTROL AND DISCIPLINE HOW DOSE THE TEACHER EXPLAIN THE SUBJECT?  | 3.50<br>3.50                         | 87.50 %<br>87.50 %                                  |
| Questions<br>CLASS ROOM CONTROL AND DISCIPLINE<br>HOW DOSE THE TEACHER EXPLAIN THE SUBJECT?<br>HOW IS CLARITY OF COMMUNICATION AND SPEED OF DELIVERY?<br>NEATNESS AND CLARITY OF WRITING ON BLACK BOARD  | 3.50<br>3.50<br>3.75                 | 87.50 %<br>87.50 %<br>93.75 %                       |
| Questions CLASS ROOM CONTROL AND DISCIPLINE HOW DOSE THE TEACHER EXPLAIN THE SUBJECT? HOW IS CLARITY OF COMMUNICATION AND SPEED OF DELIVERY?   | 3.50<br>3.50<br>3.75<br>3.36         | 87.50 %<br>87.50 %<br>93.75 %<br>84.00 %            |
| Questions<br>CLASS ROOM CONTROL AND DISCIPLINE<br>HOW DOSE THE TEACHER EXPLAIN THE SUBJECT?<br>HOW IS CLARITY OF COMMUNICATION AND SPEED OF DELIVERY?<br>NEATNESS AND CLARITY OF WRITING ON BLACK BOARD<br>WHETHER TEACHER SOLVE OR DISCUSES UNIVERSITY QUESTION PAPER IN CLASSROOM? | 3.50<br>3.50<br>3.75<br>3.36<br>3.50 | 87.50 %<br>87.50 %<br>93.75 %<br>84.00 %<br>87.50 % |

Total No Of Students : 11

All Question Average Rating : 3.57

89.22 %

# Staff Name : LAWANDE RAVINDRA JANARDAN

Feedback : TE E&TC

Subject : ADVANCED PROCESSORS

For Section : B

| Questions   | Rating | Rating % |
|---|--------|----------|
| CLASS ROOM CONTROL AND DISCIPLINE   | 3.42   | 85.50 %  |
| HOW DOSE THE TEACHER EXPLAIN THE SUBJECT?   | 3.06   | 76.50 %  |
| HOW IS CLARITY OF COMMUNICATION AND SPEED OF DELIVERY?                                  | 3.28   | 82.00 %  |
| NEATNESS AND CLARITY OF WRITING ON BLACK BOARD  | 2.97   | 74.25 %  |
| WHETHER TEACHER SOLVE OR DISCUSES UNIVERSITY QUESTION PAPER IN CLASSROOM?               | 3.33   | 83.25 %  |
| WHETHER THE TEACHER WAS WELL PREPARED FOR THE SUBJECT?                                  | 3.27   | 81.75 %  |
| WHETHER THE TEACHER CONDUCTS LECTURES REGULARLY?  | 3.55   | 88.75 %  |
| WHETHER THE TEACHER ENCOURAGES QUESTIONS FROM STUDENT AND PROVIDES SATISFACTORY ANSWER? | 3.27   | 81.75 %  |

Total No Of Students : 29

All Question Average Rating : 3.27

For Section : A

ikhe Patil

Subject : ANALOG COMMUNICATION

81.72 %

#### Staff Name : VARPE PRASHANT BHIKAJI

#### Feedback : SE E&TC

Questions

| CLASS ROOM CONTROL AND DISCIPLINE   | 2.92 | 73.00 % |
|---|------|---------|
| HOW DOSE THE TEACHER EXPLAIN THE SUBJECT?   | 3.42 | 85.50 % |
| HOW IS CLARITY OF COMMUNICATION AND SPEED OF DELIVERY?                                  | 3.17 | 79.25 % |
| NEATNESS AND CLARITY OF WRITING ON BLACK BOARD  | 3.07 | 76.75 % |
| WHETHER TEACHER SOLVE OR DISCUSES UNIVERSITY QUESTION PAPER IN CLASSROOM?               | 2.92 | 73.00 % |
| WHETHER THE TEACHER WAS WELL PREPARED FOR THE SUBJECT?                                  | 3.73 | 93.25 % |
| WHETHER THE TEACHER CONDUCTS LECTURES REGULARLY?  | 3.31 | 82.75 % |
| WHETHER THE TEACHER ENCOURAGES QUESTIONS FROM STUDENT AND PROVIDES SATISFACTORY ANSWER? | 3.08 | 77.00 % |

All Question Average Rating : 3.20

80.06 %

#### Staff Name : KHAKAL VIKAS SHIVAJI

#### Feedback : TE E&TC

#### Subject : SYSTEM PROGRAMMING AND OPERATING SYSTEMS For Section : A

| Questions   | Rating | Rating % |
|---|--------|----------|
| CLASS ROOM CONTROL AND DISCIPLINE   | 3.71   | 92.75 %  |
| HOW DOSE THE TEACHER EXPLAIN THE SUBJECT?   | 3.33   | 83.25 %  |
| HOW IS CLARITY OF COMMUNICATION AND SPEED OF DELIVERY?                                  | 3.55   | 88.75 %  |
| NEATNESS AND CLARITY OF WRITING ON BLACK BOARD  | 3.11   | 77.75 %  |
| WHETHER TEACHER SOLVE OR DISCUSES UNIVERSITY QUESTION PAPER IN CLASSROOM?               | 3.55   | 88.75 %  |
| WHETHER THE TEACHER WAS WELL PREPARED FOR THE SUBJECT?                                  | 3.61   | 90.25 %  |
| WHETHER THE TEACHER CONDUCTS LECTURES REGULARLY?  | 3.58   | 89.50 %  |
| WHETHER THE TEACHER ENCOURAGES QUESTIONS FROM STUDENT AND PROVIDES SATISFACTORY ANSWER? | 3.50   | 87.50 %  |

Total No Of Students : 21

#### All Question Average Rating : 3.49

87.31 %

60.63 %

Staff Name : MUSALE MANJUSHREE KHANDERAO

#### Subject : ELECTRONICS AND ELECTRICAL ENGINEERING For Section : A

Feedback : SE MECH

Questions Rating Rating % CLASS ROOM CONTROL AND DISCIPLINE 2.80 70.00 % HOW DOSE THE TEACHER EXPLAIN THE SUBJECT? 1.88 47.00 % HOW IS CLARITY OF COMMUNICATION AND SPEED OF DELIVERY? 2.40 60.00 % NEATNESS AND CLARITY OF WRITING ON BLACK BOARD 2.20 55.00 % WHETHER TEACHER SOLVE OR DISCUSES UNIVERSITY QUESTION PAPER IN CLASSROOM? 2.17 54.25 % WHETHER THE TEACHER WAS WELL PREPARED FOR THE SUBJECT? 2.60 65.00 % WHETHER THE TEACHER CONDUCTS LECTURES REGULARLY? 2.60 65.00 % WHETHER THE TEACHER ENCOURAGES QUESTIONS FROM STUDENT AND PROVIDES 2.75 68.75 % SATISFACTORY ANSWER?

#### Total No Of Students : 3

# All Question Average Rating : 2.43

#### Staff Name : BHARADI SNEHAL GOPINATH

# Subject : BROADBAND

Feedback : BE E&TC

COMMUNICATION SYSTEMS For Section : A

| Questions   | Rating | Rating % |
|---|--------|----------|
| CLASS ROOM CONTROL AND DISCIPLINE   | 2.55   | 63.75 %  |
| HOW DOSE THE TEACHER EXPLAIN THE SUBJECT?                                 | 3.07   | 76.75 %  |
| HOW IS CLARITY OF COMMUNICATION AND SPEED OF DELIVERY?                    | 3.06   | 76.50 %  |
| NEATNESS AND CLARITY OF WRITING ON BLACK BOARD                            | 3.00   | 75.00 %  |
| WHETHER TEACHER SOLVE OR DISCUSES UNIVERSITY QUESTION PAPER IN CLASSROOM? | 2.69   | 67.25 %  |



| WHETHER THE TEACHER WAS WELL PREPARED FOR THE SUBJECT?                                  | 2.84 | 71.00 % |
|---|------|---------|
| WHETHER THE TEACHER CONDUCTS LECTURES REGULARLY?  | 2.94 | 73.50 % |
| WHETHER THE TEACHER ENCOURAGES QUESTIONS FROM STUDENT AND PROVIDES SATISFACTORY ANSWER? | 3.07 | 76.75 % |

#### All Question Average Rating : 2.90

72.56 %

Staff Name : VIIKHE ANIKET UTTAMRAO

Feedback : TE E&TC

Subject : POWER ELECTRONICS

For Section : A

| Questions   | Rating | Rating % |
|---|--------|----------|
| CLASS ROOM CONTROL AND DISCIPLINE   | 3.63   | 90.75 %  |
| HOW DOSE THE TEACHER EXPLAIN THE SUBJECT?   | 3.33   | 83.25 %  |
| HOW IS CLARITY OF COMMUNICATION AND SPEED OF DELIVERY?                                  | 3.50   | 87.50 %  |
| NEATNESS AND CLARITY OF WRITING ON BLACK BOARD  | 3.09   | 77.25 %  |
| WHETHER TEACHER SOLVE OR DISCUSES UNIVERSITY QUESTION PAPER IN CLASSROOM?               | 3.64   | 91.00 %  |
| WHETHER THE TEACHER WAS WELL PREPARED FOR THE SUBJECT?                                  | 3.48   | 87.00 %  |
| WHETHER THE TEACHER CONDUCTS LECTURES REGULARLY?  | 3.54   | 88.50 %  |
| WHETHER THE TEACHER ENCOURAGES QUESTIONS FROM STUDENT AND PROVIDES SATISFACTORY ANSWER? | 3.42   | 85.50 %  |

Total No Of Students : 21 All Question Average Rating : 3.45 86.34 %

# Staff Name : THORAT PRACHI SAMPAT Feedback : BE E&TC

Subject : MOBILE COMMUNICATION For Section : A

| Questions   | Rating | Rating % |
|---|--------|----------|
| CLASS ROOM CONTROL AND DISCIPLINE   | 2.37   | 59.25 %  |
| HOW DOSE THE TEACHER EXPLAIN THE SUBJECT?   | 2.97   | 74.25 %  |
| HOW IS CLARITY OF COMMUNICATION AND SPEED OF DELIVERY?                                  | 2.88   | 72.00 %  |
| NEATNESS AND CLARITY OF WRITING ON BLACK BOARD  | 2.90   | 72.50 %  |
| WHETHER TEACHER SOLVE OR DISCUSES UNIVERSITY QUESTION PAPER IN CLASSROOM?               | 2.93   | 73.25 %  |
| WHETHER THE TEACHER WAS WELL PREPARED FOR THE SUBJECT?                                  | 2.79   | 69.75 %  |
| WHETHER THE TEACHER CONDUCTS LECTURES REGULARLY?  | 3.03   | 75.75 %  |
| WHETHER THE TEACHER ENCOURAGES QUESTIONS FROM STUDENT AND PROVIDES SATISFACTORY ANSWER? | 2.72   | 68.00 %  |

Total No Of Students : 27 All Question Average Rating : 2.82

70.59 %

Staff Name : KAPARE APARANA SURESH

Subject : AUDIO VIDEO ENGINEERING

Feedback : BE E&TC

For Section : B

| Questions   | Rating | Rating % |
|---|--------|----------|
| CLASS ROOM CONTROL AND DISCIPLINE   | 2.67   | 66.75 %  |
| HOW DOSE THE TEACHER EXPLAIN THE SUBJECT?   | 3.36   | 84.00 %  |
| HOW IS CLARITY OF COMMUNICATION AND SPEED OF DELIVERY?                                  | 2.97   | 74.25 %  |
| NEATNESS AND CLARITY OF WRITING ON BLACK BOARD  | 3.30   | 82.50 %  |
| WHETHER TEACHER SOLVE OR DISCUSES UNIVERSITY QUESTION PAPER IN CLASSROOM?               | 3.04   | 76.00 %  |
| WHETHER THE TEACHER WAS WELL PREPARED FOR THE SUBJECT?                                  | 3.17   | 79.25 %  |
| WHETHER THE TEACHER CONDUCTS LECTURES REGULARLY?  | 3.36   | 84.00 %  |
| WHETHER THE TEACHER ENCOURAGES QUESTIONS FROM STUDENT AND PROVIDES SATISFACTORY ANSWER? | 3.20   | 80.00 %  |

**Total No Of Students :** 25 All Question Average Rating :

78.34 %



ACAD-R-14 Rev-00 Date-15/06/2017 Page 16 of 30

3.13

#### Staff Name : LONDHE GAYATRI DATTATAYA

Feedback : SE E&TC

#### Subject : ELECTRONIC MEASURING INSTRUMENTS AND TOOLS For Section : A

| Questions  | Rating                               | Rating %  |
|--|--------------------------------------|---|
| CLASS ROOM CONTROL AND DISCIPLINE  | 1.92                                 | 48.00 %   |
| HOW DOSE THE TEACHER EXPLAIN THE SUBJECT?  | 1.75                                 | 43.75 %   |
| HOW IS CLARITY OF COMMUNICATION AND SPEED OF DELIVERY?   | 1.92                                 | 48.00 %   |
| NEATNESS AND CLARITY OF WRITING ON BLACK BOARD   | 1.86                                 | 46.50 %   |
| WHETHER TEACHER SOLVE OR DISCUSES UNIVERSITY QUESTION PAPER IN CLASSROOM?  | 1.50                                 | 37.50 %   |
| WHETHER THE TEACHER WAS WELL PREPARED FOR THE SUBJECT?   | 2.36                                 | 59.00 %   |
| WHETHER THE TEACHER CONDUCTS LECTURES REGULARLY?   | 1.85                                 | 46.25 %   |
| WHETHER THE TEACHER ENCOURAGES QUESTIONS FROM STUDENT AND PROVIDES SATISFACTORY ANSWER?  | 1.92                                 | 48.00 %   |
| Feedback : SE E&TC For Section : A   | Sections)                            |   |
| Feedback : SE E&TC For Section : A Questions   | Rating                               | Rating %  |
| Questions  | Rating<br>1.92                       | Rating %  |
| Questions<br>CLASS ROOM CONTROL AND DISCIPLINE   |                                      | 48.00 %   |
|  | 1.92                                 |   |
| Questions<br>CLASS ROOM CONTROL AND DISCIPLINE<br>HOW DOSE THE TEACHER EXPLAIN THE SUBJECT?  | 1.92<br>1.75                         | 48.00 %<br>43.75 %                                  |
| Questions<br>CLASS ROOM CONTROL AND DISCIPLINE<br>HOW DOSE THE TEACHER EXPLAIN THE SUBJECT?<br>HOW IS CLARITY OF COMMUNICATION AND SPEED OF DELIVERY?  | 1.92<br>1.75<br>1.92                 | 48.00 %<br>43.75 %<br>48.00 %                       |
| Questions<br>CLASS ROOM CONTROL AND DISCIPLINE<br>HOW DOSE THE TEACHER EXPLAIN THE SUBJECT?<br>HOW IS CLARITY OF COMMUNICATION AND SPEED OF DELIVERY?<br>NEATNESS AND CLARITY OF WRITING ON BLACK BOARD<br>WHETHER TEACHER SOLVE OR DISCUSES UNIVERSITY QUESTION PAPER IN CLASSROOM? | 1.92<br>1.75<br>1.92<br>1.86         | 48.00 %<br>43.75 %<br>48.00 %<br>46.50 %            |
| Questions<br>CLASS ROOM CONTROL AND DISCIPLINE<br>HOW DOSE THE TEACHER EXPLAIN THE SUBJECT?<br>HOW IS CLARITY OF COMMUNICATION AND SPEED OF DELIVERY?<br>NEATNESS AND CLARITY OF WRITING ON BLACK BOARD  | 1.92<br>1.75<br>1.92<br>1.86<br>1.50 | 48.00 %<br>43.75 %<br>48.00 %<br>46.50 %<br>37.50 % |

Total No Of Students : 11

All Question Average Rating : 1.89

47.13 %

Staff Name : UNDE MAHADEV GANPAT

Subject : POWER SYSTEM OPERATION AND CONTROL For Section : A

Feedback : BE ELECT

| Questions  | all all all  | Rating | Rating %  |
|--|--|--------|-----------|
| NEATNESS AND CLARITY OF WRITING ON BLACK BOARD   | The second s | 4.00   | 100.00 %  |
| WHETHER THE TEACHER CONDUCTS LECTURES REGULAR    | LY?  | 4.00   | 100.00 %  |
| Feedback : BE ELECT                              | For Section : A  |        |           |
| Questions  |  | Rating | Rating %  |
| NEATNESS AND CLARITY OF WRITING ON BLACK BOARD   |  | 4.00   | 100.00 %  |
| WHETHER THE TEACHER CONDUCTS LECTURES REGULAR    | LY?  | 4.00   | 100.00 %  |
| Feedback : BE ELECT TEST Questions               | For Section : A  | Rating | Dating 9/ |
| CLASS ROOM CONTROL AND DISCIPLINE                |  | 1.00   | Rating %  |
| WHETHER THE TEACHER CONDUCTS LECTURES REGULAR    | LY?  | 2.00   | 50.00 %   |
| Feedback : BE ELECTRICAL                         | For Section : A  |        |           |
| Questions  |  | Rating | Rating %  |
| CLASS ROOM CONTROL AND DISCIPLINE                |  | 3.65   | 91.25 %   |
| HOW DOSE THE TEACHER EXPLAIN THE SUBJECT?        |  | 3.67   | 91.75 %   |
| HOW IS CLARITY OF COMMUNICATION AND SPEED OF DEL | IVERY?   | 3.42   | 85.50 %   |
| (3)  | GEORA IN C   |        |           |



ipai Vikhe Patil ngineering

| NEATNESS AND CLARITY OF WRITING ON BLACK BOARD  | 3.48 | 87.00 % |
|---|------|---------|
| WHETHER TEACHER SOLVE OR DISCUSES UNIVERSITY QUESTION PAPER IN CLASSROOM?               | 3.53 | 88.25 % |
| WHETHER THE TEACHER WAS WELL PREPARED FOR THE SUBJECT?                                  | 3.51 | 87.75 % |
| WHETHER THE TEACHER CONDUCTS LECTURES REGULARLY?  | 3.45 | 86.25 % |
| WHETHER THE TEACHER ENCOURAGES QUESTIONS FROM STUDENT AND PROVIDES SATISFACTORY ANSWER? | 3.48 | 87.00 % |

#### All Question Average Rating : 3.37 84.27 %

Staff Name : MARKAD SATISH ASHOKRAO

Feedback : TEST 7

Subject : BASIC ELECTRICAL ENGG.

| For | Section | : | в |  |
|-----|---------|---|---|--|
|     |         |   |   |  |

| Questions   |                                  | Rating | Rating % |
|---|----------------------------------|--------|----------|
| CLASS ROOM CONTROL AND DISCIPLINE   |                                  | 1.00   | 25.00 %  |
| NEATNESS AND CLARITY OF WRITING ON BLACK BOARD                            |                                  | 1.00   | 25.00 %  |
| WHETHER TEACHER SOLVE OR DISCUSES UNIVERSITY QUESTION                     | ON PAPER IN CLASSROOM?           | 2.50   | 62.50 %  |
| WHETHER THE TEACHER CONDUCTS LECTURES REGULARLY?                          |                                  | 2.50   | 62.50 %  |
| Feedback : BE ELECT   | For Section : A                  |        |          |
| Questions   | Land Alar                        | Rating | Rating % |
| NEATNESS AND CLARITY OF WRITING ON BLACK BOARD                            |                                  | 4.00   | 100.00 % |
| WHETHER THE TEACHER CONDUCTS LECTURES REGULARLY?                          |                                  | 4.00   | 100.00 % |
| Feedback : BE ELECT TEST  | For Section : A                  |        |          |
| Questions   |                                  | Rating | Rating % |
| CLASS ROOM CONTROL AND DISCIPLINE   |                                  | 1.00   | 25.00 %  |
| WHETHER THE TEACHER CONDUCTS LECTURES REGULARLY?                          |                                  | 3.00   | 75.00 %  |
| Feedback : BE ELECTRICAL  | For Section : A                  |        |          |
|   |                                  |        |          |
| Questions   |                                  | Rating | Rating % |
| CLASS ROOM CONTROL AND DISCIPLINE   |                                  | 3.65   | 91.25 %  |
| HOW DOSE THE TEACHER EXPLAIN THE SUBJECT?                                 |                                  | 3.63   | 90.75 %  |
| HOW IS CLARITY OF COMMUNICATION AND SPEED OF DELIVER                      | RY?                              | 3.31   | 82.75 %  |
| NEATNESS AND CLARITY OF WRITING ON BLACK BOARD                            | and the part of the state of the | 3.63   | 90.75 %  |
| WHETHER TEACHER SOLVE OR DISCUSES UNIVERSITY QUESTI                       | ON PAPER IN CLASSROOM?           | 3.55   | 88.75 %  |
| WHETHER THE TEACHER WAS WELL PREPARED FOR THE SUBJ                        | ECT?                             | 3.40   | 85.00 %  |
| WHETHER THE TEACHER CONDUCTS LECTURES REGULARLY?                          |                                  | 3.31   | 82.75 %  |
| WHETHER THE TEACHER ENCOURAGES QUESTIONS FROM STU<br>SATISFACTORY ANSWER? | DENT AND PROVIDES                | 3.65   | 91.25 %  |

**Total No Of Students :** 45 All Question Average Rating : 2.95

73.64 %

# Staff Name : NERKAR MADHAVI HARISH Feedback : TE ELECTRICAL

Subject : CONTROL SYSTEM I For Section : A

| Questions   | Rating | Rating % |
|---|--------|----------|
| CLASS ROOM CONTROL AND DISCIPLINE   | 3.08   | 77.00 %  |
| HOW DOSE THE TEACHER EXPLAIN THE SUBJECT?                                 | 3.19   | 79.75 %  |
| HOW IS CLARITY OF COMMUNICATION AND SPEED OF DELIVERY?                    | 3.19   | 79.75 %  |
| NEATNESS AND CLARITY OF WRITING ON BLACK BOARD                            | 2.79   | 69.75 %  |
| WHETHER TEACHER SOLVE OR DISCUSES UNIVERSITY QUESTION PAPER IN CLASSROOM? | 3.42   | 85.50 %  |
| WHETHER THE TEACHER WAS WELL PREPARED FOR THE SUBJECT?                    | 3.20   | 80.00 %  |
| WHETHER THE TEACHER CONDUCTS LECTURES REGULARLY?                          | 3.71   | 92.75 %  |
|   |        |          |

)], Principal Vikne Patil

ge of Enn



| WHETHER THE TEACHER ENCOURAGES QUESTIONS FROM STUDENT AND PROVIDES | 3.06        | 76.50 % |
|--|-------------|---------|
| SATISFACTORY ANSWER?   | - Alerta da |         |

#### All Question Average Rating :

80.13 %

#### Staff Name : SUMIT KUMAR

Feedback : SE ELECTRICAL

Subject : ELECTRICAL MACHINES I

3.21

For Section : A

| Questions   | Rating                               | Rating %  |
|---|--------------------------------------|---|
| CLASS ROOM CONTROL AND DISCIPLINE   | 3.53                                 | 88.25 %   |
| HOW DOSE THE TEACHER EXPLAIN THE SUBJECT?   | 3.58                                 | 89.50 %   |
| HOW IS CLARITY OF COMMUNICATION AND SPEED OF DELIVERY?  | 3,42                                 | 85.50 %   |
| NEATNESS AND CLARITY OF WRITING ON BLACK BOARD  | 3.41                                 | 85.25 %   |
| WHETHER TEACHER SOLVE OR DISCUSES UNIVERSITY QUESTION PAPER IN CLASSROOM?   | 3.58                                 | 89.50 %   |
| WHETHER THE TEACHER WAS WELL PREPARED FOR THE SUBJECT?  | 3.50                                 | 87.50 %   |
| WHETHER THE TEACHER CONDUCTS LECTURES REGULARLY?  | 3.25                                 | 81.25 %   |
| WHETHER THE TEACHER ENCOURAGES QUESTIONS FROM STUDENT AND PROVIDES  | 3.30                                 | 82.50 %   |
| SATISFACTORY ANSWER? Feedback : TE ELECTRICAL For Section : A   |                                      |   |
|   | Rating                               | Rating %  |
| Feedback : TE ELECTRICAL For Section : A  | Rating<br>3.19                       |   |
| Feedback : TE ELECTRICAL For Section : A Questions  |                                      | 79.75 %   |
| Feedback : TE ELECTRICAL     For Section : A       Questions       CLASS ROOM CONTROL AND DISCIPLINE  | 3.19                                 | <b>Rating %</b><br>79.75 %<br>87.50 %<br>86.00 %    |
| Feedback : TE ELECTRICAL       For Section : A         Questions       End of the section is a sect | 3.19<br>3.50                         | 79.75 %<br>87.50 %                                  |
| Feedback : TE ELECTRICAL       For Section : A         Questions         CLASS ROOM CONTROL AND DISCIPLINE         HOW DOSE THE TEACHER EXPLAIN THE SUBJECT?       HOW IS CLARITY OF COMMUNICATION AND SPEED OF DELIVERY?   | 3.19<br>3.50<br>3.44                 | 79.75 %<br>87.50 %<br>86.00 %<br>68.00 %            |
| Feedback : TE ELECTRICAL       For Section : A         Questions         CLASS ROOM CONTROL AND DISCIPLINE         HOW DOSE THE TEACHER EXPLAIN THE SUBJECT?       HOW IS CLARITY OF COMMUNICATION AND SPEED OF DELIVERY?         NEATNESS AND CLARITY OF WRITING ON BLACK BOARD       Logonal  | 3.19<br>3.50<br>3.44<br>2.72         | 79.75 %<br>87.50 %<br>86.00 %                       |
| Feedback : TE ELECTRICAL       For Section : A         Questions         CLASS ROOM CONTROL AND DISCIPLINE         HOW DOSE THE TEACHER EXPLAIN THE SUBJECT?         HOW IS CLARITY OF COMMUNICATION AND SPEED OF DELIVERY?         NEATNESS AND CLARITY OF WRITING ON BLACK BOARD         WHETHER TEACHER SOLVE OR DISCUSES UNIVERSITY QUESTION PAPER IN CLASSROOM?  | 3.19<br>3.50<br>3.44<br>2.72<br>3.39 | 79.75 %<br>87.50 %<br>86.00 %<br>68.00 %<br>84.75 % |

Total No Of Students : 28

All Question Average Rating : 3.41

85.31 %

# Staff Name : WAKALE RAJU ARJUNRAO

Feedback : SE ELECTRICAL

Subject : NETWORK ANALYSIS For Section : A

| Questions   | Rating | Rating % |
|---|--------|----------|
| CLASS ROOM CONTROL AND DISCIPLINE   | 3.21   | 80.25 %  |
| HOW DOSE THE TEACHER EXPLAIN THE SUBJECT?   | 3.42   | 85.50 %  |
| HOW IS CLARITY OF COMMUNICATION AND SPEED OF DELIVERY?                                  | 3.05   | 76.25 %  |
| NEATNESS AND CLARITY OF WRITING ON BLACK BOARD  | 3.00   | 75.00 %  |
| WHETHER TEACHER SOLVE OR DISCUSES UNIVERSITY QUESTION PAPER IN CLASSROOM?               | 3.32   | 83.00 %  |
| WHETHER THE TEACHER WAS WELL PREPARED FOR THE SUBJECT?                                  | 3.30   | 82.50 %  |
| WHETHER THE TEACHER CONDUCTS LECTURES REGULARLY?  | 2.71   | 67.75 %  |
| WHETHER THE TEACHER ENCOURAGES QUESTIONS FROM STUDENT AND PROVIDES SATISFACTORY ANSWER? | 3.15   | 78.75 %  |

Total No Of Students : 18

All Question Average Rating : 3.15

Subject : FUNDAMENTALS OF MICROPROCESSOR AND MICROCONTROLLER 78.63 %

Staff Name : SHIRSATH GANESH KAILASH

Feedback : SE ELECTRICAL

Questions

Vitraina Vikhe Pati Maran of Environmention ACAD-R-14 Rev-00 Date-15/06/2017

For Section : A

Rating Rating %

Powered by SyNchRoniK Inc., Nagpur

| CLASS ROOM CONTROL AND DISCIPLINE   | 3.37 | 84.25 % |
|---|------|---------|
| HOW DOSE THE TEACHER EXPLAIN THE SUBJECT?   | 3.21 | 80.25 % |
| HOW IS CLARITY OF COMMUNICATION AND SPEED OF DELIVERY?                                  | 3.16 | 79.00 % |
| NEATNESS AND CLARITY OF WRITING ON BLACK BOARD  | 2.85 | 71.25 % |
| WHETHER TEACHER SOLVE OR DISCUSES UNIVERSITY QUESTION PAPER IN CLASSROOM?               | 3.21 | 80.25 % |
| WHETHER THE TEACHER WAS WELL PREPARED FOR THE SUBJECT?                                  | 3.05 | 76.25 % |
| WHETHER THE TEACHER CONDUCTS LECTURES REGULARLY?  | 2.71 | 67.75 % |
| WHETHER THE TEACHER ENCOURAGES QUESTIONS FROM STUDENT AND PROVIDES SATISFACTORY ANSWER? | 3.00 | 75.00 % |

All Question Average Rating : 3.07

76.75 %

# Staff Name : AWAZE SNEHA KULDEEP

### Feedback : TE ELECTRICAL

Subject : POWER SYSTEM II For Section : A

| Questions   | Rating | Rating % |
|---|--------|----------|
| CLASS ROOM CONTROL AND DISCIPLINE   | 3.17   | 79.25 %  |
| HOW DOSE THE TEACHER EXPLAIN THE SUBJECT?   | 3.25   | 81.25 %  |
| HOW IS CLARITY OF COMMUNICATION AND SPEED OF DELIVERY?                                  | 3.41   | 85.25 %  |
| NEATNESS AND CLARITY OF WRITING ON BLACK BOARD  | 2.85   | 71.25 %  |
| WHETHER TEACHER SOLVE OR DISCUSES UNIVERSITY QUESTION PAPER IN CLASSROOM?               | 3.45   | 86.25 %  |
| WHETHER THE TEACHER WAS WELL PREPARED FOR THE SUBJECT?                                  | 3.47   | 86.75 %  |
| WHETHER THE TEACHER CONDUCTS LECTURES REGULARLY?  | 3.48   | 87.00 %  |
| WHETHER THE TEACHER ENCOURAGES QUESTIONS FROM STUDENT AND PROVIDES SATISFACTORY ANSWER? | 3.16   | 79.00 %  |

Total No Of Students : 28

# All Question Average Rating : 3.28 82.00 %

Staff Name : WANKHADE AMIT PANJABRAO

#### Subject : SWITCHGEAR AND PROTECTION For Section : A

Feedback : BE ELECT

| Questions  | Rating | Rating % |
|--|--------|----------|
| NEATNESS AND CLARITY OF WRITING ON BLACK BOARD         | 4.00   | 100.00 % |
| NEATNESS AND CLARITY OF WRITING ON BLACK BOARD         | 4.00   | 100.00 % |
| WHETHER THE TEACHER CONDUCTS LECTURES REGULARLY?       | 4.00   | 100.00 % |
| WHETHER THE TEACHER CONDUCTS LECTURES REGULARLY?       | 4.00   | 100.00 % |
| Feedback : BE ELECT TEST For Section                   | n : A  | in in    |
| Questions  | Rating | Rating % |
| CLASS ROOM CONTROL AND DISCIPLINE                      | 1.00   | 25.00 %  |
| CLASS ROOM CONTROL AND DISCIPLINE                      | 1.00   | 25.00 %  |
| WHETHER THE TEACHER CONDUCTS LECTURES REGULARLY?       | 2.50   | 62.50 %  |
| WHETHER THE TEACHER CONDUCTS LECTURES REGULARLY?       | 2.50   | 62.50 %  |
| Feedback : BE ELECTRICAL For Section                   | n : A  |          |
| Questions  | Rating | Rating % |
| CLASS ROOM CONTROL AND DISCIPLINE                      | 3.35   | 83.75 %  |
| CLASS ROOM CONTROL AND DISCIPLINE                      | 3.35   | 83.75 %  |
| HOW DOSE THE TEACHER EXPLAIN THE SUBJECT?              | 3.31   | 82.75 %  |
| HOW DOSE THE TEACHER EXPLAIN THE SUBJECT?              | 3.31   | 82.75 %  |
| HOW IS CLARITY OF COMMUNICATION AND SPEED OF DELIVERY? | 3.34   | 83.50 %  |
| HOW IS CLARITY OF COMMUNICATION AND SPEED OF DELIVERY? | 3.34   | 83.50 %  |
|  |        | 86.75 %  |



| NEATNESS AND CLARITY OF WRITING ON BLACK BOARD  | 3.47 | 86.75 % |
|---|------|---------|
| WHETHER TEACHER SOLVE OR DISCUSES UNIVERSITY QUESTION PAPER IN CLASSROOM?               | 3.24 | 81.00 % |
| WHETHER TEACHER SOLVE OR DISCUSES UNIVERSITY QUESTION PAPER IN CLASSROOM?               | 3.24 | 81.00 % |
| WHETHER THE TEACHER WAS WELL PREPARED FOR THE SUBJECT?                                  | 3.39 | 84.75 % |
| WHETHER THE TEACHER WAS WELL PREPARED FOR THE SUBJECT?                                  | 3.39 | 84.75 % |
| WHETHER THE TEACHER CONDUCTS LECTURES REGULARLY?  | 3.17 | 79.25 % |
| WHETHER THE TEACHER CONDUCTS LECTURES REGULARLY?  | 3.17 | 79.25 % |
| WHETHER THE TEACHER ENCOURAGES QUESTIONS FROM STUDENT AND PROVIDES SATISFACTORY ANSWER? | 3.49 | 87.25 % |
| WHETHER THE TEACHER ENCOURAGES QUESTIONS FROM STUDENT AND PROVIDES SATISFACTORY ANSWER? | 3.49 | 87.25 % |

#### All Question Average Rating : 3.19

79.71 %

## Staff Name : MURADE GANESH BABASAHEB

#### Subject : ENERGY AUDIT AND MANAGEMENT For Section : A

Feedback : TE ELECTRICAL

| Questions   | Rating | Rating % |
|---|--------|----------|
| CLASS ROOM CONTROL AND DISCIPLINE   | 3.01   | 75.25 %  |
| CLASS ROOM CONTROL AND DISCIPLINE   | 3.01   | 75.25 %  |
| HOW DOSE THE TEACHER EXPLAIN THE SUBJECT?   | 3.21   | 80.25 %  |
| HOW DOSE THE TEACHER EXPLAIN THE SUBJECT?   | 3.21   | 80.25 %  |
| HOW IS CLARITY OF COMMUNICATION AND SPEED OF DELIVERY?                                  | 3.27   | 81.75 %  |
| HOW IS CLARITY OF COMMUNICATION AND SPEED OF DELIVERY?                                  | 3.27   | 81.75 %  |
| NEATNESS AND CLARITY OF WRITING ON BLACK BOARD  | 2.82   | 70.50 %  |
| NEATNESS AND CLARITY OF WRITING ON BLACK BOARD  | 2.82   | 70.50 %  |
| WHETHER TEACHER SOLVE OR DISCUSES UNIVERSITY QUESTION PAPER IN CLASSROOM?               | 3.23   | 80.75 %  |
| WHETHER TEACHER SOLVE OR DISCUSES UNIVERSITY QUESTION PAPER IN CLASSROOM?               | 3.23   | 80.75 %  |
| WHETHER THE TEACHER WAS WELL PREPARED FOR THE SUBJECT?                                  | 3.27   | 81.75 %  |
| WHETHER THE TEACHER WAS WELL PREPARED FOR THE SUBJECT?                                  | 3.27   | 81.75 %  |
| WHETHER THE TEACHER CONDUCTS LECTURES REGULARLY?  | 3.40   | 85.00 %  |
| WHETHER THE TEACHER CONDUCTS LECTURES REGULARLY?  | 3.40   | 85.00 %  |
| WHETHER THE TEACHER ENCOURAGES QUESTIONS FROM STUDENT AND PROVIDES SATISFACTORY ANSWER? | 3.20   | 80.00 %  |
| WHETHER THE TEACHER ENCOURAGES QUESTIONS FROM STUDENT AND PROVIDES SATISFACTORY ANSWER? | 3.20   | 80.00 %  |

Total No Of Students : 28 All Question Average Rating : 3.18

79.41 %

Staff Name : RAUT PRIYANKA UDAY

For Section : A

Subject : POWER SYSTEM I

| Feedback | 1 | SE | ELECTRICAL |  |
|----------|---|----|------------|--|
|          |   |    |            |  |

| Questions   | Rating | Rating % |
|---|--------|----------|
| CLASS ROOM CONTROL AND DISCIPLINE   | 3.37   | 84.25 %  |
| HOW DOSE THE TEACHER EXPLAIN THE SUBJECT?   | 3.05   | 76.25 %  |
| HOW IS CLARITY OF COMMUNICATION AND SPEED OF DELIVERY?                                  | 2.89   | 72.25 %  |
| NEATNESS AND CLARITY OF WRITING ON BLACK BOARD  | 2.74   | 68.50 %  |
| WHETHER TEACHER SOLVE OR DISCUSES UNIVERSITY QUESTION PAPER IN CLASSROOM?               | 3.32   | 83.00 %  |
| WHETHER THE TEACHER WAS WELL PREPARED FOR THE SUBJECT?                                  | 2.95   | 73.75 %  |
| WHETHER THE TEACHER CONDUCTS LECTURES REGULARLY?  | 2.63   | 65.75 %  |
| WHETHER THE TEACHER ENCOURAGES QUESTIONS FROM STUDENT AND PROVIDES SATISFACTORY ANSWER? | 2.75   | 68.75 %  |

Total No Of Students : 18

#### All Question Average Rating : 2.96

21.2

74.06 %

#### Staff Name : VIDHATE DEEPAK ANNASAHEB

Feedback : TE IT

Subject : COMPUTER NETWORK TECHNOLOGY For Section : A

| Questions   |                           | Rating   | Rating % |
|---|---------------------------|----------|----------|
| CLASS ROOM CONTROL AND DISCIPLINE                                       |                           | 3.23     | 80.75 %  |
| HOW DOSE THE TEACHER EXPLAIN THE SUBJECT?                               |                           | 3.42     | 85.50 %  |
| HOW IS CLARITY OF COMMUNICATION AND SPEED OF DELIV                      | VERY?                     | 3.38     | 84.50 %  |
| NEATNESS AND CLARITY OF WRITING ON BLACK BOARD                          |                           | 3.20     | 80.00 %  |
| WHETHER TEACHER SOLVE OR DISCUSES UNIVERSITY QUE                        | STION PAPER IN CLASSROOM? | 3.29     | 82.25 %  |
| WHETHER THE TEACHER WAS WELL PREPARED FOR THE SU                        | JBJECT?                   | 3.27     | 81.75 %  |
| WHETHER THE TEACHER CONDUCTS LECTURES REGULARL                          | Y?                        | 3.63     | 90.75 %  |
| WHETHER THE TEACHER ENCOURAGES QUESTIONS FROM S<br>SATISFACTORY ANSWER? | TUDENT AND PROVIDES       | 3.49     | 87.25 %  |
| Feedback : TE IT TEST   | For Section : A           | -1.2.128 |          |
| Questions   |                           | Rating   | Rating % |
| CLASS ROOM CONTROL AND DISCIPLINE                                       |                           | 4.00     | 100.00 % |
| WHETHER THE TEACHER CONDUCTS LECTURES REGULARL                          | Y?                        | 4.00     | 100.00 % |

**Total No Of Students :** 41 All Question Average Rating : 3.49 87.28 %

#### Staff Name : KALE MANGAL NIVRUTTI

Subject : DESIGN AND ANALYSIS OF ALGORITHMS For Section : A

Feedback : TE IT

| Questions   | Rating | Rating % |
|---|--------|----------|
| CLASS ROOM CONTROL AND DISCIPLINE   | 2.79   | 69.75 %  |
| HOW DOSE THE TEACHER EXPLAIN THE SUBJECT?   | 3.22   | 80.50 %  |
| HOW IS CLARITY OF COMMUNICATION AND SPEED OF DELIVERY?                                  | 3.17   | 79.25 %  |
| NEATNESS AND CLARITY OF WRITING ON BLACK BOARD  | 3.07   | 76.75 %  |
| WHETHER TEACHER SOLVE OR DISCUSES UNIVERSITY QUESTION PAPER IN CLASSROOM?               | 3.26   | 81.50 %  |
| WHETHER THE TEACHER WAS WELL PREPARED FOR THE SUBJECT?                                  | 3.22   | 80.50 %  |
| WHETHER THE TEACHER CONDUCTS LECTURES REGULARLY?  | 3.40   | 85.00 %  |
| WHETHER THE TEACHER ENCOURAGES QUESTIONS FROM STUDENT AND PROVIDES SATISFACTORY ANSWER? | 3.37   | 84.25 %  |
| Feedback : TE IT TEST For Section : A   |        |          |
| Questions   | Rating | Rating % |
| CLASS ROOM CONTROL AND DISCIPLINE   | 4.00   | 100.00 % |
| WHETHER THE TEACHER CONDUCTS LECTURES REGULARLY?  | 4.00   | 100.00 % |
| Total No Of Students : 41 All Question Average Rating                                   | 3.35   | 83.75 %  |

# Staff Name : RAUT RAHUL GANPAT

Subject : FPL-II

Feedback : TEST 7

For Section : B

| Questions   | Rating | Rating % |
|---|--------|----------|
| CLASS ROOM CONTROL AND DISCIPLINE   | 1.00   | 25.00 %  |
| NEATNESS AND CLARITY OF WRITING ON BLACK BOARD                            | 1.00   | 25.00 %  |
| WHETHER TEACHER SOLVE OR DISCUSES UNIVERSITY QUESTION PAPER IN CLASSROOM? | 2.50   | 62.50 %  |
| WHETHER THE TEACHER CONDUCTS LECTURES REGULARLY?                          | 2.50   | 62.50 %  |





#### Feedback : BE IT

| Questions   | Rating | Rating % |
|---|--------|----------|
| CLASS ROOM CONTROL AND DISCIPLINE   | 3.32   | 83.00 %  |
| HOW DOSE THE TEACHER EXPLAIN THE SUBJECT?   | 3.55   | 88.75 %  |
| HOW IS CLARITY OF COMMUNICATION AND SPEED OF DELIVERY?                                  | 3.50   | 87.50 %  |
| NEATNESS AND CLARITY OF WRITING ON BLACK BOARD  | 3.41   | 85.25 %  |
| WHETHER TEACHER SOLVE OR DISCUSES UNIVERSITY QUESTION PAPER IN CLASSROOM?               | 3.43   | 85.75 %  |
| WHETHER THE TEACHER WAS WELL PREPARED FOR THE SUBJECT?                                  | 3.62   | 90.50 %  |
| WHETHER THE TEACHER CONDUCTS LECTURES REGULARLY?  | 3.65   | 91.25 %  |
| WHETHER THE TEACHER ENCOURAGES QUESTIONS FROM STUDENT AND PROVIDES SATISFACTORY ANSWER? | 3.60   | 90.00 %  |
| Feedback : BE IT TEST For Section : A   |        |          |
| Questions   | Rating | Rating % |
| CLASS ROOM CONTROL AND DISCIPLINE   | 4.00   | 100.00 % |
| WHETHER THE TEACHER CONDUCTS LECTURES REGULARLY?  | 4.00   | 100.00 % |
| Total No Of Students : 53 All Question Average Rating                                   | : 3.08 | 76.93 %  |

#### Staff Name : BAVANE ARTI BHANUDAS

Feedback : SE IT

# Subject : COMPUTER GRAPHICS

| For | Secti | on | : A | 1 |
|-----|-------|----|-----|---|
|-----|-------|----|-----|---|

| Questions   | Rating | Rating % |
|---|--------|----------|
| CLASS ROOM CONTROL AND DISCIPLINE   | 3.36   | 84.00 %  |
| HOW DOSE THE TEACHER EXPLAIN THE SUBJECT?   | 2.53   | 63.25 %  |
| HOW IS CLARITY OF COMMUNICATION AND SPEED OF DELIVERY?                                  | 3.22   | 80.50 %  |
| NEATNESS AND CLARITY OF WRITING ON BLACK BOARD  | 3.20   | 80.00 %  |
| WHETHER TEACHER SOLVE OR DISCUSES UNIVERSITY QUESTION PAPER IN CLASSROOM?               | 3.19   | 79.75 %  |
| WHETHER THE TEACHER WAS WELL PREPARED FOR THE SUBJECT?                                  | 3.33   | 83.25 %  |
| WHETHER THE TEACHER CONDUCTS LECTURES REGULARLY?  | 3.39   | 84.75 %  |
| WHETHER THE TEACHER ENCOURAGES QUESTIONS FROM STUDENT AND PROVIDES SATISFACTORY ANSWER? | 3.18   | 79.50 %  |
| Feedback : TEST SE IT For Section : A   |        |          |
| Questions   | Rating | Rating % |
| CLASS ROOM CONTROL AND DISCIPLINE   | 4.00   | 100.00 % |
| WHETHER THE TEACHER CONDUCTS LECTURES REGULARLY?  | 4.00   | 100.00 % |

Total No Of Students : 20

# All Question Average Rating : 3.34

83.50 %

#### Staff Name : DAHANE GANESH MADHUKAR

Subject : DATA STRUCTURES AND FILES

For Section : A

Feedback : SE IT

Questions Rating Rating % CLASS ROOM CONTROL AND DISCIPLINE 3.36 84.00 % HOW DOSE THE TEACHER EXPLAIN THE SUBJECT? 2.53 63.25 % HOW IS CLARITY OF COMMUNICATION AND SPEED OF DELIVERY? 3.65 91.25 % NEATNESS AND CLARITY OF WRITING ON BLACK BOARD 3.44 86.00 % WHETHER TEACHER SOLVE OR DISCUSES UNIVERSITY QUESTION PAPER IN CLASSROOM? 3.52 88.00 % WHETHER THE TEACHER WAS WELL PREPARED FOR THE SUBJECT? 3.38 84.50 % WHETHER THE TEACHER CONDUCTS LECTURES REGULARLY? 3.65 91.25 %



| WHETHER THE TEACHER ENCOURAGES QUESTIONS FROM ST<br>SATISFACTORY ANSWER? | UDENT AND PROVIDES            | 3.36   | 84.00 %  |
|--|-------------------------------|--------|----------|
| Feedback : TEST SE IT  | For Section : A               |        |          |
| Questions  |                               | Rating | Rating % |
| CLASS ROOM CONTROL AND DISCIPLINE  |                               | 4.00   | 100.00 % |
| WHETHER THE TEACHER CONDUCTS LECTURES REGULARLY                          | ?                             | 4.00   | 100.00 % |
| Total No Of Students : 20  | All Question Average Rating : | 3.49   | 87.23 %  |

Subject : SYSTEM PROGRAMMING

Staff Name : POPHALE SHRUTI SAINATH

For Section : A

Feedback : TE IT

| Questions   | Rating   | Rating %  |
|---|----------|-----------|
| CLASS ROOM CONTROL AND DISCIPLINE   | 3.06     | 76.50 %   |
| HOW DOSE THE TEACHER EXPLAIN THE SUBJECT?   | 3.65     | 91.25 %   |
| HOW IS CLARITY OF COMMUNICATION AND SPEED OF DELIVERY?                                  | 3.26     | 81.50 %   |
| NEATNESS AND CLARITY OF WRITING ON BLACK BOARD  | 3.07     | 76.75 %   |
| WHETHER TEACHER SOLVE OR DISCUSES UNIVERSITY QUESTION PAPER IN CLASSROO                 | OM? 3.52 | 88.00 %   |
| WHETHER THE TEACHER WAS WELL PREPARED FOR THE SUBJECT?                                  | 3.27     | 81.75 %   |
| WHETHER THE TEACHER CONDUCTS LECTURES REGULARLY?  | 3.53     | 88.25 %   |
| WHETHER THE TEACHER ENCOURAGES QUESTIONS FROM STUDENT AND PROVIDES SATISFACTORY ANSWER? | 3.51     | 87.75 %   |
| Feedback : TE IT TEST For Section   | : A      | 1.1.2.1.1 |
| Questions   | Rating   | Rating %  |
| CLASS ROOM CONTROL AND DISCIPLINE   | 4.00     | 100.00 %  |
| WHETHER THE TEACHER CONDUCTS LECTURES REGULARLY?  | 4.00     | 100.00 %  |

41 Total No Of Students :

87.18 % All Question Average Rating : 3.49

### Staff Name : PUND AVINASH ARUN

Feedback : BE IT

Subject : UBIQUITOUS COMPUTING

For Section : A

| Questions  |                   | Rating | Rating % |
|--|-------------------|--------|----------|
| CLASS ROOM CONTROL AND DISCIPLINE  |                   | 3.22   | 80.50 %  |
| HOW DOSE THE TEACHER EXPLAIN THE SUBJECT?                                      |                   | 3.53   | 88.25 %  |
| HOW IS CLARITY OF COMMUNICATION AND SPEED OF DELIVERY?                         |                   | 3.54   | 88.50 %  |
| NEATNESS AND CLARITY OF WRITING ON BLACK BOARD                                 |                   | 3.48   | 87.00 %  |
| WHETHER TEACHER SOLVE OR DISCUSES UNIVERSITY QUESTION PAI                      | PER IN CLASSROOM? | 3.54   | 88.50 %  |
| WHETHER THE TEACHER WAS WELL PREPARED FOR THE SUBJECT?                         |                   | 3.66   | 91.50 %  |
| WHETHER THE TEACHER CONDUCTS LECTURES REGULARLY?                               |                   | 3.64   | 91.00 %  |
| WHETHER THE TEACHER ENCOURAGES QUESTIONS FROM STUDENT.<br>SATISFACTORY ANSWER? | AND PROVIDES      | 3.66   | 91.50 %  |
| Feedback : BE IT TEST  | For Section : A   | 1.44   |          |
| Questions  |                   | Rating | Rating % |
| CLASS ROOM CONTROL AND DISCIPLINE  |                   | 4.00   | 100.00 % |
| WHETHER THE TEACHER CONDUCTS LECTURES REGULARLY?                               |                   | 4.00   | 100.00 % |

Total No Of Students : 53 All Question Average Rating : 3.63 90.68 %

AND INTERFACING

Subject : PROCESSOR ARCHITECTURE

Staff Name : GUNJAL MONICA SHIVAJI



| Questions   | Rating | Rating %    |
|---|--------|-------------|
| CLASS ROOM CONTROL AND DISCIPLINE   | 3.58   | 89.50 %     |
| HOW DOSE THE TEACHER EXPLAIN THE SUBJECT?   | 2,68   | 67.00 %     |
| HOW IS CLARITY OF COMMUNICATION AND SPEED OF DELIVERY?                                  | 3.74   | 93.50 %     |
| NEATNESS AND CLARITY OF WRITING ON BLACK BOARD  | 3.72   | 93.00 %     |
| WHETHER TEACHER SOLVE OR DISCUSES UNIVERSITY QUESTION PAPER IN CLASSROOM?               | 3,81   | 95.25 %     |
| WHETHER THE TEACHER WAS WELL PREPARED FOR THE SUBJECT?                                  | 3.71   | 92.75 %     |
| WHETHER THE TEACHER CONDUCTS LECTURES REGULARLY?  | 3.65   | 91.25 %     |
| WHETHER THE TEACHER ENCOURAGES QUESTIONS FROM STUDENT AND PROVIDES SATISFACTORY ANSWER? | 3.54   | 88.50 %     |
| Feedback : TEST SE IT For Section : A   | 2.000  | se sat side |
| Questions   | Rating | Rating %    |
| CLASS ROOM CONTROL AND DISCIPLINE   | 4.00   | 100.00 %    |
| WHETHER THE TEACHER CONDUCTS LECTURES REGULARLY?  | 4.00   | 100.00 %    |
| Total No Of Students : 20 All Question Average Rating                                   | 3.64   | 91.08 %     |

Staff Name : GAIDHANI JYOTI PRAFUL

Feedback : TE IT

#### Subject : DATA SCIENCE AND BIG DATA ANALYTICS For Section : A

| Questions   | Rating      | Rating % |
|---|-------------|----------|
| CLASS ROOM CONTROL AND DISCIPLINE   |             | 75.00 %  |
| HOW DOSE THE TEACHER EXPLAIN THE SUBJECT?   | 3.38        | 84.50 %  |
| HOW IS CLARITY OF COMMUNICATION AND SPEED OF DELIVERY?                                  | 3.21        | 80.25 %  |
| NEATNESS AND CLARITY OF WRITING ON BLACK BOARD  | 3.11        | 77.75 %  |
| WHETHER TEACHER SOLVE OR DISCUSES UNIVERSITY QUESTION PAPER IN CLASS                    | SROOM? 3.17 | 79.25 %  |
| WHETHER THE TEACHER WAS WELL PREPARED FOR THE SUBJECT?                                  | 3.27        | 81.75 %  |
| WHETHER THE TEACHER CONDUCTS LECTURES REGULARLY?  | 3.26        | 81.50 %  |
| WHETHER THE TEACHER ENCOURAGES QUESTIONS FROM STUDENT AND PROVIDES SATISFACTORY ANSWER? |             | 84.75 %  |
| Feedback : TE IT TEST For Sec   | tion : A    |          |
| Questions   | Rating      | Rating % |
| CLASS ROOM CONTROL AND DISCIPLINE   | 4.00        | 100.00 % |
| WHETHER THE TEACHER CONDUCTS LECTURES REGULARLY?  |             | 100.00 % |

Total No Of Students : 41

All Question Average Rating : 3.38

G )]\_

84.48 %

### Staff Name : GAYAKE PRATIBHA SHASHIKANT

Subject : FOUNDATIONS OF COMPUTER NETWORK For Section : A

Feedback : SE IT

| Questions   | Rating | Rating % |
|---|--------|----------|
| CLASS ROOM CONTROL AND DISCIPLINE   | 3.42   | 85.50 %  |
| HOW DOSE THE TEACHER EXPLAIN THE SUBJECT?                                 | 2.55   | 63.75 %  |
| HOW IS CLARITY OF COMMUNICATION AND SPEED OF DELIVERY?                    | 3.52   | 88.00 %  |
| NEATNESS AND CLARITY OF WRITING ON BLACK BOARD                            | 3.44   | 86.00 %  |
| WHETHER TEACHER SOLVE OR DISCUSES UNIVERSITY QUESTION PAPER IN CLASSROOM? | 3.38   | 84.50 %  |
| WHETHER THE TEACHER WAS WELL PREPARED FOR THE SUBJECT?                    | 3.24   | 81.00 %  |
| WHETHER THE TEACHER CONDUCTS LECTURES REGULARLY?                          | 3.52   | 88.00 %  |
|   |        |          |

| WHETHER THE TEACHER ENCOURAGES QUESTIONS FROM STUDENT AND PROVIDES<br>SATISFACTORY ANSWER? | 3.18   | 79.50 %           |
|--|--------|-------------------|
| Feedback : TEST SE IT For Section : A  |        |                   |
| Questions  | Rating | Rating %          |
| CLASS ROOM CONTROL AND DISCIPLINE  | 4.00   | 100.00 %          |
| WHETHER THE TEACHER CONDUCTS LECTURES REGULARLY?   | 4.00   | 100.00 %          |
| Feedback : TE IT For Section : A   |        |                   |
| Questions  | Rating | Rating %          |
| CLASS ROOM CONTROL AND DISCIPLINE  | 2.58   | 64.50 %           |
| HOW DOSE THE TEACHER EXPLAIN THE SUBJECT?  | 2.84   | 71.00 %           |
| HOW IS CLARITY OF COMMUNICATION AND SPEED OF DELIVERY?                                     | 2.66   | 66.50 %           |
| NEATNESS AND CLARITY OF WRITING ON BLACK BOARD   | 3.20   | 80.00 %           |
| WHETHER TEACHER SOLVE OR DISCUSES UNIVERSITY QUESTION PAPER IN CLASSROOM?                  | 3.10   | 77.50 %           |
| WHETHER THE TEACHER WAS WELL PREPARED FOR THE SUBJECT?                                     | 2.90   | 72.50 %           |
| WHETHER THE TEACHER CONDUCTS LECTURES REGULARLY?   | 3.09   | 77.25 %           |
| WHETHER THE TEACHER ENCOURAGES QUESTIONS FROM STUDENT AND PROVIDES<br>SATISFACTORY ANSWER? | 3.05   | 76.25 %           |
| Feedback : TE IT TEST For Section : A  |        |                   |
| Questions  | Rating | Rating %          |
| Questions  | 4.00   | 100.00 %          |
| CLASS ROOM CONTROL AND DISCIPLINE  | 4.00   | N 200 COURSESCOME |

Staff Name : JAGTAP POONAM MAHADEV

Subject : ENGG MATHSIII

Feedback : SE IT

For Section : A

| Questions   | Rating | Rating % |
|---|--------|----------|
| CLASS ROOM CONTROL AND DISCIPLINE   |        | 84.00 %  |
| HOW DOSE THE TEACHER EXPLAIN THE SUBJECT?   | 2.53   | 63.25 %  |
| HOW IS CLARITY OF COMMUNICATION AND SPEED OF DELIVERY?                                  | 3.30   | 82.50 %  |
| NEATNESS AND CLARITY OF WRITING ON BLACK BOARD  | 3.28   | 82.00 %  |
| WHETHER TEACHER SOLVE OR DISCUSES UNIVERSITY QUESTION PAPER IN CLASSROOM?               | 3.48   | 87.00 %  |
| WHETHER THE TEACHER WAS WELL PREPARED FOR THE SUBJECT?                                  | 3.33   | 83.25 %  |
| WHETHER THE TEACHER CONDUCTS LECTURES REGULARLY?  | 3.52   | 88.00 %  |
| WHETHER THE TEACHER ENCOURAGES QUESTIONS FROM STUDENT AND PROVIDES SATISFACTORY ANSWER? | 3.21   | 80.25 %  |
| Feedback : TEST SE IT For Section : A   |        |          |
| Questions   | Rating | Rating % |
| CLASS ROOM CONTROL AND DISCIPLINE   |        | 100.00 % |
| WHETHER THE TEACHER CONDUCTS LECTURES REGULARLY?  | 4.00   | 100.00 % |
| Total No Of Students : 20 All Question Average Rating                                   | : 3.40 | 85.03 %  |

#### Staff Name : KHUBCHANDANI JYOTI ASHOK

Feedback : SE E&TC

### Subject : PSD For Section : A

Rating Rating % Questions 2.75 68.75 % CLASS ROOM CONTROL AND DISCIPLINE ACAD-R-14 Rev-00 Date-15/06/2017

| HOW DOSE THE TEACHER EXPLAIN THE SUBJECT?   | 2.67 | 66.75 % |
|---|------|---------|
| HOW IS CLARITY OF COMMUNICATION AND SPEED OF DELIVERY?                                  | 2.75 | 68.75 % |
| NEATNESS AND CLARITY OF WRITING ON BLACK BOARD  | 2.57 | 64.25 % |
| WHETHER TEACHER SOLVE OR DISCUSES UNIVERSITY QUESTION PAPER IN CLASSROOM?               | 2.92 | 73.00 % |
| WHETHER THE TEACHER WAS WELL PREPARED FOR THE SUBJECT?                                  | 3.27 | 81.75 % |
| WHETHER THE TEACHER CONDUCTS LECTURES REGULARLY?  | 3.15 | 78.75 % |
| WHETHER THE TEACHER ENCOURAGES QUESTIONS FROM STUDENT AND PROVIDES SATISFACTORY ANSWER? | 2.92 | 73.00 % |

All Question Average Rating : 2.88

71.88 %

#### Staff Name : MANCHARKAR ARUNA ABHIJEET

Feedback : TEST 7

Subject : ENGINEERING PHYSICS

For Section : B

ENGINEERING

For Section : B

| Questions   | Rating | Rating % |
|---|--------|----------|
| CLASS ROOM CONTROL AND DISCIPLINE   | 1.00   | 25.00 %  |
| NEATNESS AND CLARITY OF WRITING ON BLACK BOARD                            | 1.00   | 25.00 %  |
| WHETHER TEACHER SOLVE OR DISCUSES UNIVERSITY QUESTION PAPER IN CLASSROOM? | 2.50   | 62.50 %  |
| WHETHER THE TEACHER CONDUCTS LECTURES REGULARLY?                          | 2.50   | 62.50 %  |

Total No Of Students : 1

All Question Average Rating : 1.75 43.75 %

Subject : BASIC MECHANICAL

Staff Name : KANDAKE RAHUL ASHOK

Feedback : TEST 7

#### Rating Questions Rating % CLASS ROOM CONTROL AND DISCIPLINE 1.00 25.00 % NEATNESS AND CLARITY OF WRITING ON BLACK BOARD 1.00 25.00 % WHETHER TEACHER SOLVE OR DISCUSES UNIVERSITY QUESTION PAPER IN CLASSROOM? 2.50 62.50 % WHETHER THE TEACHER CONDUCTS LECTURES REGULARLY? 2.50 62.50 % Feedback : TE MECH For Section : A Questions Rating Rating % CLASS ROOM CONTROL AND DISCIPLINE 4.00 100.00 % HOW DOSE THE TEACHER EXPLAIN THE SUBJECT? 3.00 75.00 % HOW IS CLARITY OF COMMUNICATION AND SPEED OF DELIVERY? 4.00 100.00 % NEATNESS AND CLARITY OF WRITING ON BLACK BOARD 1.00 25.00 % WHETHER TEACHER SOLVE OR DISCUSES UNIVERSITY QUESTION PAPER IN CLASSROOM? 1.00 25.00 % WHETHER THE TEACHER WAS WELL PREPARED FOR THE SUBJECT? 4.00 100.00 % WHETHER THE TEACHER CONDUCTS LECTURES REGULARLY? 4.00 100.00 % WHETHER THE TEACHER ENCOURAGES QUESTIONS FROM STUDENT AND PROVIDES 25.00 % 1.00 SATISFACTORY ANSWER?

#### Total No Of Students :

All Question Average Rating : 2.42

60.42 %


#### Staff Name : MANE ARCHANA RAJENDRA

1

#### Feedback : BE E&TC

Subject : BROADBAND COMMUNICATION SYSTEMS For Section : A

QuestionsRating %CLASS ROOM CONTROL AND DISCIPLINE1.7142.75 %HOW DOSE THE TEACHER EXPLAIN THE SUBJECT?2.1052.50 %HOW IS CLARITY OF COMMUNICATION AND SPEED OF DELIVERY?2.0050.00 %NEATNESS AND CLARITY OF WRITING ON BLACK BOARD1.9047.50 %





| WHETHER TEACHER SOLVE OR DISCUSES UNIVERSITY QUESTION PAPER IN CLASSROOM?                  | 2.38   | 59.50 %  |
|--|--------|----------|
| WHETHER THE TEACHER WAS WELL PREPARED FOR THE SUBJECT?                                     |        | 48.00 %  |
| WHETHER THE TEACHER CONDUCTS LECTURES REGULARLY?   | 2.24   | 56.00 %  |
| WHETHER THE TEACHER ENCOURAGES QUESTIONS FROM STUDENT AND PROVIDES<br>SATISFACTORY ANSWER? |        | 58.50 %  |
| Feedback : BE E&TC For Section : B   |        | Care by  |
| Questions  | Rating | Rating % |
| CLASS ROOM CONTROL AND DISCIPLINE  | 2.63   | 65.75 %  |
| HOW DOSE THE TEACHER EXPLAIN THE SUBJECT?  | 3.28   | 82.00 %  |
| HOW IS CLARITY OF COMMUNICATION AND SPEED OF DELIVERY?                                     | 2.77   | 69.25 %  |
| NEATNESS AND CLARITY OF WRITING ON BLACK BOARD   |        | 76.00 %  |
| WHETHER TEACHER SOLVE OR DISCUSES UNIVERSITY QUESTION PAPER IN CLASSROOM?                  | 3.04   | 76.00 %  |
| WHETHER THE TEACHER WAS WELL PREPARED FOR THE SUBJECT?                                     | 3.17   | 79.25 %  |
| WHETHER THE TEACHER CONDUCTS LECTURES REGULARLY?   |        | 80.25 %  |
| WHETHER THE TEACHER ENCOURAGES QUESTIONS FROM STUDENT AND PROVIDES SATISFACTORY ANSWER?    | 3.16   | 79.00 %  |
|  | 0.50   | C2 00 0/ |

All Question Average Rating : 2.56

63.89 %

Staff Name : GHORPADE DATTATRAY SOPAN

Feedback : BE MECH

Subject : MECHANICAL SYSTEM DESIGN For Section : A

| Questions  | Rating                               | Rating %                                    |
|--|--------------------------------------|---|
| CLASS ROOM CONTROL AND DISCIPLINE  | 4.00                                 | 100.00 %                                    |
| HOW DOSE THE TEACHER EXPLAIN THE SUBJECT?  | 4.00                                 | 100.00 %                                    |
| HOW IS CLARITY OF COMMUNICATION AND SPEED OF DELIVERY?   | 4.00                                 | 100.00 %                                    |
| NEATNESS AND CLARITY OF WRITING ON BLACK BOARD   | 4.00                                 | 100.00 %                                    |
| WHETHER TEACHER SOLVE OR DISCUSES UNIVERSITY QUESTION PAPER IN CLASSROOM?  | 4.00                                 | 100.00 %                                    |
| WHETHER THE TEACHER WAS WELL PREPARED FOR THE SUBJECT?   | 4.00                                 | 100.00 %                                    |
| WHETHER THE TEACHER CONDUCTS LECTURES REGULARLY?   | 4.00                                 | 100.00 %                                    |
| WHETHER THE TEACHER ENCOURAGES QUESTIONS FROM STUDENT AND PROVIDES   | 4.00                                 | 100.00 %                                    |
| SATISFACTORY ANSWER? Feedback : BE MECH For Section : B  |                                      |   |
|  | Rating                               | Rating %                                    |
| Feedback : BE MECH For Section : B   | Rating<br>4.00                       | <b>Rating %</b><br>100.00 %                 |
| Feedback : BE MECH For Section : B Questions   | 101000                               |   |
| Feedback : BE MECH     For Section : B       Questions       CLASS ROOM CONTROL AND DISCIPLINE   | 4.00                                 | 100.00 %                                    |
| Feedback : BE MECH       For Section : B         Questions         Questions         CLASS ROOM CONTROL AND DISCIPLINE         HOW DOSE THE TEACHER EXPLAIN THE SUBJECT? | 4.00<br>3.00                         | 100.00 %<br>75.00 %                         |
| Feedback : BE MECH     For Section : B       Questions       CLASS ROOM CONTROL AND DISCIPLINE       HOW DOSE THE TEACHER EXPLAIN THE SUBJECT?                           | 4.00<br>3.00<br>4.00                 | 100.00 %<br>75.00 %<br>100.00 %             |
| Feedback : BE MECH       For Section : B         Questions       Class Room Control and DISCIPLINE         HOW DOSE THE TEACHER EXPLAIN THE SUBJECT?                     | 4.00<br>3.00<br>4.00<br>4.00         | 100.00 %<br>75.00 %<br>100.00 %<br>100.00 % |
| Feedback : BE MECH       For Section : B         Questions       Class Room Control and Discipline         HOW DOSE THE TEACHER EXPLAIN THE SUBJECT?                     | 4.00<br>3.00<br>4.00<br>4.00<br>4.00 | 100.00 %<br>75.00 %<br>100.00 %<br>100.00 % |

Total No Of Students : 1 All Question Average Rating : 3.94 98.44 %

## Staff Name : ANDHALE SHEETAL ANNASAHEB Feedback : TE CIVIL

Subject : ADVANCE SURVEYING

For Section : A

Patil

| Questions                         | Rating     | Rating % |
|-----------------------------------|------------|----------|
| CLASS ROOM CONTROL AND DISCIPLINE | 3.69       | 92.25 %  |
| FOR A IDI                         | - <u>6</u> |          |

3.00 All Question Average Rating :

74.97 %

### Staff Name : VIKHE ASHWINI VIJAY Feedback : SE E&TC

Subject : SIGNALS AND SYSTEMS

For Section : A

| Questions   |      | Rating % |
|---|------|----------|
| CLASS ROOM CONTROL AND DISCIPLINE   | 1.83 | 45.75 %  |
| HOW DOSE THE TEACHER EXPLAIN THE SUBJECT?   | 2.25 | 56.25 %  |
| HOW IS CLARITY OF COMMUNICATION AND SPEED OF DELIVERY?                                  | 2.25 | 56.25 %  |
| NEATNESS AND CLARITY OF WRITING ON BLACK BOARD  | 2.29 | 57.25 %  |
| WHETHER TEACHER SOLVE OR DISCUSES UNIVERSITY QUESTION PAPER IN CLASSROOM?               | 1.58 | 39.50 %  |
| WHETHER THE TEACHER WAS WELL PREPARED FOR THE SUBJECT?                                  | 2.45 | 61.25 %  |
| WHETHER THE TEACHER CONDUCTS LECTURES REGULARLY?  | 3.08 | 77.00 %  |
| WHETHER THE TEACHER ENCOURAGES QUESTIONS FROM STUDENT AND PROVIDES SATISFACTORY ANSWER? | 2.08 | 52.00 %  |

#### Total No Of Students : 11

#### All Question Average Rating : 2.23

For Section : B

55.66 %

#### Staff Name : VIDHATA FRANCIS PETER

1

Subject : ENGINEERING PHYSICS

Feedback : TEST 7

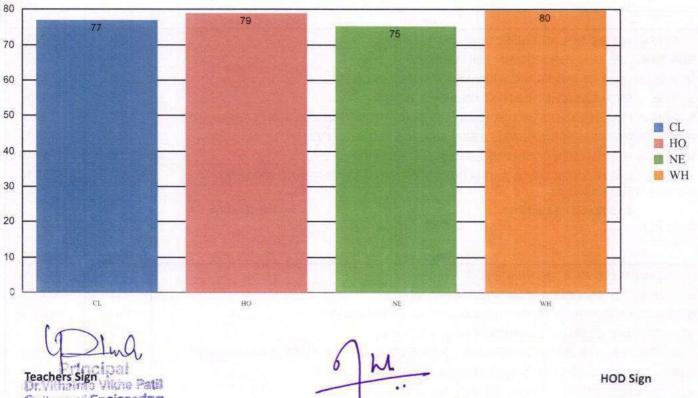
Questions Rating Rating % 1.00 25.00 % CLASS ROOM CONTROL AND DISCIPLINE 25.00 % NEATNESS AND CLARITY OF WRITING ON BLACK BOARD 1.00 WHETHER TEACHER SOLVE OR DISCUSES UNIVERSITY QUESTION PAPER IN CLASSROOM? 2.50 62.50 % WHETHER THE TEACHER CONDUCTS LECTURES REGULARLY? 2.50 62.50 %

**Total No Of Students :** 

All Question Average Rating :

43.75 %

1.75



College of Engineering

Ahmednagar

Dy. Director (Tech.)

Dr. Vithalrao Vikhe Patil Foundation Vadgaon Gupta (Vilad Ghat), Ahmedhagar

ACAD-R-14 Rev-00 Date-15/06/2017 Page 30 of 30

# DR. VITHALRAO VIKHE PATIL COLLEGE OF ENGINEERING PO MIDC, VILAD GHAT, AHMEDNAGAR - 414111

### FEEDBACK RATING REPORT

ACA Year: 2017-2018 Course : B.E. Branch: CIVIL FEEDBACK : <u>SECIVIL-SEM-3-2017-18</u>

#### DATE : 8/6/2022 Institute : PDVVP Year : 2ND YR Semister : 3RD SEM

| on Subj>>   | BUILDING TECHN         | ENGINEERING MA         | GEOTECHNICAL           | STRENGTH OF M          | SURVEYING              |
|---|------------------------|------------------------|------------------------|------------------------|------------------------|
|   | MATERIALS              | 3                      |                        |                        |                        |
| ¥   | MULIK NANA             | DEVKHILE               | KHANKE                 | PATHARE DIPAK          | JAMALE ANJALI          |
|   | MAHADEV                | SUDAM DADA             | VENUSHREE              | SANJAY                 | HARISHCHANDR           |
| CLASS ROOM CONTROL AND DISCIPLINE   | 2.97                   | 3.82                   | 3.58                   | 3.85                   | 3.33                   |
| HOW DOSE THE TEACHER EXPLAIN THE SUBJECT?   | 3.32                   | 3.41                   | 3.59                   | 3.85                   | 3.44                   |
| HOW IS CLARITY OF COMMUNICATION AND SPEED<br>OF DELIVERY?                                     | 3.03                   | 3.56                   | 3.56                   | 3.78                   | 3.17                   |
| NEATNESS AND CLARITY OF WRITING ON BLACK<br>BOARD   | 2.91                   | 3.61                   | 3.36                   | 3.82                   | 3.58                   |
| WHETHER TEACHER SOLVE OR DISCUSES<br>UNIVERSITY QUESTION PAPER IN CLASSROOM?                  | 3.18                   | 3.11                   | 3.37                   | 3.66                   | 3.03                   |
| WHETHER THE TEACHER WAS WELL PREPARED<br>FOR THE SUBJECT?                                     | 3.33                   | 3.50                   | 3.56                   | 3.83                   | 3.47                   |
| WHETHER THE TEACHER CONDUCTS LECTURES<br>REGULARLY?   | 3.91                   | 3.91                   | 4.00                   | 4.00                   | 3.94                   |
| WHETHER THE TEACHER ENCOURAGES QUESTIONS<br>FROM STUDENT AND PROVIDES SATISFACTORY<br>ANSWER? | 3.50                   | 3.24                   | 3.53                   | 3.68                   | 3.26                   |
| Total   | Avg.3.27<br>Avg %81.72 | Avg.3.52<br>Avg %88.00 | Avg.3.57<br>Avg %89.22 | Avg.3.81<br>Avg %95.22 | Avg.3.40<br>Avg %85.06 |

Total Students : 33-33.00

ACA Year: 2017-2018 Course : B.E. Branch: CIVIL FEEDBACK : <u>CIVIL 2ND YR</u> Institute : PDVVP Year : 2ND YR Semister : 4THSEM

| g Subj>>  | ARCHITECTURAL   | PLANNING AND | CONCRETE TECHNOLOGY |         | ENGINEERING G |
|---|-----------------|--------------|---------------------|---------|---------------|
| o Subj>>  | DESIGN OF BUILD | INGS         |                     |         |               |
|   | JAMALE ANJALI   | RAUT         | KULKARNI            | LANGHE  | SHIRKE ANKUSH |
| <b>V</b>  | HARISHCHANDR    | NAVANATH     | VENKATESH           | KALURAM | JAGANNATH     |
| CLASS ROOM CONTROL AND DISCIPLINE                         |                 |              |                     |         |               |
|   | 3.08            | 3.22         | 2.49                | 3.73    | 3.34          |
| HOW DOSE THE TEACHER EXPLAIN THE SUBJECT?                 | 3.09            | 3.55         | 2.76                | 3.64    | 3.55          |
| HOW IS CLARITY OF COMMUNICATION AND SPEED<br>OF DELIVERY? | 2.90            | 3.39         | 2.72                | 3.13    | 3.36          |
| NEATNESS AND CLARITY OF WRITING ON BLACK<br>BOARD         | 3.14            | 3.50         | 2.75                | 3.53    | 3.64          |





0

| FLUID MECHANICS I |            | STRUCTURAL ANALYSIS-I |         |  |
|-------------------|------------|-----------------------|---------|--|
| LANGHE            | MULIK NANA | KHANKE                | SHIRKE  |  |
| KALURAM           | MAHADEV    | VENUSHREE             | ANIRUDH |  |
| 3.72              | 3.04       | 2.78                  | 3.41    |  |
| 3.86              | 3.24       | 2.97                  | 3.55    |  |
| 3.71              | 2.87       | 3.04                  | 3.21    |  |
| 3.50              | 3.14       | 3.11                  | 3.48    |  |





|  | ARCHITECTURAL PLANNING AND<br>DESIGN OF BUILDINGS |            | CONCRETE TECHNOLOGY |            | ENGINEERING GE |
|--|---|------------|---------------------|------------|----------------|
|  | JAMALE ANJALI                                     | RAUT       | KULKARNI            | LANGHE     | SHIRKE ANKUSH  |
|  | HARISHCHANDR                                      | NAVANATH   | VENKATESH           | KALURAM    | JAGANNATH      |
| WHETHER TEACHER SOLVE OR DISCUSES        | 0.04  |            | 0.00                | 2.44       | 0.50           |
| UNIVERSITY QUESTION PAPER IN CLASSROOM?  | 3.31  | 3.50       | 2.80                | 3.44       | 3.59           |
| WHETHER THE TEACHER WAS WELL PREPARED    |   |            |                     |            |                |
| FOR THE SUBJECT?                         | 3.05  | 3.20       | 2.72                | 3.58       | 3.40           |
| WHETHER THE TEACHER CONDUCTS LECTURES    |   |            |                     |            |                |
| REGULARLY?                               | 3.40  | 3.43       | 2.80                | 3.52       | 3.54           |
| WHETHER THE TEACHER ENCOURAGES QUESTIONS |   |            |                     |            |                |
| FROM STUDENT AND PROVIDES SATISFACTORY   | 2.70  | 3.32       | 2.54                | 2.94       | 3.40           |
| ANSWER?                                  |   |            |                     |            |                |
| Total                                    | Avg.3.08  | Avg.3.39   | Avg.2.69            | Avg.3.44   | Avg.3.48       |
|  | Avg %77.09  | Avg %84.72 | Avg %67.36          | Avg %85.97 | Avg %86.94     |

Total Students : 35-24.00

ACA Year: 2017-2018 Course : B.E. Branch: CIVIL FEEDBACK : <u>TE CIVIL-SEM-5-2017-18</u> Institute : PDVVP Year : 3RD YR Semister : 5THSEM

| o Subj>>  | FLUID MECHANICS II     |                        | HYDROLOGY AND WATER RESOURCES<br>ENGINEERING |                        |                        |  |
|---|------------------------|------------------------|--|------------------------|------------------------|--|
| V<br>V  | AYAN<br>ASIMKUMAR      | LANGHE<br>KALURAM      | BHANDARI<br>PIYUSH                           | HAKE SANDEEP<br>LAXMAN | LANGHE<br>KALURAM      |  |
| CLASS ROOM CONTROL AND DISCIPLINE   | 3.32                   | 2.36                   | 3.25   | 3.09                   | 1.82                   |  |
| HOW DOSE THE TEACHER EXPLAIN THE SUBJECT?   | 3.32                   | 2.18                   | 3.47   | 2.91                   | 1.64                   |  |
| HOW IS CLARITY OF COMMUNICATION AND SPEED<br>OF DELIVERY?                                     | 3.63                   | 2.28                   | 3.55   | 3.47                   | 1.61                   |  |
| NEATNESS AND CLARITY OF WRITING ON BLACK<br>BOARD   | 3.45                   | 2.34                   | 3.48   | 3.10                   | 1.73                   |  |
| WHETHER TEACHER SOLVE OR DISCUSES<br>UNIVERSITY QUESTION PAPER IN CLASSROOM?                  | 3.37                   | 2.59                   | 3.66   | 3.05                   | 1.63                   |  |
| WHETHER THE TEACHER WAS WELL PREPARED<br>FOR THE SUBJECT?                                     | 3.75                   | 2.16                   | 3.57   | 3.40                   | 1.58                   |  |
| WHETHER THE TEACHER CONDUCTS LECTURES<br>REGULARLY?   | 3.45                   | 2.59                   | 3.64   | 3.50                   | 1.73                   |  |
| WHETHER THE TEACHER ENCOURAGES QUESTIONS<br>FROM STUDENT AND PROVIDES SATISFACTORY<br>ANSWER? | 3.55                   | 2.34                   | 3.62   | 3.30                   | 1.68                   |  |
| Total   | Avg.3.48<br>Avg %87.00 | Avg.2.35<br>Avg %58.81 | Avg.3.53<br>Avg %88.25                       | Avg.3.23<br>Avg %80.69 | Avg.1.68<br>Avg %41.94 |  |

Total Students : 35-18.00



| FLUID MECHANICS I      |                        | STRUCTURAL ANALYSIS-I  |                        |  |
|------------------------|------------------------|------------------------|------------------------|--|
| LANGHE                 | MULIK NANA             | KHANKE                 | SHIRKE                 |  |
| KALURAM                | MAHADEV                | VENUSHREE              | ANIRUDH                |  |
| 3.74                   | 3.27                   | 2.94                   | 3.60                   |  |
| 3.56                   | 3.00                   | 3.00                   | 3.14                   |  |
| 3.62                   | 3.50                   | 3.54                   | 3.64                   |  |
| 3.48                   | 2.72                   | 2.80                   | 3.13                   |  |
| Avg.3.65<br>Avg %91.22 | Avg.3.10<br>Avg %77.44 | Avg.3.02<br>Avg %75.56 | Avg.3.39<br>Avg %84.86 |  |

| INFRASTRUCTUR          | RASTRUCTURE ENGINEERING STRUCTURAL ANALYSIS II |                         | ALYSIS II              | STRUCTURAL DESIGN I     |                        |
|------------------------|--|-------------------------|------------------------|-------------------------|------------------------|
| KULKARNI<br>VENKATESH  | RAUT<br>NAVANATH                               | CHAVAN<br>PRASHANT ANIL | DAULE<br>SHASHIR       | BHALERAO<br>AARTI UMESH | KAWADE<br>URMILA       |
| 2.86                   | 3.36   | 3.55                    | 3.00                   | 3.50                    | 3.36                   |
| 2.50                   | 3.53   | 3.41                    | 2.78                   | 3.23                    | 3.56                   |
| 2.63                   | 3.45   | 3.68                    | 2.97                   | 3.63                    | 3.68                   |
| 2.70                   | 3.52   | 3.55                    | 3.45                   | 3.50                    | 3.55                   |
| 2.79                   | 3.69   | 3.47                    | 2.90                   | 3.53                    | 3.72                   |
| 3.10                   | 3.53   | 3.85                    | 3.30                   | 3.75                    | 3.63                   |
| 3.23                   | 3.55   | 3.55                    | 3.36                   | 3.50                    | 3.61                   |
| 3.05                   | 3.76   | 3.55                    | 3.00                   | 3.40                    | 3.72                   |
| Avg.2.86<br>Avg %71.44 | Avg.3.55<br>Avg %88.72                         | Avg.3.58<br>Avg %89.41  | Avg.3.10<br>Avg %77.38 | Avg.3.51<br>Avg %87.63  | Avg.3.60<br>Avg %90.09 |



Principal Dr Vithaliae Vikhe Patil College of Engineering Ahmednagar

#### ACA Year: 2017-2018 Course : B.E. Branch: CIVIL FEEDBACK : <u>CIVIL 3RD YR</u>

#### Institute : PDVVP Year : 3RD YR Semister : 6T HSEM

| ອິ<br>Ø Subj>>  | ADVANCE SURVE          | ADVANCE SURVE FOUNDATION ENGINEERING |                        | PROJECT MANAGEMENT AND<br>ENGINEERING ECONOMICS |                        |
|---|------------------------|--------------------------------------|------------------------|---|------------------------|
| ↓<br>V  | CHAVAN                 | ASAVA SURAJ                          | RAUT                   | GUNJAL  | PATHARE DIPAK          |
|   | PRASHANT ANIL          | LAXMINARAYA                          | NAVANATH               | MANDAR  | SANJAY                 |
| CLASS ROOM CONTROL AND DISCIPLINE   | 3.35                   | 3.33                                 | 3.02                   | 3.42  | 3.25                   |
| HOW DOSE THE TEACHER EXPLAIN THE SUBJECT?   | 3.32                   | 3.14                                 | 3.07                   | 3.19  | 3.19                   |
| HOW IS CLARITY OF COMMUNICATION AND SPEED<br>OF DELIVERY?                                     | 3.47                   | 3.31                                 | 3.11                   | 3.25  | 3.36                   |
| NEATNESS AND CLARITY OF WRITING ON BLACK<br>BOARD   | 3.12                   | 2.98                                 | 2.82                   | 3.11  | 3.12                   |
| WHETHER TEACHER SOLVE OR DISCUSES<br>UNIVERSITY QUESTION PAPER IN CLASSROOM?                  | 3.52                   | 3.32                                 | 3.13                   | 3.43  | 3.38                   |
| WHETHER THE TEACHER WAS WELL PREPARED<br>FOR THE SUBJECT?                                     | 3.48                   | 3.31                                 | 3.15                   | 3.42  | 3.42                   |
| WHETHER THE TEACHER CONDUCTS LECTURES<br>REGULARLY?   | 3.52                   | 3.51                                 | 2.98                   | 3.54  | 3.16                   |
| WHETHER THE TEACHER ENCOURAGES QUESTIONS<br>FROM STUDENT AND PROVIDES SATISFACTORY<br>ANSWER? | 3.45                   | 3.29                                 | 3.15                   | 3.50  | 3.31                   |
| Total   | Avg.3.40<br>Avg %85.05 | Avg.3.27<br>Avg %81.84               | Avg.3.05<br>Avg %76.34 | Avg.3.36<br>Avg %83.94                          | Avg.3.27<br>Avg %81.84 |

Total Students : 48-46.00

ACA Year: 2017-2018 Course : B.E. Branch: CIVIL FEEDBACK : <u>BE CIVIL-SEM-7-2017-18</u> Institute : PDVVP

Year : 4TH YR Semister : 7TH SEM

| Que         | Subj>>                          | ENVIRONMENTAL STRUCTURAL DE TRANSPOR |         |             |
|-------------|---------------------------------|--------------------------------------|---------|-------------|
| ð           | ð Subj>>                        |                                      |         | ENGINEERING |
| ,           |                                 | KULKARNI                             | SHIRKE  | KANAWADE    |
| <b>v</b>    |                                 | VENKATESH                            | ANIRUDH | BHIMAJI     |
| CLASS ROOM  | I CONTROL AND DISCIPLINE        |                                      |         |             |
|             |                                 | 2.08                                 | 3.46    | 2.69        |
|             |                                 |                                      |         |             |
| HOW DOSE T  | HE TEACHER EXPLAIN THE SUBJECT? |                                      |         |             |
|             |                                 | 2.00                                 | 3.07    | 2.21        |
|             |                                 |                                      |         |             |
| HOW IS CLAF | RITY OF COMMUNICATION AND SPEED |                                      |         |             |
| OF DELIVER  | <u>(</u> ?                      | 2.13                                 | 3.06    | 2.63        |
|             |                                 |                                      |         |             |
|             |                                 |                                      |         |             |
|             | ND CLARITY OF WRITING ON BLACK  |                                      |         | 0.57        |
| BOARD       |                                 | 2.36                                 | 3.29    | 2.57        |
|             |                                 |                                      |         |             |
| WHETHER TE  | EACHER SOLVE OR DISCUSES        |                                      |         |             |
| UNIVERSITY  | QUESTION PAPER IN CLASSROOM?    | 2.07                                 | 3.36    | 2.43        |
|             |                                 |                                      |         |             |



| STRUCTURAL DESIGN II |              |  |  |  |
|----------------------|--------------|--|--|--|
| AYAN                 | HAKE SANDEEP |  |  |  |
| ASIMKUMAR            | LAXMAN       |  |  |  |
| 3.19                 | 3.13         |  |  |  |
| 3.06                 | 3.15         |  |  |  |
| 3.22                 | 3.32         |  |  |  |
| 2.93                 | 2.86         |  |  |  |
| 3.22                 | 3.35         |  |  |  |
| 3.19                 | 3.35         |  |  |  |
| 3.22                 | 3.24         |  |  |  |
| 3.15                 | 3.21         |  |  |  |
| Avg.3.15             | Avg.3.20     |  |  |  |
| Avg %78.69           | Avg %80.03   |  |  |  |



Principal Dr Vithairao Vikhe Patili College of Engineering Ahmednagar

|  | ENVIRONMENTAL  | STRUCTURAL DE | TRANSPORTATIO |
|--|----------------|---------------|---------------|
|  | ENGINEERING II |               | ENGINEERING   |
|  | KULKARNI       | SHIRKE        | KANAWADE      |
|  | VENKATESH      | ANIRUDH       | BHIMAJI       |
| WHETHER THE TEACHER WAS WELL PREPARED    |                |               |               |
| FOR THE SUBJECT?                         | 2.29           | 3.29          | 2.50          |
|  |                |               |               |
| WHETHER THE TEACHER CONDUCTS LECTURES    |                |               |               |
| REGULARLY?                               | 2.85           | 3.69          | 3.08          |
|  |                |               |               |
| WHETHER THE TEACHER ENCOURAGES QUESTIONS |                |               |               |
| FROM STUDENT AND PROVIDES SATISFACTORY   | 2.21           | 3.14          | 2.21          |
| ANSWER?                                  |                |               |               |
| Total                                    |                |               |               |
|  | Avg.2.25       | Avg.3.30      | Avg.2.54      |
|  | Avg %56.22     | Avg %82.38    | Avg %63.50    |

Total Students : 48-12.00

ACA Year: 2017-2018 Course : B.E. Branch: E. AND T.C. FEEDBACK : <u>SE E&TC-SEM-3-2017-18</u>

Institute : PDVVP Year : 2ND YR Semister : 3RD SEM

| en Subj>>   | DATA STRUCTUR             | DIGITAL CIRCUITS       | DIGITAL ELECTR         | ELECTRICAL MAC            | ELECTRONIC CIF         |
|---|---------------------------|------------------------|------------------------|---------------------------|------------------------|
| *   | AVHAD MANOJ<br>BHAGAWANRA | MAGAR<br>SATYAWATI     | DESHPANDE<br>NILKANTH  | GHOLAP SWATI<br>BALASAHEB | KALE<br>VAISHNAW       |
| CLASS ROOM CONTROL AND DISCIPLINE   | 2.90                      | 2.58                   | 2.84                   | 2.32                      | 2.71                   |
| HOW DOSE THE TEACHER EXPLAIN THE SUBJECT?   | 3.36                      | 3.00                   | 3.00                   | 2.08                      | 3.12                   |
| HOW IS CLARITY OF COMMUNICATION AND SPEED<br>OF DELIVERY?                                     | 3.00                      | 2.53                   | 2.68                   | 2.21                      | 2.74                   |
| NEATNESS AND CLARITY OF WRITING ON BLACK<br>BOARD   | 3.38                      | 2.84                   | 2.81                   | 2.50                      | 2.78                   |
| WHETHER TEACHER SOLVE OR DISCUSES<br>UNIVERSITY QUESTION PAPER IN CLASSROOM?                  | 3.15                      | 3.27                   | 3.12                   | 2.15                      | 3.38                   |
| WHETHER THE TEACHER WAS WELL PREPARED<br>FOR THE SUBJECT?                                     | 3.27                      | 2.87                   | 2.90                   | 2.17                      | 3.07                   |
| WHETHER THE TEACHER CONDUCTS LECTURES<br>REGULARLY?   | 3.61                      | 3.61                   | 3.50                   | 2.75                      | 3.54                   |
| WHETHER THE TEACHER ENCOURAGES QUESTIONS<br>FROM STUDENT AND PROVIDES SATISFACTORY<br>ANSWER? | 3.31                      | 3.07                   | 2.93                   | 2.17                      | 2.97                   |
| Total   | Avg.3.25<br>Avg %81.19    | Avg.2.97<br>Avg %74.28 | Avg.2.97<br>Avg %74.31 | Avg.2.29<br>Avg %57.34    | Avg.3.04<br>Avg %75.97 |

Total Students : 48-18.00



|                        | INSTRUMENTS AN         |                        |  |  |  |
|------------------------|------------------------|------------------------|--|--|--|
| WAMANE                 | GODGE RENUKA           |                        |  |  |  |
| SANGITA                | AMIT                   | GAYATRI                |  |  |  |
| 2.19                   | 2.19                   | 2.58                   |  |  |  |
| 2.16                   | 2.36                   | 2.84                   |  |  |  |
| 2.35                   | 2.41                   | 2.79                   |  |  |  |
| 2.25                   | 2.47                   | 2.66                   |  |  |  |
| 2.42                   | 2.42                   | 2.38                   |  |  |  |
| 2.27                   | 2.37                   | 2.67                   |  |  |  |
| 2.68                   | 2.79                   | 3.39                   |  |  |  |
| 2.41                   | 2.48                   | 2.76                   |  |  |  |
| Avg.2.34<br>Avg %58.53 | Avg.2.44<br>Avg %60.91 | Avg.2.76<br>Avg %68.97 |  |  |  |





#### ACA Year: 2017-2018 Course : B.E. Branch: E. AND T.C. FEEDBACK : SE ETC II SEM

## Institute : PDVVP Year: 2ND YR Semister: 4TH SEM

| on Subj>>   | Subj>> ANALOG COMMU CONTROL SYSTEMS |                        |                        | INTEGRATED CIR PSD     |                        |
|---|-------------------------------------|------------------------|------------------------|------------------------|------------------------|
| \$  | VARPE                               | BHALERAO               | PAWASE TRUPTI          | BHALERAO               | DEVKHILE               |
| V   | PRASHANT                            | POURNIMA               | NARAYAN                | POURNIMA               | SUDAM DADA             |
| CLASS ROOM CONTROL AND DISCIPLINE   | 3.58                                | 3.13                   | 3.81                   | 3.13                   | 3.56                   |
| HOW DOSE THE TEACHER EXPLAIN THE SUBJECT?   | 3.38                                | 3.07                   | 3.70                   | 3.07                   | 3.24                   |
| HOW IS CLARITY OF COMMUNICATION AND SPEED<br>OF DELIVERY?                                     | 3.36                                | 3.06                   | 3.63                   | 3.06                   | 3.64                   |
| NEATNESS AND CLARITY OF WRITING ON BLACK<br>BOARD   | 3.63                                | 3.57                   | 3.82                   | 3.57                   | 3.34                   |
| WHETHER TEACHER SOLVE OR DISCUSES<br>UNIVERSITY QUESTION PAPER IN CLASSROOM?                  | 3.13                                | 3.08                   | 3.63                   | 3.08                   | 3.33                   |
| WHETHER THE TEACHER WAS WELL PREPARED<br>FOR THE SUBJECT?                                     | 3.47                                | 3.17                   | 3.70                   | 3.17                   | 3.40                   |
| WHETHER THE TEACHER CONDUCTS LECTURES<br>REGULARLY?   | 3.77                                | 3.58                   | 3.84                   | 3.58                   | 3.74                   |
| WHETHER THE TEACHER ENCOURAGES QUESTIONS<br>FROM STUDENT AND PROVIDES SATISFACTORY<br>ANSWER? | 3.04                                | 3.02                   | 3.59                   | 3.02                   | 2.96                   |
| Total   | Avg.3.42<br>Avg %85.50              | Avg.3.21<br>Avg %80.25 | Avg.3.72<br>Avg %92.88 | Avg.3.21<br>Avg %80.25 | Avg.3.40<br>Avg %85.03 |

Total Students : 48-24.00

ACA Year: 2017-2018 Course : B.E. Branch: E. AND T.C. FEEDBACK : TE E&TC-SEM-5-2017-18

Institute : PDVVP Year: 3RD YR Semister : 5TH SEM

| ອ<br>ອ Subj>>  | DATABASE MANA DIGITAL COMMUNICATION |                  |                   | ELECTIVE-I        |                       |  |
|--|-------------------------------------|------------------|-------------------|-------------------|-----------------------|--|
| V<br>V   | BHALERAO<br>POURNIMA                | KALE<br>VAISHNAW | UDAWANT<br>SANDIP | BHARADI<br>SNEHAL | KALAWADE<br>CHAITANYA |  |
| CLASS ROOM CONTROL AND DISCIPLINE  | 2.96                                | 2.93             | 3.39              | 3.00              | 2.07                  |  |
| HOW DOSE THE TEACHER EXPLAIN THE SUBJECT?                                    | 2.78                                | 2.64             | 3.75              | 2.50              | 2.07                  |  |
| HOW IS CLARITY OF COMMUNICATION AND SPEED<br>OF DELIVERY?                    | 2.95                                | 2.71             | 3.80              | 3.00              | 2.00                  |  |
| NEATNESS AND CLARITY OF WRITING ON BLACK<br>BOARD                            | 3.02                                | 1.53             | 3.81              | 3.29              | 1.97                  |  |
| WHETHER TEACHER SOLVE OR DISCUSES<br>UNIVERSITY QUESTION PAPER IN CLASSROOM? | 2.67                                | 2.80             | 3.69              | 2.47              | 1.85                  |  |



| SIGNALS AND SY            |  |
|---------------------------|--|
| AVHAD MANOJ<br>BHAGAWANRA |  |
| 3.86                      |  |
| 3.89                      |  |
| 3.94                      |  |
| 3.84                      |  |
| 3.77                      |  |
| 3.90                      |  |
| 3.86                      |  |
| 3.74                      |  |
| Avg.3.85<br>Avg %96.25    |  |

| ELECTROMAGNE | ELECTROMAGNETIC FIELD |         | MICRO CONTROL | LER     |
|--------------|-----------------------|---------|---------------|---------|
| THEORY       |                       | DESIGN  |               |         |
| VARPE        | VIIKHE ANIKET         | NAGARE  | DHAWALE       | KAPARE  |
| PRASHANT     | UTTAMRAO              | SARUBAI | VAISHALI      | APARANA |
| 2.60         | 2.21                  | 2.52    | 2.30          | 3.00    |
| 2.50         | 2.37                  | 2.51    | 2.19          | 2.21    |
| 2.48         | 2.34                  | 2.50    | 2.27          | 2.57    |
| 2.55         | 2.34                  | 2.54    | 2.35          | 2.53    |
| 2.46         | 2.22                  | 2.25    | 2.20          | 2.60    |





|   | DATABASE MANA DIGITAL COMMUNICATION |                        | ELECTIVE-I             |                        |                        |
|---|-------------------------------------|------------------------|------------------------|------------------------|------------------------|
|   | BHALERAO<br>POURNIMA                | KALE<br>VAISHNAW       | UDAWANT<br>SANDIP      | BHARADI<br>SNEHAL      | KALAWADE<br>CHAITANYA  |
| WHETHER THE TEACHER WAS WELL PREPARED<br>FOR THE SUBJECT?                                     | 2.42                                | 2.20                   | 3.63                   | 2.35                   | 2.07                   |
| WHETHER THE TEACHER CONDUCTS LECTURES<br>REGULARLY?   | 3.49                                | 3.44                   | 3.94                   | 3.44                   | 2.54                   |
| WHETHER THE TEACHER ENCOURAGES QUESTIONS<br>FROM STUDENT AND PROVIDES SATISFACTORY<br>ANSWER? | 2.97                                | 2.47                   | 3.87                   | 2.67                   | 2.20                   |
| Total   | Avg.2.91<br>Avg %72.66              | Avg.2.59<br>Avg %64.75 | Avg.3.74<br>Avg %93.38 | Avg.2.84<br>Avg %71.00 | Avg.2.10<br>Avg %52.39 |

Total Students : 48-15.00

ACA Year: 2017-2018 Course : B.E. Branch: E. AND T.C. FEEDBACK : TE ETC II SEM

Institute : PDVVP Year: 3RD YR Semister : 6TH SEM

| 의 Subj>>  | ADVANCED PROC          | CELLULAR NETW          | / NFORMATION THI       | POWER ELECTRO          | ONICS                  |
|---|------------------------|------------------------|------------------------|------------------------|------------------------|
| ā Gubj>>  |                        |                        | CODING AND             |                        |                        |
| l<br>V  | KALAWADE               | WAMANE                 | KHAKAL VIKAS           | DHAWALE                | VIIKHE ANIKET          |
|   | CHAITANYA              | SANGITA                | SHIVAJI                | VAISHALI               | UTTAMRAO               |
| CLASS ROOM CONTROL AND DISCIPLINE   |                        |                        |                        |                        |                        |
|   | 3.00                   | 3.25                   | 4.00                   | 4.00                   | 1.00                   |
| HOW DOSE THE TEACHER EXPLAIN THE SUBJECT?   | 2.80                   | 2.40                   | 3.40                   | 3.20                   | 1.00                   |
| HOW IS CLARITY OF COMMUNICATION AND SPEED<br>OF DELIVERY?                                     | 3.25                   | 2.50                   | 4.00                   | 3.75                   | 1.00                   |
| NEATNESS AND CLARITY OF WRITING ON BLACK<br>BOARD   | 2.75                   | 3.00                   | 4.00                   | 3.00                   | 1.75                   |
| WHETHER TEACHER SOLVE OR DISCUSES<br>UNIVERSITY QUESTION PAPER IN CLASSROOM?                  | 3.00                   | 3.20                   | 3.80                   | 3.60                   | 1.00                   |
| WHETHER THE TEACHER WAS WELL PREPARED<br>FOR THE SUBJECT?                                     | 3.25                   | 2.75                   | 3.25                   | 3.75                   | 1.00                   |
| WHETHER THE TEACHER CONDUCTS LECTURES<br>REGULARLY?   | 4.00                   | 4.00                   | 3.75                   | 4.00                   | 1.00                   |
| WHETHER THE TEACHER ENCOURAGES QUESTIONS<br>FROM STUDENT AND PROVIDES SATISFACTORY<br>ANSWER? | 3.75                   | 3.25                   | 3.75                   | 3.75                   | 1.00                   |
| Total   | Avg.3.23<br>Avg %80.63 | Avg.3.04<br>Avg %76.09 | Avg.3.74<br>Avg %93.59 | Avg.3.63<br>Avg %90.78 | Avg.1.09<br>Avg %27.34 |

Total Students : 48-4.00



| ELECTROMAGNE           | TIC FIELD              | ELECTRONICS S          | MICRO CONTROL          | LER                    |
|------------------------|------------------------|------------------------|------------------------|------------------------|
| THEORY                 |                        | DESIGN                 |                        |                        |
| VARPE                  | VIIKHE ANIKET          | NAGARE                 | DHAWALE                | KAPARE                 |
| PRASHANT               | UTTAMRAO               | SARUBAI                | VAISHALI               | APARANA                |
| 2.61                   | 2.65                   | 2.32                   | 2.21                   | 1.90                   |
| 2.93                   | 2.54                   | 3.64                   | 2.64                   | 3.50                   |
| 2.77                   | 2.10                   | 2.64                   | 2.34                   | 2.33                   |
| Avg.2.61<br>Avg %65.25 | Avg.2.34<br>Avg %58.61 | Avg.2.61<br>Avg %65.33 | Avg.2.31<br>Avg %57.72 | Avg.2.58<br>Avg %64.50 |

| PROJECT MANAG          | GEMENT                 | SYSTEM PROGRAMMING AND<br>OPERATING SYSTEMS |                        |  |
|------------------------|------------------------|---|------------------------|--|
| LONDHE                 | VIIKHE ANIKET          | DESHPANDE                                   | LAWANDE                |  |
| GAYATRI                | UTTAMRAO               | NILKANTH                                    | RAVINDRA               |  |
| 3.00                   | 1.00                   | 4.00  | 1.00                   |  |
| 2.60                   | 1.00                   | 2.60  | 1.00                   |  |
| 3.00                   | 1.00                   | 3.25  | 1.50                   |  |
| 3.75                   | 1.75                   | 2.75  | 1.75                   |  |
| 2.60                   | 1.00                   | 2.80  | 1.40                   |  |
| 3.25                   | 1.00                   | 3.00  | 1.00                   |  |
| 3.75                   | 1.00                   | 4.00  | 1.00                   |  |
| 3.25                   | 1.00                   | 3.75  | 1.00                   |  |
| Avg.3.15<br>Avg %78.75 | Avg.1.09<br>Avg %27.34 | Avg.3.27<br>Avg %81.72                      | Avg.1.21<br>Avg %30.16 |  |



Principal Dr Vithairae Vikhe Patil College of Engineering Ahmednagar

### ACA Year: 2017-2018 Course : B.E. Branch: E. AND T.C. FEEDBACK : <u>BE E&TC-SEM-7-2017-18</u>

Institute : PDVVP Year : 4TH YR Semister : 7TH SEM

| ອິ<br>O Subj>>  | COMPUTER NET           | WORKS                  | MICROWAVE ENGINEERING  |                        | VLSI DESIGN AND<br>TECHNOLOGY |  |
|---|------------------------|------------------------|------------------------|------------------------|-------------------------------|--|
| ↓<br>↓  | BOTKAR JOYTI           | PAWASE TRUPTI          | MANE                   | PATIL ANITA            | LANDGE AMOL                   |  |
|   | PRAKASH                | NARAYAN                | ARCHANA                | KESHAV                 | RAMDAS                        |  |
| CLASS ROOM CONTROL AND DISCIPLINE   | 3.42                   | 3.60                   | 3.50                   | 3.39                   | 3.50                          |  |
| HOW DOSE THE TEACHER EXPLAIN THE SUBJECT?   | 3.20                   | 3.50                   | 3.60                   | 2.59                   | 2.95                          |  |
| HOW IS CLARITY OF COMMUNICATION AND SPEED<br>OF DELIVERY?                                     | 3.35                   | 3.10                   | 3.30                   | 2.86                   | 2.93                          |  |
| NEATNESS AND CLARITY OF WRITING ON BLACK<br>BOARD   | 3.42                   | 3.36                   | 3.36                   | 2.95                   | 3.11                          |  |
| WHETHER TEACHER SOLVE OR DISCUSES<br>UNIVERSITY QUESTION PAPER IN CLASSROOM?                  | 3.24                   | 3.60                   | 3.70                   | 3.05                   | 3.20                          |  |
| WHETHER THE TEACHER WAS WELL PREPARED<br>FOR THE SUBJECT?                                     | 3.60                   | 3.33                   | 3.00                   | 3.00                   | 3.13                          |  |
| WHETHER THE TEACHER CONDUCTS LECTURES<br>REGULARLY?   | 3.58                   | 3.60                   | 3.70                   | 3.50                   | 3.57                          |  |
| WHETHER THE TEACHER ENCOURAGES QUESTIONS<br>FROM STUDENT AND PROVIDES SATISFACTORY<br>ANSWER? | 3.46                   | 3.20                   | 3.30                   | 2.95                   | 3.11                          |  |
| Total   | Avg.3.41<br>Avg %85.22 | Avg.3.41<br>Avg %85.28 | Avg.3.43<br>Avg %85.81 | Avg.3.04<br>Avg %75.91 | Avg.3.19<br>Avg %79.63        |  |

Total Students : 48-32.00

ACA Year: 2017-2018 Course : B.E. Branch: E. AND T.C. FEEDBACK : <u>BE ETC II SEM</u> Institute : PDVVP Year : 4TH YR Semister : 8TH SEM

| ອງ<br>O Subj>>   | AUDIO VIDEO EN | BROADBAND | MOBILE COMMUN |
|--|----------------|-----------|---------------|
| ,  | KAPARE         | MANE      | UDAWANT       |
| <b>V</b>   | APARANA        | ARCHANA   | SANDIP        |
| CLASS ROOM CONTROL AND DISCIPLINE  | 3.67           | 4.00      | 4.00          |
| HOW DOSE THE TEACHER EXPLAIN THE SUBJECT?                                    | 3.83           | 4.00      | 4.00          |
| HOW IS CLARITY OF COMMUNICATION AND SPEED<br>OF DELIVERY?                    | 3.83           | 3.83      | 3.83          |
| NEATNESS AND CLARITY OF WRITING ON BLACK<br>BOARD                            | 3.50           | 4.00      | 3.67          |
| WHETHER TEACHER SOLVE OR DISCUSES<br>UNIVERSITY QUESTION PAPER IN CLASSROOM? | 4.00           | 4.00      | 4.00          |



|  | AUDIO VIDEO EN | BROADBAND     | MOBILE COMMUN |
|--|----------------|---------------|---------------|
|  |                | COMMUNICATION |               |
|  | KAPARE         | MANE          | UDAWANT       |
|  | APARANA        | ARCHANA       | SANDIP        |
| WHETHER THE TEACHER WAS WELL PREPARED    |                |               |               |
| FOR THE SUBJECT?                         | 4.00           | 4.00          | 3.86          |
|  |                |               |               |
| WHETHER THE TEACHER CONDUCTS LECTURES    |                |               |               |
| REGULARLY?                               | 4.00           | 4.00          | 4.00          |
|  |                |               |               |
| WHETHER THE TEACHER ENCOURAGES QUESTIONS |                |               |               |
| FROM STUDENT AND PROVIDES SATISFACTORY   | 3.83           | 4.00          | 4.00          |
| ANSWER?                                  |                |               |               |
| Total                                    | Ave: 2.92      | Ave 2.09      | Avr. 2.02     |
|  | Avg.3.83       | Avg.3.98      | Avg.3.92      |
|  | Avg %95.81     | Avg %99.47    | Avg %98.00    |

Total Students : 48-6.00

ACA Year: 2017-2018 Course : B.E. Branch: ELECTRICAL FEEDBACK : <u>SE ELECTRICAL II SEM 1718</u> Institute : PDVVP Year : 2ND YR Semister : 3RD SEM

| o Subj>>  | ANALOG AND DIG         | ELECTRICAL MEA         | POWER GENERA           |
|---|------------------------|------------------------|------------------------|
|   | ELECTRONICS            | AND INSTRUMEN          | TECHNALOGY             |
| ¥   | AWAZE SNEHA            | JOSHI SANJAY           | VIDHATE                |
|   | KULDEEP                | BHASKARRAO             | KALPANA                |
| CLASS ROOM CONTROL AND DISCIPLINE   | 3.65                   | 3.62                   | 3.62                   |
| HOW DOSE THE TEACHER EXPLAIN THE SUBJECT?   | 3.67                   | 3.67                   | 3.67                   |
| HOW IS CLARITY OF COMMUNICATION AND SPEED<br>OF DELIVERY?                                     | 3.67                   | 3.77                   | 3.73                   |
| NEATNESS AND CLARITY OF WRITING ON BLACK<br>BOARD   | 3.20                   | 3.17                   | 3.20                   |
| WHETHER TEACHER SOLVE OR DISCUSES<br>UNIVERSITY QUESTION PAPER IN CLASSROOM?                  | 3.63                   | 3.57                   | 3.53                   |
| WHETHER THE TEACHER WAS WELL PREPARED<br>FOR THE SUBJECT?                                     | 3.46                   | 3.54                   | 3.61                   |
| WHETHER THE TEACHER CONDUCTS LECTURES<br>REGULARLY?   | 3.55                   | 3.61                   | 3.65                   |
| WHETHER THE TEACHER ENCOURAGES QUESTIONS<br>FROM STUDENT AND PROVIDES SATISFACTORY<br>ANSWER? | 3.73                   | 3.54                   | 3.69                   |
| Total   | Avg.3.57<br>Avg %89.25 | Avg.3.56<br>Avg %89.03 | Avg.3.59<br>Avg %89.69 |

Total Students : 48-22.00



Principal Dr. Vitnairae Vikhe Petil College of Engineering Ahmednagar

## ACA Year: 2017-2018 Course : B.E. Branch: ELECTRICAL FEEDBACK : <u>SE ELECTRICAL-SEM-3-2017-18</u>

Institute : PDVVP Year : 2ND YR Semister : 3RD SEM

| on Subj>>   |                        | ELECTRICAL MEA         |                        | ENGG MATHS III         | MATERIAL SCIEN         |
|---|------------------------|------------------------|------------------------|------------------------|------------------------|
|   | ELECTRONICS            | AND INSTRUMEN          | TATION                 |                        |                        |
| · · ·   | AWAZE SNEHA            | JOSHI SANJAY           | MARKAD                 | JAGTAP                 | WANKHADE               |
|   | KULDEEP                | BHASKARRAO             | SATISH                 | POONAM                 | AMIT                   |
| CLASS ROOM CONTROL AND DISCIPLINE   |                        |                        |                        |                        |                        |
|   | 3.58                   | 3.55                   | 3.52                   | 3.71                   | 3.84                   |
| HOW DOSE THE TEACHER EXPLAIN THE SUBJECT?   | 3.46                   | 2.89                   | 3.03                   | 3.71                   | 3.74                   |
| HOW IS CLARITY OF COMMUNICATION AND SPEED<br>OF DELIVERY?                                     | 3.28                   | 2.75                   | 2.94                   | 3.47                   | 3.50                   |
| NEATNESS AND CLARITY OF WRITING ON BLACK<br>BOARD   | 3.48                   | 3.39                   | 3.39                   | 3.48                   | 3.68                   |
| WHETHER TEACHER SOLVE OR DISCUSES<br>UNIVERSITY QUESTION PAPER IN CLASSROOM?                  | 3.15                   | 2.88                   | 3.00                   | 3.33                   | 3.48                   |
| WHETHER THE TEACHER WAS WELL PREPARED<br>FOR THE SUBJECT?                                     | 3.45                   | 3.16                   | 3.29                   | 3.74                   | 3.84                   |
| WHETHER THE TEACHER CONDUCTS LECTURES<br>REGULARLY?   | 3.65                   | 3.53                   | 3.38                   | 3.71                   | 3.62                   |
| WHETHER THE TEACHER ENCOURAGES QUESTIONS<br>FROM STUDENT AND PROVIDES SATISFACTORY<br>ANSWER? | 3.26                   | 2.97                   | 3.03                   | 3.56                   | 3.59                   |
| Total   | Avg.3.41<br>Avg %85.34 | Avg.3.14<br>Avg %78.50 | Avg.3.20<br>Avg %79.94 | Avg.3.59<br>Avg %89.72 | Avg.3.66<br>Avg %91.53 |

Total Students : 48-25.00

ACA Year: 2017-2018 Course : B.E. Branch: ELECTRICAL FEEDBACK : <u>SE ELECTRICAL II SEM 1718</u> Institute : PDVVP Year : 2ND YR Semister : 4TH SEM

| s Que                          | ubj>>   | AUDIT COURSE II | ELECTRICAL MAG | FUNDAMENTALS |              |              |
|--------------------------------|---|-----------------|----------------|--------------|--------------|--------------|
| 0                              |   |                 |                | MICROPROCESS |              | COMPUTER PRO |
| 1 J                            |   | AWAZE SNEHA     | SUMIT KUMAR    | SHIRSATH     | JOSHI SANJAY | VIDHATE      |
| Ň                              |   | KULDEEP         |                | GANESH       | BHASKARRAO   | KALPANA      |
| CLASS ROOM CO                  | ONTROL AND DISCIPLINE                               |                 |                |              |              |              |
|                                |   | 3.65            | 3.62           | 3.58         | 3.62         | 3.62         |
| HOW DOSE THE                   | TEACHER EXPLAIN THE SUBJECT?                        | 3.67            | 3.78           | 3.63         | 3.67         | 3.67         |
| HOW IS CLARITY<br>OF DELIVERY? | OF COMMUNICATION AND SPEED                          | 3.67            | 3.70           | 3.73         | 3.77         | 3.73         |
| NEATNESS AND<br>BOARD          | CLARITY OF WRITING ON BLACK                         | 3.20            | 3.20           | 3.17         | 3.17         | 3.20         |
| -                              | HER SOLVE OR DISCUSES<br>ESTION PAPER IN CLASSROOM? | 3.63            | 3.67           | 3.47         | 3.57         | 3.53         |



| POWER GENERA           |  |
|------------------------|--|
| TECHNALOGY             |  |
| VIDHATE                |  |
| KALPANA                |  |
| 3.39                   |  |
| 3.00                   |  |
| 2.89                   |  |
| 3.26                   |  |
| 2.97                   |  |
| 3.16                   |  |
| 3.65                   |  |
| 3.12                   |  |
| Avg.3.18<br>Avg %79.50 |  |

| POWER SYSTEM |
|--------------|
| RAUT         |
| PRIYANKA     |
| 3.69         |
| 3.63         |
| 3.60         |
| 3.20         |
| 3.33         |



Principa) Dr Vithairao Vikhe Patil College of Engineering Ahmednagar

|  | Avg.3.57<br>Avg %89.25 | Avg.3.63<br>Avg %90.72 | Avg.3.54<br>Avg %88.59 | Avg.3.56<br>Avg %89.03 | Avg.3.59<br>Avg %89.69 |
|--|------------------------|------------------------|------------------------|------------------------|------------------------|
| Total                                    |                        |                        |                        |                        |                        |
| ANSWER?                                  |                        |                        |                        |                        |                        |
| FROM STUDENT AND PROVIDES SATISFACTORY   | 3.73                   | 3.73                   | 3.65                   | 3.54                   | 3.69                   |
| WHETHER THE TEACHER ENCOURAGES QUESTIONS |                        |                        |                        |                        |                        |
|  |                        |                        |                        |                        |                        |
| REGULARLY?                               | 3.55                   | 3.65                   | 3.55                   | 3.61                   | 3.65                   |
| WHETHER THE TEACHER CONDUCTS LECTURES    |                        |                        |                        |                        |                        |
|  |                        |                        |                        |                        |                        |
| FOR THE SUBJECT?                         | 3.46                   | 3.68                   | 3.57                   | 3.54                   | 3.61                   |
| WHETHER THE TEACHER WAS WELL PREPARED    | KULDEEP                |                        | GANESH                 | BHASKARRAO             | KALPANA                |
|  | AWAZE SNEHA            | SUMIT KUMAR            | SHIRSATH               | JOSHI SANJAY           | VIDHATE                |
|  |                        |                        | MICROPROCESS           |                        | COMPUTER PROC          |
|  | AUDIT COURSE I         | ELECTRICAL MAC         | FUNDAMENTALS           | NETWORK ANALY          | NUMERICAL METH         |

Total Students : 48-22.00

ACA Year: 2017-2018 Course : B.E. Branch: ELECTRICAL FEEDBACK : <u>TE ELECTRICAL II SEM 1718</u> Institute : PDVVP Year : 3RD YR Semister : 5TH SEM

| ອິ Subj>>   | ELECTRICAL INST        |                        |                        | POWER ELECTRO          | DNICS                  |
|---|------------------------|------------------------|------------------------|------------------------|------------------------|
|   | MAINTENANCE AI         |                        | TECHNOLOGY M/          |                        |                        |
| <b>↓</b>  | MURADE                 | SHEIKH                 | MANDHARE               | AWAZE SNEHA            | WANKHADE               |
|   | GANESH                 | SAMSHER                | SUNIL                  | KULDEEP                | AMIT                   |
| CLASS ROOM CONTROL AND DISCIPLINE   | 3.48                   | 3.48                   | 3.64                   | 3.52                   | 3.44                   |
| HOW DOSE THE TEACHER EXPLAIN THE SUBJECT?   | 3.08                   | 3.48                   | 3.60                   | 3.40                   | 3.24                   |
| HOW IS CLARITY OF COMMUNICATION AND SPEED<br>OF DELIVERY?                                     | 3.64                   | 3.60                   | 3.72                   | 3.80                   | 3.72                   |
| NEATNESS AND CLARITY OF WRITING ON BLACK<br>BOARD   | 3.55                   | 3.48                   | 3.79                   | 3.79                   | 3.59                   |
| WHETHER TEACHER SOLVE OR DISCUSES<br>UNIVERSITY QUESTION PAPER IN CLASSROOM?                  | 3.46                   | 3.42                   | 3.50                   | 3.58                   | 3.58                   |
| WHETHER THE TEACHER WAS WELL PREPARED<br>FOR THE SUBJECT?                                     | 3.40                   | 3.56                   | 3.72                   | 3.64                   | 3.52                   |
| WHETHER THE TEACHER CONDUCTS LECTURES<br>REGULARLY?   | 3.77                   | 3.53                   | 3.87                   | 3.80                   | 3.83                   |
| WHETHER THE TEACHER ENCOURAGES QUESTIONS<br>FROM STUDENT AND PROVIDES SATISFACTORY<br>ANSWER? | 3.48                   | 3.68                   | 3.76                   | 3.64                   | 3.68                   |
| Total   | Avg.3.48<br>Avg %87.06 | Avg.3.53<br>Avg %88.22 | Avg.3.70<br>Avg %92.50 | Avg.3.65<br>Avg %91.16 | Avg.3.58<br>Avg %89.38 |

Total Students : 48-23.00



| POWER SYSTEM           |  |
|------------------------|--|
| RAUT<br>PRIYANKA       |  |
| 3.39                   |  |
| 3.35                   |  |
| 3.62                   |  |
| Avg.3.48<br>Avg %86.91 |  |



Principal Dr Vithalrao Vikhe Patil College of Engineering Ahmednagar

## ACA Year: 2017-2018 Course : B.E. Branch: ELECTRICAL FEEDBACK : <u>TE ELECTRICAL-SEM-5-2017-18</u>

Institute : PDVVP Year : 3RD YR Semister : 5TH SEM

| on Subj>>   | ADVANCE                | ELECTRICAL INS         | TALLATION              | ELECTRICAL MAG         | INDUSTRIAL AND         |
|---|------------------------|------------------------|------------------------|------------------------|------------------------|
|   | MICROCONTROL           | MAINTENANCE A          | ND TESTING             |                        | TECHNOLOGY MA          |
| ¦ ↓   | SHIRSATH               | MURADE                 | SHEIKH                 | SUMIT KUMAR            | MANDHARE               |
| ¥   | GANESH                 | GANESH                 | SAMSHER                |                        | SUNIL                  |
| CLASS ROOM CONTROL AND DISCIPLINE   |                        |                        |                        |                        |                        |
|   | 3.02                   | 3.16                   | 3.18                   | 3.13                   | 3.08                   |
| HOW DOSE THE TEACHER EXPLAIN THE SUBJECT?   | 2.92                   | 2.81                   | 3.08                   | 3.19                   | 3.24                   |
| HOW IS CLARITY OF COMMUNICATION AND SPEED<br>OF DELIVERY?                                     | 3.13                   | 2.98                   | 3.20                   | 3.13                   | 3.36                   |
| NEATNESS AND CLARITY OF WRITING ON BLACK<br>BOARD   | 3.05                   | 3.06                   | 3.33                   | 3.11                   | 3.49                   |
| WHETHER TEACHER SOLVE OR DISCUSES<br>UNIVERSITY QUESTION PAPER IN CLASSROOM?                  | 3.02                   | 2.67                   | 2.95                   | 3.10                   | 3.22                   |
| WHETHER THE TEACHER WAS WELL PREPARED<br>FOR THE SUBJECT?                                     | 3.28                   | 3.18                   | 3.48                   | 3.33                   | 3.57                   |
| WHETHER THE TEACHER CONDUCTS LECTURES<br>REGULARLY?   | 3.35                   | 3.30                   | 3.46                   | 3.60                   | 3.47                   |
| WHETHER THE TEACHER ENCOURAGES QUESTIONS<br>FROM STUDENT AND PROVIDES SATISFACTORY<br>ANSWER? | 3.23                   | 3.17                   | 3.39                   | 3.47                   | 3.36                   |
| Total   | Avg.3.13<br>Avg %78.13 | Avg.3.04<br>Avg %76.03 | Avg.3.26<br>Avg %81.47 | Avg.3.26<br>Avg %81.44 | Avg.3.35<br>Avg %83.72 |

Total Students : 53-53.00

ACA Year: 2017-2018 Course : B.E. Branch: ELECTRICAL FEEDBACK : <u>TE ELECTRICAL II SEM 1718</u> Institute : PDVVP Year : 3RD YR Semister : 6TH SEM

| NERKAR<br>MADHAVI<br>3.56<br>3.40 | MACHINES<br>MURADE<br>GANESH<br>3.48<br>3.08 | MANAGEMENT<br>MANDHARE<br>SUNIL<br>3.64<br>3.60 | AWAZE SNEHA<br>KULDEEP<br>3.52<br>3.40 |
|-----------------------------------|--|---|--|
| MADHAVI<br>3.56                   | GANESH<br>3.48                               | SUNIL<br>3.64                                   | KULDEEP<br>3.52                        |
| 3.56                              | 3.48   | 3.64  | 3.52                                   |
|                                   |  |   |  |
|                                   |  |   |  |
| 3.40                              | 3.08   | 3.60  | 3.40                                   |
|                                   |  |   |  |
|                                   |  |   |  |
| 3.80                              | 3.64   | 3.72  | 3.80                                   |
|                                   |  |   |  |
| 3.59                              | 3.55   | 3.79  | 3.79                                   |
|                                   |  |   |  |
|                                   |  | 3.50  | 3.58                                   |
|                                   |  | 3.54 3.46                                       | 3.54 3.46 3.50                         |



| POWER ELECTRO          |
|------------------------|
| MARKAD<br>SATISH       |
| 3.21                   |
| 2.85                   |
| 3.00                   |
| 3.22                   |
| 2.84                   |
| 3.28                   |
| 3.33                   |
| 3.14                   |
| Avg.3.11<br>Avg %77.72 |

| UTILIZATION OF E |
|------------------|
| SHEIKH           |
| SAMSHER          |
| 3.48             |
| 3.48             |
| 3.60             |
| 3.48             |
| 3.42             |



Principal Dr Vithairao Vikhe Patil College of Engineering Ahmednagar

|   | AUDIT COURSE I         | CONTROL SYSTE          | DESIGN OF ELEC         | ENERGY AUDIT A         | POWER SYSTEM           |
|---|------------------------|------------------------|------------------------|------------------------|------------------------|
|   |                        |                        | MACHINES               | MANAGEMENT             |                        |
|   | WANKHADE               | NERKAR                 | MURADE                 | MANDHARE               | AWAZE SNEHA            |
|   | AMIT                   | MADHAVI                | GANESH                 | SUNIL                  | KULDEEP                |
| WHETHER THE TEACHER WAS WELL PREPARED   |                        |                        |                        |                        |                        |
| FOR THE SUBJECT?  | 3.52                   | 3.72                   | 3.40                   | 3.72                   | 3.64                   |
| WHETHER THE TEACHER CONDUCTS LECTURES<br>REGULARLY?   | 3.83                   | 3.83                   | 3.77                   | 3.87                   | 3.80                   |
| WHETHER THE TEACHER ENCOURAGES QUESTIONS<br>FROM STUDENT AND PROVIDES SATISFACTORY<br>ANSWER? | 3.68                   | 3.64                   | 3.48                   | 3.76                   | 3.64                   |
| Total   | Avg.3.58<br>Avg %89.38 | Avg.3.64<br>Avg %90.88 | Avg.3.48<br>Avg %87.06 | Avg.3.70<br>Avg %92.50 | Avg.3.65<br>Avg %91.16 |

Total Students : 53-23.00

ACA Year: 2017-2018 Course : B.E. Branch: ELECTRICAL FEEDBACK : <u>BE ELECTRICAL-SEM-7-2017-18</u>

Institute : PDVVP Year : 4TH YR Semister : 7TH SEM

| ອິ Subj>>   | CONTROL SYSTE          | PLC AND SCADA          | POWER SYSTEM           |
|---|------------------------|------------------------|------------------------|
|   |                        | APPLICATIONS           | AND CONTROL            |
| ¥   | NERKAR                 | VIDHATE                | MURADE                 |
|   | MADHAVI                | KALPANA                | GANESH                 |
| CLASS ROOM CONTROL AND DISCIPLINE   | 3.73                   | 3.55                   | 3.50                   |
| HOW DOSE THE TEACHER EXPLAIN THE SUBJECT?   | 3.37                   | 3.26                   | 3.37                   |
| HOW IS CLARITY OF COMMUNICATION AND SPEED<br>OF DELIVERY?                                     | 3.46                   | 3.38                   | 3.43                   |
| NEATNESS AND CLARITY OF WRITING ON BLACK<br>BOARD   | 3.76                   | 3.71                   | 3.71                   |
| WHETHER TEACHER SOLVE OR DISCUSES<br>UNIVERSITY QUESTION PAPER IN CLASSROOM?                  | 3.58                   | 3.47                   | 3.58                   |
| WHETHER THE TEACHER WAS WELL PREPARED<br>FOR THE SUBJECT?                                     | 3.74                   | 3.57                   | 3.63                   |
| WHETHER THE TEACHER CONDUCTS LECTURES<br>REGULARLY?   | 3.72                   | 3.81                   | 3.75                   |
| WHETHER THE TEACHER ENCOURAGES QUESTIONS<br>FROM STUDENT AND PROVIDES SATISFACTORY<br>ANSWER? | 3.74                   | 3.57                   | 3.77                   |
| Total   | Avg.3.64<br>Avg %90.94 | Avg.3.54<br>Avg %88.50 | Avg.3.59<br>Avg %89.81 |

Total Students : 53-30.00



| UTILIZATION OF E       |  |
|------------------------|--|
| ENERGY                 |  |
| SHEIKH                 |  |
| SAMSHER                |  |
|                        |  |
| 3.56                   |  |
|                        |  |
| 3.53                   |  |
| 3.68                   |  |
| Avg.3.53<br>Avg %88.22 |  |



Principal Dr Vithalrao Viche Patil College of Engineering Ahmednager

## ACA Year: 2017-2018 Course : B.E. Branch: ELECTRICAL FEEDBACK : <u>BE ELECTRICAL II SEM 1718</u>

Institute : PDVVP Year : 4TH YR Semister : 8TH SEM

| 월 Subj>>  | POWER ELECTROSWITCHGEAR AN |                        |  |  |
|---|----------------------------|------------------------|--|--|
|   | CONTROLLED DF              | PROTECTION             |  |  |
| ¥   | MARKAD                     | WANKHADE               |  |  |
| V   | SATISH                     | AMIT                   |  |  |
| CLASS ROOM CONTROL AND DISCIPLINE   | 3.70                       | 3.62                   |  |  |
| HOW DOSE THE TEACHER EXPLAIN THE SUBJECT?   | 3.74                       | 3.60                   |  |  |
| HOW IS CLARITY OF COMMUNICATION AND SPEED<br>OF DELIVERY?                                     | 3.67                       | 3.71                   |  |  |
| NEATNESS AND CLARITY OF WRITING ON BLACK<br>BOARD   | 3.49                       | 3.28                   |  |  |
| WHETHER TEACHER SOLVE OR DISCUSES<br>UNIVERSITY QUESTION PAPER IN CLASSROOM?                  | 3.47                       | 3.44                   |  |  |
| WHETHER THE TEACHER WAS WELL PREPARED<br>FOR THE SUBJECT?                                     | 3.85                       | 3.72                   |  |  |
| WHETHER THE TEACHER CONDUCTS LECTURES<br>REGULARLY?   | 3.82                       | 3.85                   |  |  |
| WHETHER THE TEACHER ENCOURAGES QUESTIONS<br>FROM STUDENT AND PROVIDES SATISFACTORY<br>ANSWER? | 3.60                       | 3.60                   |  |  |
| Total   | Avg.3.67<br>Avg %91.69     | Avg.3.60<br>Avg %90.06 |  |  |

Total Students : 53-36.00

ACA Year: 2017-2018 Course : B.E. Branch: FIRST YR FEEDBACK : <u>FE ALL DIV</u> Institute : PDVVP Year : 1ST YR Semister : 2 ND SEM

| g Subj>>   | BASIC ELECTRIC | AL ENGG.                | BASIC ELECTRONIC ENGG. |                    |                       |  |
|--|----------------|-------------------------|------------------------|--------------------|-----------------------|--|
|  | SUMIT KUMAR    | WAKALE RAJU<br>ARJUNRAO | KALE<br>VAISHNAW       | MAGAR<br>SATYAWATI | PATIL ANITA<br>KESHAV |  |
| CLASS ROOM CONTROL AND DISCIPLINE  | 3.13           | 3.34                    | 3.27                   | 2.33               | 3.34                  |  |
| HOW DOSE THE TEACHER EXPLAIN THE SUBJECT?                                    | 3.50           | 3.27                    | 3.43                   | 2.27               | 3.31                  |  |
| HOW IS CLARITY OF COMMUNICATION AND SPEED<br>OF DELIVERY?                    | 3.33           | 2.97                    | 3.42                   | 2.26               | 3.43                  |  |
| NEATNESS AND CLARITY OF WRITING ON BLACK<br>BOARD                            | 3.06           | 3.17                    | 2.89                   | 2.72               | 3.15                  |  |
| WHETHER TEACHER SOLVE OR DISCUSES<br>UNIVERSITY QUESTION PAPER IN CLASSROOM? | 3.13           | 3.39                    | 2.93                   | 2.73               | 3.03                  |  |



| 2                        | 1-                     | a  |
|--------------------------|------------------------|--|
| Prin<br>halitai<br>re of | icipa<br>o Vik<br>Engi | )<br>he Patil<br>heering                             |
|                          | Print                  | Principa<br>Inaliaio Viki<br>ge of Engli<br>Ahmednag |

| BASIC MECHANIC | C MECHANICAL ENGINEERING |             |            | ENGG CHEMISTRY |        | ENGG MATHS II | ENGINEERING M |             |
|----------------|--------------------------|-------------|------------|----------------|--------|---------------|---------------|-------------|
| KADU           | KADU SANDIP              | KANDAKE     | KHEMNER    | THANGE         | HAJARE | HALNOR        | JAGTAP        | BHALERAO    |
| MANOJKUMAR     | KISHOR                   | RAHUL ASHOK | VIJAYKUMAR | DATTATRAY      | CHANDU | SURESHKUMAR   | POONAM        | AARTI UMESH |
| 2.78           | 3.81                     | 3.14        | 3.03       | 2.97           | 2.89   | 3.61          | 3.38          | 3.17        |
| 2.89           | 3.44                     | 3.00        | 3.25       | 2.57           | 3.33   | 3.24          | 3.11          | 3.27        |
| 2.82           | 3.52                     | 3.09        | 3.23       | 2.52           | 3.25   | 3.28          | 3.15          | 3.16        |
| 2.91           | 3.63                     | 3.24        | 3.29       | 3.64           | 2.99   | 3.59          | 3.21          | 3.46        |
| 2.41           | 3.06                     | 3.21        | 3.03       | 2.43           | 3.04   | 3.08          | 3.46          | 3.54        |



| DILA   |  |
|--|--|
| <sup>1</sup> Principa)<br>Dr.Vithalrao Vikhe Patil<br>College of Enginearing<br>Ahmednagar |  |

| ENGINEERING M    | INEERING MECHANICS |                  | ENGINEERING P    | HYSICS           | FPL-II                 |                   |                  |                   |
|------------------|--------------------|------------------|------------------|------------------|------------------------|-------------------|------------------|-------------------|
| AUTADE<br>PANKAJ | BHANDARI<br>PIYUSH | DAULE<br>SHASHIR | KAWADE<br>URMILA | DESAI<br>SANDHYA | DHAWALE ANIL<br>RAMDAS | ANARSE<br>KALYANI | DAHANE<br>GANESH | POPHALE<br>SHRUTI |
| 3.23             | 2.69               | 2.89             | 2.94             | 3.88             | 2.66                   | 3.38              | 2.30             | 3.00              |
| 3.44             | 2.35               | 2.89             | 3.11             | 3.67             | 2.38                   | 3.39              | 2.10             | 3.31              |
| 3.37             | 2.45               | 2.69             | 3.14             | 3.48             | 2.36                   | 3.38              | 2.06             | 3.31              |
| 3.35             | 3.00               | 2.97             | 3.63             | 3.94             | 2.41                   | 3.69              | 2.43             | 3.00              |
| 3.59             | 2.82               | 2.92             | 3.38             | 3.50             | 2.57                   | 2.56              | 1.75             | 3.06              |

| FPL-II     |
|------------|
| RAUT RAHUL |
|            |
| GANPAT     |
| 2.48       |
| 2.08       |
| 2.15       |
| 2.14       |
| 2.00       |
|            |





|   | BASIC ELECTRICAL ENGG. |                         | BASIC ELECTRONIC ENGG. |                        |                        |
|---|------------------------|-------------------------|------------------------|------------------------|------------------------|
|   | SUMIT KUMAR            | WAKALE RAJU<br>ARJUNRAO | KALE<br>VAISHNAW       | MAGAR<br>SATYAWATI     | PATIL ANITA<br>KESHAV  |
| WHETHER THE TEACHER WAS WELL PREPARED<br>FOR THE SUBJECT?                                     | 3.76                   | 2.97                    | 3.34                   | 2.41                   | 3.33                   |
| WHETHER THE TEACHER CONDUCTS LECTURES<br>REGULARLY?   | 3.59                   | 3.55                    | 3.26                   | 3.09                   | 3.69                   |
| WHETHER THE TEACHER ENCOURAGES QUESTIONS<br>FROM STUDENT AND PROVIDES SATISFACTORY<br>ANSWER? | 3.50                   | 3.31                    | 3.29                   | 3.07                   | 3.28                   |
| Total   | Avg.3.38<br>Avg %84.38 | Avg.3.25<br>Avg %81.16  | Avg.3.23<br>Avg %80.72 | Avg.2.61<br>Avg %65.25 | Avg.3.32<br>Avg %83.00 |

Total Students : 53-24.00

ACA Year: 2017-2018 Course : B.E. Branch: FIRST YR FEEDBACK : <u>FE IT</u> Institute : PDVVP Year : 1ST YR Semister : 2 ND SEM

| on Subj>>   | BASIC ELECTRIC         | BASIC MECHANIC         | ENGINEERING MI         | ENGINEERING PH         | FPL-II                 |
|---|------------------------|------------------------|------------------------|------------------------|------------------------|
|   | SUMIT KUMAR            | KADU SANDIP<br>KISHOR  | KAWADE<br>URMILA       | DESAI<br>SANDHYA       | ANARSE<br>KALYANI      |
| CLASS ROOM CONTROL AND DISCIPLINE   | 3.20                   | 2.20                   | 1.60                   | 3.40                   | 3.40                   |
| HOW DOSE THE TEACHER EXPLAIN THE SUBJECT?   | 3.00                   | 1.00                   | 1.00                   | 3.00                   | 3.00                   |
| HOW IS CLARITY OF COMMUNICATION AND SPEED<br>OF DELIVERY?                                     | 3.00                   | 1.33                   | 1.33                   | 3.00                   | 3.00                   |
| NEATNESS AND CLARITY OF WRITING ON BLACK<br>BOARD   | 2.67                   | 1.33                   | 3.00                   | 3.00                   | 3.00                   |
| WHETHER TEACHER SOLVE OR DISCUSES<br>UNIVERSITY QUESTION PAPER IN CLASSROOM?                  | 3.00                   | 1.00                   | 2.67                   | 3.00                   | 3.00                   |
| WHETHER THE TEACHER WAS WELL PREPARED<br>FOR THE SUBJECT?                                     | 2.67                   | 1.67                   | 2.00                   | 2.67                   | 2.67                   |
| WHETHER THE TEACHER CONDUCTS LECTURES<br>REGULARLY?   | 3.00                   | 3.00                   | 3.00                   | 3.00                   | 3.00                   |
| WHETHER THE TEACHER ENCOURAGES QUESTIONS<br>FROM STUDENT AND PROVIDES SATISFACTORY<br>ANSWER? | 2.67                   | 2.33                   | 2.00                   | 3.00                   | 3.00                   |
| Total   | Avg.2.90<br>Avg %72.53 | Avg.1.73<br>Avg %43.31 | Avg.2.08<br>Avg %51.88 | Avg.3.01<br>Avg %75.22 | Avg.3.01<br>Avg %75.22 |

Total Students : 53-1.00



| BASIC MECHANICAL ENGINEERING |                        |                        |                        | ENGG CHEMISTR          | Υ.                     | ENGG MATHS II          | ENGINEERING ME         |                        |
|------------------------------|------------------------|------------------------|------------------------|------------------------|------------------------|------------------------|------------------------|------------------------|
| KADU                         | KADU SANDIP            | KANDAKE                | KHEMNER                | THANGE                 | HAJARE                 | HALNOR                 | JAGTAP                 | BHALERAO               |
| MANOJKUMAR                   | KISHOR                 | RAHUL ASHOK            | VIJAYKUMAR             | DATTATRAY              | CHANDU                 | SURESHKUMAR            | POONAM                 | AARTI UMESH            |
| 2.71                         | 3.94                   | 2.89                   | 3.10                   | 2.94                   | 3.25                   | 3.27                   | 2.77                   | 3.47                   |
| 3.15                         | 3.52                   | 3.33                   | 3.61                   | 2.97                   | 3.48                   | 3.40                   | 3.36                   | 3.21                   |
| 2.97                         | 3.50                   | 3.19                   | 3.22                   | 2.96                   | 3.34                   | 3.52                   | 3.31                   | 3.57                   |
| Avg.2.83<br>Avg %70.75       | Avg.3.55<br>Avg %88.81 | Avg.3.14<br>Avg %78.41 | Avg.3.22<br>Avg %80.50 | Avg.2.88<br>Avg %71.88 | Avg.3.20<br>Avg %79.89 | Avg.3.37<br>Avg %84.34 | Avg.3.22<br>Avg %80.47 | Avg.3.36<br>Avg %83.91 |



Principal Dr Vitnairae Vikhe Petil College of Engineering Ahmednagar

| NGINEERING M | SINEERING MECHANICS |            | ENGINEERING PH | IYSICS     | FPL-II       |            |            |            |
|--------------|---------------------|------------|----------------|------------|--------------|------------|------------|------------|
| AUTADE       | BHANDARI            | DAULE      | KAWADE         | DESAI      | DHAWALE ANIL | ANARSE     | DAHANE     | POPHALE    |
| PANKAJ       | PIYUSH              | SHASHIR    | URMILA         | SANDHYA    | RAMDAS       | KALYANI    | GANESH     | SHRUTI     |
| 3.31         | 2.63                | 2.83       | 3.88           | 3.88       | 2.60         | 3.71       | 2.75       | 3.23       |
| 3.61         | 3.09                | 3.40       | 3.31           | 3.34       | 2.33         | 3.59       | 2.42       | 3.69       |
| 3.31         | 2.62                | 3.23       | 3.25           | 3.69       | 2.69         | 3.50       | 2.21       | 3.47       |
| Avg.3.40     | Avg.2.71            | Avg.2.98   | Avg.3.33       | Avg.3.67   | Avg.2.50     | Avg.3.40   | Avg.2.25   | Avg.3.26   |
| Avg %85.03   | Avg %67.66          | Avg %74.44 | Avg %83.25     | Avg %91.81 | Avg %62.50   | Avg %85.00 | Avg %56.31 | Avg %81.47 |



Principal Dr. Vithalirao Viche Patil College of Engineering Ahmednagar

| FPL-II                 |  |
|------------------------|--|
| RAUT RAHUL<br>GANPAT   |  |
| 2.31                   |  |
| 2.61                   |  |
| 2.42                   |  |
| Avg.2.27<br>Avg %56.84 |  |



Principal Dr. Vithairao Vikhe Patil College of Engineering Ahmednagar

## ACA Year: 2017-2018 Course : B.E. Branch: INFORMATION TECHNOLOGY FEEDBACK : <u>SE IT-SEM-3-2017-18</u>

Institute : PDVVP Year : 2ND YR Semister : 3RD SEM

| on Subj>>   | COMPUTER ORG           | DIGITAL ELECTRO        | DISCRETE STRU          | FUNDAMENTALS           | PROBLEM SOLVIN         |
|---|------------------------|------------------------|------------------------|------------------------|------------------------|
| a easi  |                        | LOGIC DESIGN           |                        | TRUCTURES              | OBJECT ORIENTE         |
| · · ·   | GAYAKE                 | GUNJAL                 | POPHALE                | DAHANE                 | BAVANE ARTI            |
|   | PRATIBHA               | MONICA SHIVAJI         | SHRUTI                 | GANESH                 | BHANUDAS               |
| CLASS ROOM CONTROL AND DISCIPLINE   | 3.24                   | 3.42                   | 3.39                   | 3.24                   | 3.30                   |
| HOW DOSE THE TEACHER EXPLAIN THE SUBJECT?   | 3.31                   | 3.72                   | 3.55                   | 3.24                   | 3.59                   |
| HOW IS CLARITY OF COMMUNICATION AND SPEED<br>OF DELIVERY?                                     | 2.89                   | 3.21                   | 3.07                   | 3.14                   | 3.36                   |
| NEATNESS AND CLARITY OF WRITING ON BLACK<br>BOARD   | 3.34                   | 3.54                   | 3.29                   | 3.37                   | 3.40                   |
| WHETHER TEACHER SOLVE OR DISCUSES<br>UNIVERSITY QUESTION PAPER IN CLASSROOM?                  | 3.23                   | 3.45                   | 3.35                   | 2.77                   | 3.32                   |
| WHETHER THE TEACHER WAS WELL PREPARED<br>FOR THE SUBJECT?                                     | 3.23                   | 3.63                   | 3.47                   | 3.40                   | 3.53                   |
| WHETHER THE TEACHER CONDUCTS LECTURES<br>REGULARLY?   | 3.48                   | 3.65                   | 3.61                   | 3.48                   | 3.58                   |
| WHETHER THE TEACHER ENCOURAGES QUESTIONS<br>FROM STUDENT AND PROVIDES SATISFACTORY<br>ANSWER? | 3.13                   | 3.50                   | 3.30                   | 3.10                   | 3.40                   |
| Total   | Avg.3.23<br>Avg %80.78 | Avg.3.52<br>Avg %87.88 | Avg.3.38<br>Avg %84.47 | Avg.3.22<br>Avg %80.44 | Avg.3.44<br>Avg %85.88 |

Total Students : 53-24.00

ACA Year: 2017-2018 Course : B.E. Branch: INFORMATION TECHNOLOGY FEEDBACK : <u>SE IT II SEM 1718</u> Institute : PDVVP Year : 2ND YR Semister : 4TH SEM

| ອງ<br>Subj>>   | COMPUTER GRA | DATA STRUCTUR | ENGG MATHSIII | FOUNDATIONS C | PROCESSOR AR   |
|--|--------------|---------------|---------------|---------------|----------------|
| õ Subj>>   |              | FILES         |               | NETWORK       | AND INTERFACIN |
|  | BAVANE ARTI  | DAHANE        | JAGTAP        | GAYAKE        | GUNJAL         |
| <b>v</b>   | BHANUDAS     | GANESH        | POONAM        | PRATIBHA      | MONICA SHIVAJI |
| CLASS ROOM CONTROL AND DISCIPLINE  |              |               |               |               |                |
|  | 3.53         | 3.22          | 3.34          | 2.94          | 3.50           |
| HOW DOSE THE TEACHER EXPLAIN THE SUBJECT?                                    | 3.41         | 3.10          | 3.31          | 2.86          | 3.41           |
| HOW IS CLARITY OF COMMUNICATION AND SPEED<br>OF DELIVERY?                    | 3.40         | 3.13          | 3.23          | 2.80          | 3.20           |
| NEATNESS AND CLARITY OF WRITING ON BLACK<br>BOARD                            | 3.31         | 3.14          | 3.28          | 3.03          | 3.45           |
| WHETHER TEACHER SOLVE OR DISCUSES<br>UNIVERSITY QUESTION PAPER IN CLASSROOM? | 3.59         | 3.07          | 3.34          | 2.97          | 3.45           |



he Patil hearing

|   | COMPUTER GRA           | DATA STRUCTUR          | ENGG MATHSIII          | FOUNDATIONS O          | PROCESSOR ARC          |
|---|------------------------|------------------------|------------------------|------------------------|------------------------|
|   |                        | FILES                  |                        | NETWORK                | AND INTERFACIN         |
|   | BAVANE ARTI            | DAHANE                 | JAGTAP                 | GAYAKE                 | GUNJAL                 |
|   | BHANUDAS               | GANESH                 | POONAM                 | PRATIBHA               | MONICA SHIVAJI         |
| WHETHER THE TEACHER WAS WELL PREPARED   |                        |                        |                        |                        |                        |
| FOR THE SUBJECT?  | 3.41                   | 3.07                   | 3.24                   | 2.86                   | 3.28                   |
| WHETHER THE TEACHER CONDUCTS LECTURES<br>REGULARLY?   | 3.66                   | 3.38                   | 3.34                   | 3.21                   | 3.66                   |
| WHETHER THE TEACHER ENCOURAGES QUESTIONS<br>FROM STUDENT AND PROVIDES SATISFACTORY<br>ANSWER? | 3.39                   | 3.13                   | 3.19                   | 2.90                   | 3.29                   |
| Total   | Avg.3.46<br>Avg %86.56 | Avg.3.16<br>Avg %78.88 | Avg.3.28<br>Avg %82.09 | Avg.2.95<br>Avg %73.66 | Avg.3.41<br>Avg %85.13 |

Total Students : 53-25.00

ACA Year: 2017-2018 Course : B.E. Branch: INFORMATION TECHNOLOGY FEEDBACK : <u>TE IT-SEM-5-2017-18</u> Institute : PDVVP Year : 3RD YR Semister : 5TH SEM

| on Subj>>   | DATABASE MANA          | HUMAN-COMPUT           | OPERATING SYS          | SOFTWARE ENGI          | THEORY OF COM          |
|---|------------------------|------------------------|------------------------|------------------------|------------------------|
| o Subj>>  | SYSTEMS                | INTERACTION            |                        | AND PROJECT M          | 4                      |
| ↓<br>↓  | PUND AVINASH           | GAYAKE                 | VIDHATE                | RAUT RAHUL             | VIDHATE                |
| <b>V</b>  | ARUN                   | PRATIBHA               | DEEPAK                 | GANPAT                 | DEEPAK                 |
| CLASS ROOM CONTROL AND DISCIPLINE   |                        |                        |                        |                        |                        |
|   | 3.59                   | 3.05                   | 3.41                   | 3.32                   | 3.41                   |
| HOW DOSE THE TEACHER EXPLAIN THE SUBJECT?   | 3.54                   | 3.02                   | 3.37                   | 3.24                   | 3.37                   |
| HOW IS CLARITY OF COMMUNICATION AND SPEED<br>OF DELIVERY?                                     | 3.64                   | 3.20                   | 3.50                   | 3.31                   | 3.50                   |
| NEATNESS AND CLARITY OF WRITING ON BLACK<br>BOARD   | 3.73                   | 3.27                   | 3.27                   | 3.46                   | 3.27                   |
| WHETHER TEACHER SOLVE OR DISCUSES<br>UNIVERSITY QUESTION PAPER IN CLASSROOM?                  | 3.57                   | 3.10                   | 3.42                   | 3.05                   | 3.42                   |
| WHETHER THE TEACHER WAS WELL PREPARED<br>FOR THE SUBJECT?                                     | 3.64                   | 2.79                   | 3.39                   | 3.31                   | 3.39                   |
| WHETHER THE TEACHER CONDUCTS LECTURES<br>REGULARLY?   | 3.79                   | 3.55                   | 3.68                   | 3.60                   | 3.68                   |
| WHETHER THE TEACHER ENCOURAGES QUESTIONS<br>FROM STUDENT AND PROVIDES SATISFACTORY<br>ANSWER? | 3.61                   | 3.11                   | 3.47                   | 3.25                   | 3.47                   |
| Total   | Avg.3.64<br>Avg %90.97 | Avg.3.14<br>Avg %78.41 | Avg.3.44<br>Avg %85.97 | Avg.3.32<br>Avg %82.94 | Avg.3.44<br>Avg %85.97 |

Total Students : 53-40.00



## ACA Year: 2017-2018 Course : B.E. Branch: INFORMATION TECHNOLOGY FEEDBACK : <u>TE IT II SEM 1718</u>

Institute : PDVVP Year : 3RD YR Semister : 6TH SEM

| on Subj>>   | CLOUD COMPUT           | COMPUTER NET           | V DATA SCIENCE AI      | DESIGN AND ANA         | SYSTEM PROGRA          |
|---|------------------------|------------------------|------------------------|------------------------|------------------------|
|   |                        | TECHNOLOGY             | ANALYTICS              | ALGORITHMS             |                        |
| · · ·   | PUND AVINASH           | VIDHATE                | GAIDHANI JYOTI         | KALE MANGAL            | POPHALE                |
| Ň   | ARUN                   | DEEPAK                 | PRAFUL                 | NIVRUTTI               | SHRUTI                 |
| CLASS ROOM CONTROL AND DISCIPLINE   | 3.67                   | 3.54                   | 3.58                   | 3.33                   | 3.79                   |
| HOW DOSE THE TEACHER EXPLAIN THE SUBJECT?   | 3.77                   | 3.45                   | 3.64                   | 3.27                   | 3.36                   |
| HOW IS CLARITY OF COMMUNICATION AND SPEED<br>OF DELIVERY?                                     | 3.67                   | 3.38                   | 3.43                   | 3.24                   | 3.71                   |
| NEATNESS AND CLARITY OF WRITING ON BLACK<br>BOARD   | 3.55                   | 3.59                   | 3.64                   | 3.50                   | 3.59                   |
| WHETHER TEACHER SOLVE OR DISCUSES<br>UNIVERSITY QUESTION PAPER IN CLASSROOM?                  | 3.55                   | 3.23                   | 3.55                   | 3.45                   | 3.77                   |
| WHETHER THE TEACHER WAS WELL PREPARED<br>FOR THE SUBJECT?                                     | 3.65                   | 3.52                   | 3.65                   | 3.52                   | 3.74                   |
| WHETHER THE TEACHER CONDUCTS LECTURES<br>REGULARLY?   | 3.52                   | 3.00                   | 3.44                   | 3.36                   | 3.60                   |
| WHETHER THE TEACHER ENCOURAGES QUESTIONS<br>FROM STUDENT AND PROVIDES SATISFACTORY<br>ANSWER? | 3.64                   | 3.18                   | 3.45                   | 3.23                   | 3.59                   |
| Total   | Avg.3.63<br>Avg %90.69 | Avg.3.36<br>Avg %84.03 | Avg.3.55<br>Avg %88.69 | Avg.3.36<br>Avg %84.06 | Avg.3.64<br>Avg %91.09 |

Total Students : 53-21.00

ACA Year: 2017-2018 Course : B.E. Branch: INFORMATION TECHNOLOGY FEEDBACK : <u>BE IT-SEM-7-2017-18</u> Institute : PDVVP

# Year : 4TH YR Semister : 7TH SEM

| en Subj>>                                 | BUSINESS ANAL | INFORMATION AN | MACHINE LEARN | SOFTWARE MOD | SOFTWARE TES  |
|---|---------------|----------------|---------------|--------------|---------------|
|   | INTELLIGENCE  | SECURITY       | APPLICATIONS  | DESIGN       | QUALITY ASSUR |
| l<br>V                                    | BAVANE ARTI   | GAIDHANI JYOTI | KALE MANGAL   | POPHALE      | PUND AVINASH  |
|   | BHANUDAS      | PRAFUL         | NIVRUTTI      | SHRUTI       | ARUN          |
| CLASS ROOM CONTROL AND DISCIPLINE         |               |                |               |              |               |
|   | 3.17          | 3.67           | 3.43          | 3.64         | 3.69          |
|   |               |                |               |              |               |
| HOW DOSE THE TEACHER EXPLAIN THE SUBJECT? |               |                |               |              |               |
|   | 3.03          | 3.65           | 3.45          | 3.73         | 3.75          |
|   |               |                |               |              |               |
| HOW IS CLARITY OF COMMUNICATION AND SPEED |               |                |               |              |               |
| OF DELIVERY?                              | 3.10          | 3.57           | 3.43          | 3.52         | 3.62          |
|   |               |                |               |              |               |
|   |               |                |               |              |               |
| NEATNESS AND CLARITY OF WRITING ON BLACK  |               |                |               |              |               |
| BOARD                                     | 3.14          | 3.65           | 3.56          | 3.53         | 3.53          |
|   |               |                |               |              |               |
| WHETHER TEACHER SOLVE OR DISCUSES         |               |                |               |              |               |
| UNIVERSITY QUESTION PAPER IN CLASSROOM?   | 3.12          | 3.68           | 3.51          | 3.61         | 3.68          |
|   |               |                |               |              |               |
|   |               |                |               |              |               |



|  | Avg.3.16<br>Avg %78.97 | Avg.3.63<br>Avg %90.84 | Avg.3.49<br>Avg %87.22 | Avg.3.63<br>Avg %90.78 | Avg.3.66<br>Avg %91.41 |
|--|------------------------|------------------------|------------------------|------------------------|------------------------|
| Total                                    |                        |                        |                        |                        |                        |
| ANSWER?                                  |                        |                        |                        |                        |                        |
| FROM STUDENT AND PROVIDES SATISFACTORY   | 3.15                   | 3.56                   | 3.46                   | 3.66                   | 3.66                   |
| WHETHER THE TEACHER ENCOURAGES QUESTIONS |                        |                        |                        |                        |                        |
|  |                        |                        |                        |                        |                        |
| REGULARLY?                               | 3.41                   | 3.63                   | 3.56                   | 3.63                   | 3.59                   |
| WHETHER THE TEACHER CONDUCTS LECTURES    |                        |                        |                        |                        |                        |
|  |                        |                        |                        |                        |                        |
| FOR THE SUBJECT?                         | 3.15                   | 3.66                   | 3.51                   | 3.73                   | 3.73                   |
| WHETHER THE TEACHER WAS WELL PREPARED    |                        |                        |                        |                        |                        |
|  | BHANUDAS               | PRAFUL                 | NIVRUTTI               | SHRUTI                 | ARUN                   |
|  | BAVANE ARTI            | GAIDHANI JYOTI         | KALE MANGAL            | POPHALE                | PUND AVINASH           |
|  | INTELLIGENCE           | SECURITY               | APPLICATIONS           | DESIGN                 | QUALITY ASSURA         |
|  | BUSINESS ANALY         | INFORMATION AN         | MACHINE LEARN          | SOFTWARE MOD           | SOFTWARE TEST          |

Total Students : 53-40.00

ACA Year: 2017-2018 Course : B.E. Branch: INFORMATION TECHNOLOGY FEEDBACK : <u>BE IT II SEM\_1718</u> Institute : PDVVP Year : 4TH YR Semister : 8TH SEM

| ອິ Subj>>   | DISTRIBUTED CC         | UBIQUITOUS CON         |  |
|---|------------------------|------------------------|--|
|   | SYSTEM                 |                        |  |
| V<br>V  | RAUT RAHUL             | PUND AVINASH           |  |
| <u> </u>  | GANPAT                 | ARUN                   |  |
| CLASS ROOM CONTROL AND DISCIPLINE   | 3.22                   | 3.29                   |  |
| HOW DOSE THE TEACHER EXPLAIN THE SUBJECT?   | 3.27                   | 3.48                   |  |
| HOW IS CLARITY OF COMMUNICATION AND SPEED<br>OF DELIVERY?                                     | 3.36                   | 3.45                   |  |
| NEATNESS AND CLARITY OF WRITING ON BLACK<br>BOARD   | 3.18                   | 3.30                   |  |
| WHETHER TEACHER SOLVE OR DISCUSES<br>UNIVERSITY QUESTION PAPER IN CLASSROOM?                  | 3.22                   | 3.37                   |  |
| WHETHER THE TEACHER WAS WELL PREPARED<br>FOR THE SUBJECT?                                     | 3.00                   | 3.09                   |  |
| WHETHER THE TEACHER CONDUCTS LECTURES<br>REGULARLY?   | 3.16                   | 3.20                   |  |
| WHETHER THE TEACHER ENCOURAGES QUESTIONS<br>FROM STUDENT AND PROVIDES SATISFACTORY<br>ANSWER? | 3.33                   | 3.37                   |  |
| Total   | Avg.3.22<br>Avg %80.44 | Avg.3.32<br>Avg %82.97 |  |

Total Students : 53-39.00



Principal r Vithalrao Vikne Patil ollege of Engineering Ahmednapar

#### ACA Year: 2017-2018 Course : B.E. Branch: MECHANICAL FEEDBACK : <u>SE MECH-SEM-3-2017-18</u>

Institute : PDVVP Year : 2ND YR Semister : 3RD SEM

| ອິງ Subj>>  | COMPUTER AIDE<br>DRAWING | DMACHINE               | ENGINEERING M/         | MANUFACTURING<br>PROCESSES-I |                        |
|---|--------------------------|------------------------|------------------------|------------------------------|------------------------|
| V   | KADU                     | TAMBE SUPRIYA          | KHUBCHANDANI           | KHUBCHANDANI                 | CHOPADE                |
|   | MANOJKUMAR               | RAVINDRA               | JYOTI ASHOK            | PAYAL ASHOK                  | MRINALINI              |
| CLASS ROOM CONTROL AND DISCIPLINE   | 3.43                     | 3.64                   | 3.31                   | 3.91                         | 3.45                   |
| HOW DOSE THE TEACHER EXPLAIN THE SUBJECT?   | 3.61                     | 3.63                   | 3.46                   | 4.00                         | 3.58                   |
| HOW IS CLARITY OF COMMUNICATION AND SPEED<br>OF DELIVERY?                                     | 3.33                     | 3.45                   | 3.36                   | 3.90                         | 3.40                   |
| NEATNESS AND CLARITY OF WRITING ON BLACK<br>BOARD   | 3.41                     | 3.23                   | 3.24                   | 3.73                         | 3.45                   |
| WHETHER TEACHER SOLVE OR DISCUSES<br>UNIVERSITY QUESTION PAPER IN CLASSROOM?                  | 3.28                     | 3.40                   | 3.11                   | 3.80                         | 3.40                   |
| WHETHER THE TEACHER WAS WELL PREPARED<br>FOR THE SUBJECT?                                     | 3.45                     | 3.41                   | 3.42                   | 3.73                         | 3.27                   |
| WHETHER THE TEACHER CONDUCTS LECTURES<br>REGULARLY?   | 3.62                     | 3.95                   | 3.74                   | 4.00                         | 4.00                   |
| WHETHER THE TEACHER ENCOURAGES QUESTIONS<br>FROM STUDENT AND PROVIDES SATISFACTORY<br>ANSWER? | 3.50                     | 3.75                   | 3.27                   | 3.80                         | 3.60                   |
| Total   | Avg.3.45<br>Avg %86.34   | Avg.3.56<br>Avg %88.94 | Avg.3.36<br>Avg %84.09 | Avg.3.86<br>Avg %96.47       | Avg.3.52<br>Avg %87.97 |

Total Students : 53-30.00

ACA Year: 2017-2018 Course : B.E. Branch: MECHANICAL FEEDBACK : <u>SE MECH IISEM</u> Institute : PDVVP Year : 2ND YR Semister : 4TH SEM

| Que                      | Subj>>   | APPLIED THERM | ODYNAMICS    | ELECTRONICS AND ELECTRICAL<br>ENGINEERING |              |               |
|--------------------------|--|---------------|--------------|---|--------------|---------------|
| J.                       |  | KHARDE SUNIL  | TAGAD BHARAT | TAMBE SUPRIYA                             | GHOLAP SWATI | MUSALE        |
| <b>v</b>                 |  | BABASAHEB     | TRIMBAK      | RAVINDRA                                  | BALASAHEB    | MANJUSHREE K. |
| CLASS ROO                | M CONTROL AND DISCIPLINE                                 | 4.00          | 4.00         | 4.00                                      | 2.50         | 3.25          |
| HOW DOSE                 | THE TEACHER EXPLAIN THE SUBJECT?                         | 3.80          | 4.00         | 4.00                                      | 2.67         | 3.34          |
| HOW IS CLA<br>OF DELIVER | RITY OF COMMUNICATION AND SPEED<br>Y?                    | 4.00          | 3.50         | 4.00                                      | 3.00         | 3.50          |
| NEATNESS /<br>BOARD      | AND CLARITY OF WRITING ON BLACK                          | 3.80          | 2.71         | 3.50                                      | 2.57         | 3.22          |
|                          | EACHER SOLVE OR DISCUSES<br>QUESTION PAPER IN CLASSROOM? | 2.54          | 3.83         | 4.00                                      | 2.00         | 3.17          |



| MANUFACTURING MATERIAL SCIENCE<br>PROCESSES-I |                        |                        | STRENGTH OF M          | ATERIALS               | THERMODYNAMICS         |                        |                        |
|---|------------------------|------------------------|------------------------|------------------------|------------------------|------------------------|------------------------|
| KOHAK   | KANDAKE                | NANNAWARE              | NARWADE                | PATEKAR VIVEK          | TAMBE SUPRIYA          | KACHARE AMIT           | TAGAD BHARAT           |
| PRAVEEN                                       | RAHUL ASHOK            | DATTATRAY              | PRASHANT               | POPAT                  | RAVINDRA               | DNYANDEO               | TRIMBAK                |
| 3.34  | 3.57                   | 4.00                   | 3.36                   | 3.91                   | 3.64                   | 3.10                   | 3.57                   |
| 3.34  | 3.68                   | 3.92                   | 3.67                   | 3.73                   | 3.63                   | 3.39                   | 3.66                   |
| 3.03  | 3.55                   | 3.90                   | 3.30                   | 3.73                   | 3.45                   | 3.33                   | 3.73                   |
| 3.26  | 3.41                   | 3.55                   | 3.27                   | 3.74                   | 3.23                   | 3.13                   | 3.82                   |
| 3.53  | 3.56                   | 3.70                   | 3.70                   | 3.56                   | 3.40                   | 3.26                   | 3.42                   |
| 3.45  | 3.55                   | 3.64                   | 3.27                   | 3.81                   | 3.41                   | 3.17                   | 3.74                   |
| 3.74  | 3.74                   | 4.00                   | 4.00                   | 3.74                   | 3.95                   | 3.49                   | 3.74                   |
| 3.27  | 3.50                   | 4.00                   | 3.80                   | 3.63                   | 3.75                   | 3.34                   | 3.73                   |
| Avg.3.37<br>Avg %84.25                        | Avg.3.57<br>Avg %89.25 | Avg.3.84<br>Avg %95.97 | Avg.3.55<br>Avg %88.66 | Avg.3.73<br>Avg %93.28 | Avg.3.56<br>Avg %88.94 | Avg.3.27<br>Avg %81.83 | Avg.3.68<br>Avg %91.91 |

| ELECTRONICS A     | CS AND ELECTRICAL ENGINEERING ENGINEERING METALLURGY FLUID MECHANICS |                    |                    |                  |                        |                        |                     |                     |
|-------------------|--|--------------------|--------------------|------------------|------------------------|------------------------|---------------------|---------------------|
| NAGARE<br>SARUBAI | RAUT<br>PRIYANKA   | VIDHATE<br>KALPANA | KADU<br>MANOJKUMAR | KOHAK<br>PRAVEEN | NANNAWARE<br>DATTATRAY | BIDWE MANDAR<br>MARUTI | NAVTHAR<br>RAVINDRA | THANGE<br>DATTATRAY |
| 3.80              | 3.34   | 3.70               | 2.83               | 3.40             | 4.00                   | 3.40                   | 4.00                | 3.83                |
| 3.80              | 3.34   | 3.90               | 3.00               | 3.60             | 4.00                   | 3.80                   | 4.00                | 3.83                |
| 3.80              | 3.50   | 3.90               | 3.00               | 4.00             | 3.00                   | 4.00                   | 4.00                | 3.33                |
| 4.00              | 3.57   | 3.90               | 3.00               | 4.00             | 4.00                   | 3.80                   | 4.00                | 2.86                |
| 1.85              | 3.17   | 2.93               | 2.83               | 2.54             | 4.00                   | 2.54                   | 4.00                | 3.50                |



| THEORY OF MACHINES-I          |            |              |  |  |  |  |  |  |  |
|-------------------------------|------------|--------------|--|--|--|--|--|--|--|
| KADU SANDIP KHEMNER SURYAVANS |            |              |  |  |  |  |  |  |  |
| KISHOR                        | VIJAYKUMAR | ANIL VASUDEV |  |  |  |  |  |  |  |
| 3.20                          |            |              |  |  |  |  |  |  |  |
| 3.60                          | 4.00       | 3.83         |  |  |  |  |  |  |  |
| 3.20                          | 4.00       | 3.50         |  |  |  |  |  |  |  |
| 3.60                          | 4.00       | 2.57         |  |  |  |  |  |  |  |
| 2.46                          | 4.00       | 3.67         |  |  |  |  |  |  |  |





| Total   | Avg.3.77<br>Avg %94.19    | Avg.3.58<br>Avg %89.50  | Avg.3.94<br>Avg %98.44     | Avg.2.72<br>Avg %67.94                   | Avg.3.30<br>Avg %82.39  |
|---|---------------------------|-------------------------|----------------------------|--|-------------------------|
| WHETHER THE TEACHER ENCOURAGES QUESTIONS<br>FROM STUDENT AND PROVIDES SATISFACTORY<br>ANSWER? | 4.00                      | 3.20                    | 4.00                       | 2.60                                     | 3.10                    |
| WHETHER THE TEACHER CONDUCTS LECTURES<br>REGULARLY?   | 4.00                      | 4.00                    | 4.00                       | 3.20                                     | 3.50                    |
| WHETHER THE TEACHER WAS WELL PREPARED<br>FOR THE SUBJECT?                                     | 4.00                      | 3.40                    | 4.00                       | 3.20                                     | 3.30                    |
|   | KHARDE SUNIL<br>BABASAHEB | TAGAD BHARAT<br>TRIMBAK | TAMBE SUPRIYA<br>RAVINDRA  | ENGINEERING<br>GHOLAP SWATI<br>BALASAHEB | MUSALE<br>MANJUSHREE K. |
|   | APPLIED THERMO            | DDYNAMICS               | ELECTRONICS AND ELECTRICAL |  |                         |

Total Students : 53-5.00

ACA Year: 2017-2018 Course : B.E. Branch: MECHANICAL FEEDBACK : <u>SE MECH.</u> Institute : PDVVP Year : 2ND YR Semister : 4TH SEM

| ອິ Subj>>   | APPLIED THERMO            | DDYNAMICS               | ELECTRONICS AND ELECTRICAL ENGINEERING |                         |                        |  |
|---|---------------------------|-------------------------|--|-------------------------|------------------------|--|
|   | KHARDE SUNIL<br>BABASAHEB | TAGAD BHARAT<br>TRIMBAK | GHOLAP SWATI<br>BALASAHEB              | MUSALE<br>MANJUSHREE K. | NAGARE<br>SARUBAI      |  |
| CLASS ROOM CONTROL AND DISCIPLINE   | 3.33                      | 4.00                    | 4.00                                   | 4.00                    | 4.00                   |  |
| HOW DOSE THE TEACHER EXPLAIN THE SUBJECT?   | 3.50                      | 4.00                    | 4.00                                   | 3.67                    | 3.00                   |  |
| HOW IS CLARITY OF COMMUNICATION AND SPEED<br>OF DELIVERY?                                     | 4.00                      | 4.00                    | 4.00                                   | 3.00                    | 2.67                   |  |
| NEATNESS AND CLARITY OF WRITING ON BLACK<br>BOARD   | 2.50                      | 4.00                    | 4.00                                   | 4.00                    | 2.00                   |  |
| WHETHER TEACHER SOLVE OR DISCUSES<br>UNIVERSITY QUESTION PAPER IN CLASSROOM?                  | 3.67                      | 4.00                    | 4.00                                   | 3.50                    | 2.33                   |  |
| WHETHER THE TEACHER WAS WELL PREPARED<br>FOR THE SUBJECT?                                     | 2.86                      | 4.00                    | 4.00                                   | 3.50                    | 2.00                   |  |
| WHETHER THE TEACHER CONDUCTS LECTURES<br>REGULARLY?   | 4.00                      | 3.25                    | 3.25                                   | 3.25                    | 3.75                   |  |
| WHETHER THE TEACHER ENCOURAGES QUESTIONS<br>FROM STUDENT AND PROVIDES SATISFACTORY<br>ANSWER? | 3.50                      | 4.00                    | 3.50                                   | 3.50                    | 3.50                   |  |
| Total   | Avg.3.42<br>Avg %85.50    | Avg.3.91<br>Avg %97.66  | Avg.3.84<br>Avg %96.09                 | Avg.3.55<br>Avg %88.81  | Avg.2.91<br>Avg %72.66 |  |

Total Students : 53-2.00



Pati

| LECTRONICS AN          | ND ELECTRICAL EN       | NGINEERING             | ENGINEERING METALLURGY FLUID MECHANICS |                        |                        |                        |                         |                       |
|------------------------|------------------------|------------------------|--|------------------------|------------------------|------------------------|-------------------------|-----------------------|
| NAGARE                 | RAUT                   | VIDHATE                | KADU                                   | KOHAK                  | NANNAWARE              | BIDWE MANDAR           | NAVTHAR                 | THANGE                |
| SARUBAI                | PRIYANKA               | KALPANA                | MANOJKUMAR                             | PRAVEEN                | DATTATRAY              | MARUTI                 | RAVINDRA                | DATTATRAY             |
| 3.40                   | 3.60                   | 3.70                   | 3.60                                   | 3.80                   | 4.00                   | 3.80                   | 4.00                    | 3.00                  |
| 3.75                   | 3.60                   | 3.88                   | 3.40                                   | 3.75                   | 4.00                   | 4.00                   | 4.00                    | 3.80                  |
| 3.20                   | 3.50                   | 3.70                   | 3.00                                   | 3.20                   | 4.00                   | 3.80                   | 4.00                    | 3.00                  |
| Avg.3.45<br>Avg %86.25 | Avg.3.45<br>Avg %86.27 | Avg.3.70<br>Avg %92.50 | Avg.3.08<br>Avg %77.06                 | Avg.3.54<br>Avg %88.41 | Avg.3.88<br>Avg %96.88 | Avg.3.64<br>Avg %91.06 | Avg.4.00<br>Avg %100.00 | Avg.3.39<br>Avg %84.8 |

| ELECTRONICS A                   | ND ELECTRICAL          | ENGINEERING ME         | ETALLURGY              | FLUID MECHANIC         | S                      | THEORY OF MACHINES-I   |                             |
|---------------------------------|------------------------|------------------------|------------------------|------------------------|------------------------|------------------------|-----------------------------|
| ENGINEERING<br>RAUT<br>PRIYANKA | VIDHATE<br>KALPANA     | KADU<br>MANOJKUMAR     | KOHAK<br>PRAVEEN       | BIDWE MANDAR<br>MARUTI | THANGE<br>DATTATRAY    | KADU SANDIP<br>KISHOR  | SURYAVANSHI<br>ANIL VASUDEV |
| 4.00                            | 3.00                   | 4.00                   | 3.67                   | 3.00                   | 4.00                   | 3.67                   | 4.00                        |
| 3.67                            | 2.00                   | 3.67                   | 3.00                   | 3.00                   | 4.00                   | 3.50                   | 4.00                        |
| 4.00                            | 2.67                   | 3.00                   | 3.33                   | 3.67                   | 3.00                   | 3.67                   | 4.00                        |
| 4.00                            | 2.00                   | 3.00                   | 1.50                   | 2.00                   | 4.00                   | 2.50                   | 4.00                        |
| 4.00                            | 3.00                   | 3.50                   | 3.33                   | 3.33                   | 3.50                   | 3.67                   | 4.00                        |
| 3.50                            | 3.86                   | 3.50                   | 2.86                   | 3.14                   | 2.50                   | 2.86                   | 4.00                        |
| 3.25                            | 3.00                   | 3.25                   | 3.50                   | 3.25                   | 3.25                   | 3.50                   | 3.25                        |
| 4.00                            | 2.25                   | 3.50                   | 3.50                   | 3.25                   | 3.50                   | 3.00                   | 4.00                        |
| Avg.3.80<br>Avg %95.06          | Avg.2.72<br>Avg %68.06 | Avg.3.43<br>Avg %85.69 | Avg.3.09<br>Avg %77.16 | Avg.3.08<br>Avg %77.00 | Avg.3.47<br>Avg %86.72 | Avg.3.30<br>Avg %82.41 | Avg.3.91<br>Avg %97.66      |



| THEORY OF MAC          | HINES-I                 |                        |
|------------------------|-------------------------|------------------------|
| KADU SANDIP            | KHEMNER                 | SURYAVANSHI            |
| KISHOR                 | VIJAYKUMAR              | ANIL VASUDEV           |
| 3.40                   | 4.00                    | 3.20                   |
| 3.75                   | 4.00                    | 3.80                   |
| 3.00                   | 4.00                    | 3.00                   |
| Avg.3.28<br>Avg %81.91 | Avg.4.00<br>Avg %100.00 | Avg.3.41<br>Avg %85.13 |

GEGE OF C

Principal Dr. Vithe Patil College of Engineering Ahmednagar

| ଞ୍ଚି Subj>>                               | DESIGN OF MACH | HEAT TRANSFER |               | METROLOGY AND | THERORY ON MA |
|---|----------------|---------------|---------------|---------------|---------------|
| a out i the                               | ELEMENTS I     |               |               | CONTROL       |               |
|   | KACHARE AMIT   | KHARDE SUNIL  | WAGHMARE      | GHORPADE      | SURYAVANSHI   |
| ¥   | DNYANDEO       | BABASAHEB     | RAJESH SATISH | DATTATRAY     | ANIL VASUDEV  |
| HOW DOSE THE TEACHER EXPLAIN THE SUBJECT? |                |               |               |               |               |
|   | 2.67           | 4.00          | 4.00          | 3.00          | 4.00          |
| NEATNESS AND CLARITY OF WRITING ON BLACK  |                |               |               |               |               |
| BOARD                                     | 2.67           | 4.00          | 4.00          | 3.33          | 4.00          |
| WHETHER THE TEACHER CONDUCTS LECTURES     |                |               |               |               |               |
| REGULARLY?                                | 3.50           | 4.00          | 3.33          | 3.00          | 3.50          |
| WHETHER THE TEACHER ENCOURAGES QUESTIONS  |                |               |               |               |               |
| FROM STUDENT AND PROVIDES SATISFACTORY    | 2.40           | 3.40          | 3.40          | 2.60          | 3.40          |
| ANSWER?                                   |                |               |               |               |               |
| Total                                     | Avg.2.81       | Avg.3.85      | Avg.3.68      | Avg.2.98      | Avg.3.73      |
|   | Avg %70.25     | Avg %96.25    | Avg %92.06    | Avg %74.56    | Avg %93.13    |

Total Students : 53-2.00

ACA Year: 2017-2018 Course : B.E. Branch: MECHANICAL FEEDBACK : <u>TEMECH-SEM-7-2017-18</u> Institute : PDVVP Year : 3RD YR Semister : 5TH SEM

| ອິ Subj>>   | DESIGN OF MACI         | HINE ELEMENTS I        | HEAT TRANSFER          |                        | METROLOGY AND<br>CONTROL |  |
|---|------------------------|------------------------|------------------------|------------------------|--------------------------|--|
| Ŷ   | AHER AMRUT             | KACHARE AMIT           | KHARDE SUNIL           | WAGHMARE               | CHOPADE                  |  |
|   | SAHEBRAO               | DNYANDEO               | BABASAHEB              | RAJESH SATISH          | MRINALINI                |  |
| CLASS ROOM CONTROL AND DISCIPLINE   | 3.83                   | 3.84                   | 3.95                   | 3.87                   | 3.50                     |  |
| HOW DOSE THE TEACHER EXPLAIN THE SUBJECT?   | 3.14                   | 3.53                   | 3.62                   | 3.71                   | 2.67                     |  |
| HOW IS CLARITY OF COMMUNICATION AND SPEED<br>OF DELIVERY?                                     | 3.43                   | 3.49                   | 3.72                   | 3.69                   | 2.90                     |  |
| NEATNESS AND CLARITY OF WRITING ON BLACK<br>BOARD   | 3.47                   | 3.55                   | 3.79                   | 3.52                   | 3.32                     |  |
| WHETHER TEACHER SOLVE OR DISCUSES<br>UNIVERSITY QUESTION PAPER IN CLASSROOM?                  | 3.42                   | 3.28                   | 3.52                   | 3.67                   | 3.05                     |  |
| WHETHER THE TEACHER WAS WELL PREPARED<br>FOR THE SUBJECT?                                     | 3.33                   | 3.52                   | 3.59                   | 3.71                   | 3.00                     |  |
| WHETHER THE TEACHER CONDUCTS LECTURES<br>REGULARLY?   | 3.90                   | 3.70                   | 3.98                   | 3.87                   | 3.25                     |  |
| WHETHER THE TEACHER ENCOURAGES QUESTIONS<br>FROM STUDENT AND PROVIDES SATISFACTORY<br>ANSWER? | 3.72                   | 3.46                   | 3.86                   | 3.81                   | 3.22                     |  |
| Total   | Avg.3.53<br>Avg %88.25 | Avg.3.55<br>Avg %88.66 | Avg.3.75<br>Avg %93.78 | Avg.3.73<br>Avg %93.28 | Avg.3.11<br>Avg %77.84   |  |

Total Students : 53-45.00



Pati

| THERORY ON MA          | TURBO MACHINE          | S                      |
|------------------------|------------------------|------------------------|
| TAMBE SUPRIYA          | KADAM KAVERI           | KOTAKAR                |
| RAVINDRA               | SOMNATH                | SANDEEP                |
| 3.67                   | 3.67                   | 2.00                   |
| 4.00                   | 3.33                   | 2.75                   |
| 3.50                   | 3.33                   | 4.00                   |
| 2.60                   | 3.40                   | 2.20                   |
| Avg.3.44<br>Avg %86.06 | Avg.3.43<br>Avg %85.81 | Avg.2.74<br>Avg %68.44 |

| METROLOGY AND THERORY ON MACHINE -II |                        | TURBO MACHINES         |                        |                        |                        |                       |
|--------------------------------------|------------------------|------------------------|------------------------|------------------------|------------------------|-----------------------|
| ONTROL                               |                        |                        |                        |                        |                        |                       |
| GHORPADE                             | KOTAKAR                | SURYAVANSHI            | TAMBE SUPRIYA          | BIDWE MANDAR           | KADAM KAVERI           | KOTAKAR               |
| DATTATRAY                            | SANDEEP                | ANIL VASUDEV           | RAVINDRA               | MARUTI                 | SOMNATH                | SANDEEP               |
| 3.62                                 | 3.61                   | 3.64                   | 3.05                   | 3.72                   | 3.62                   | 3.50                  |
| 3.27                                 | 2.81                   | 3.65                   | 2.91                   | 3.05                   | 3.36                   | 2.90                  |
| 3.37                                 | 2.95                   | 3.54                   | 2.90                   | 3.14                   | 3.41                   | 3.00                  |
| 3.14                                 | 3.47                   | 3.40                   | 2.71                   | 3.68                   | 3.41                   | 3.42                  |
| 3.07                                 | 3.05                   | 3.51                   | 2.77                   | 3.53                   | 3.23                   | 3.00                  |
| 3.41                                 | 3.06                   | 3.59                   | 2.88                   | 3.28                   | 3.41                   | 2.82                  |
| 3.58                                 | 3.90                   | 3.67                   | 2.88                   | 3.95                   | 3.61                   | 4.00                  |
| 3.39                                 | 3.61                   | 3.61                   | 2.91                   | 3.56                   | 3.37                   | 3.30                  |
| Avg.3.36<br>Avg %83.91               | Avg.3.31<br>Avg %82.69 | Avg.3.58<br>Avg %89.41 | Avg.2.88<br>Avg %71.91 | Avg.3.49<br>Avg %87.22 | Avg.3.43<br>Avg %85.69 | Avg.3.24<br>Avg %81.0 |



#### ACA Year: 2017-2018 Course : B.E. Branch: MECHANICAL FEEDBACK : <u>BE3MECH</u>

#### Institute : PDVVP Year : 3RD YR Semister : 6TH SEM

| on Subj>>   | DESIGN OF MACH         | HINE ELEMENTS -I       | MANUFACTURING PROCESS-II |                        |                        |
|---|------------------------|------------------------|--------------------------|------------------------|------------------------|
| \$  | AHER AMRUT             | NANNAWARE              | NARWADE                  | CHOPADE                | KANDAKE                |
|   | SAHEBRAO               | DATTATRAY              | PRASHANT                 | MRINALINI              | RAHUL ASHOK            |
| CLASS ROOM CONTROL AND DISCIPLINE   | 2.82                   | 3.88                   | 3.75                     | 3.58                   | 3.88                   |
| HOW DOSE THE TEACHER EXPLAIN THE SUBJECT?   | 2.50                   | 3.88                   | 4.00                     | 3.85                   | 3.75                   |
| HOW IS CLARITY OF COMMUNICATION AND SPEED<br>OF DELIVERY?                                     | 3.09                   | 3.70                   | 3.96                     | 3.46                   | 3.50                   |
| NEATNESS AND CLARITY OF WRITING ON BLACK<br>BOARD   | 2.77                   | 3.88                   | 3.92                     | 3.62                   | 3.50                   |
| WHETHER TEACHER SOLVE OR DISCUSES<br>UNIVERSITY QUESTION PAPER IN CLASSROOM?                  | 2.92                   | 3.50                   | 3.92                     | 3.69                   | 3.88                   |
| WHETHER THE TEACHER WAS WELL PREPARED<br>FOR THE SUBJECT?                                     | 2.80                   | 4.00                   | 4.00                     | 3.50                   | 4.00                   |
| WHETHER THE TEACHER CONDUCTS LECTURES<br>REGULARLY?   | 2.92                   | 4.00                   | 4.00                     | 3.77                   | 3.93                   |
| WHETHER THE TEACHER ENCOURAGES QUESTIONS<br>FROM STUDENT AND PROVIDES SATISFACTORY<br>ANSWER? | 2.18                   | 3.22                   | 3.64                     | 3.29                   | 3.39                   |
| Total   | Avg.2.75<br>Avg %68.75 | Avg.3.76<br>Avg %93.94 | Avg.3.90<br>Avg %97.47   | Avg.3.60<br>Avg %89.88 | Avg.3.73<br>Avg %93.22 |

Total Students : 53-9.00

ACA Year: 2017-2018 Course : B.E. Branch: MECHANICAL FEEDBACK : <u>TE MECH II SEM</u> Institute : PDVVP Year : 3RD YR Semister : 6TH SEM

| oue S                          | ubj>>   | DESIGN OF MACH | HINE ELEMENTS -II | MANUFACTURING PROCESS-II |           |             |
|--------------------------------|---|----------------|-------------------|--------------------------|-----------|-------------|
| J.                             |   | AHER AMRUT     | NANNAWARE         | NARWADE                  | CHOPADE   | KANDAKE     |
| ¥                              |   | SAHEBRAO       | DATTATRAY         | PRASHANT                 | MRINALINI | RAHUL ASHOK |
| CLASS ROOM C                   | ONTROL AND DISCIPLINE                               | 3.00           | 3.82              | 4.00                     | 3.63      | 3.91        |
| HOW DOSE THE                   | TEACHER EXPLAIN THE SUBJECT?                        | 2.33           | 3.67              | 3.88                     | 3.88      | 3.67        |
| HOW IS CLARITY<br>OF DELIVERY? | OF COMMUNICATION AND SPEED                          | 3.00           | 3.90              | 3.88                     | 3.50      | 3.90        |
| NEATNESS AND<br>BOARD          | CLARITY OF WRITING ON BLACK                         | 3.00           | 3.82              | 3.88                     | 3.75      | 3.82        |
| -                              | HER SOLVE OR DISCUSES<br>ESTION PAPER IN CLASSROOM? | 2.50           | 3.43              | 4.00                     | 3.75      | 3.50        |



) Ine Patil Nearing

| MECHATRONICS            | ECHATRONICS NUMERICAL METHODS AND OPTIMIZATION |                        | ETHODS AND OPTIMIZATION REFRIGERATION AND AIR CONDITIONING |                        |                        | AND AIR                |
|-------------------------|--|------------------------|--|------------------------|------------------------|------------------------|
| DARANDALE<br>RAHUL ARUN | LAWARE AJIT<br>RAMBHAU                         | PATEKAR VIVEK<br>POPAT | SHAH<br>CHANDANA   | VYAVAHARE<br>SWAPNIL   | KARWANDE<br>SWAPNIL C. | KOTAKAR<br>SANDEEP     |
| 2.91                    | 3.79   | 3.00                   | 3.63   | 3.58                   | 3.07                   | 3.17                   |
| 2.36                    | 3.68   | 2.50                   | 3.13   | 3.62                   | 2.56                   | 3.23                   |
| 2.91                    | 3.81   | 3.27                   | 3.70   | 3.42                   | 2.76                   | 3.25                   |
| 2.85                    | 3.60   | 2.54                   | 3.50   | 3.62                   | 2.89                   | 3.46                   |
| 2.92                    | 3.25   | 3.00                   | 3.38   | 3.77                   | 2.78                   | 3.54                   |
| 2.80                    | 3.75   | 2.60                   | 3.63   | 3.86                   | 2.92                   | 3.21                   |
| 2.83                    | 3.75   | 2.75                   | 3.93   | 3.92                   | 3.28                   | 3.85                   |
| 2.55                    | 3.61   | 2.91                   | 3.78   | 3.43                   | 2.88                   | 2.93                   |
| Avg.2.77<br>Avg %69.16  | Avg.3.65<br>Avg %91.31                         | Avg.2.82<br>Avg %70.53 | Avg.3.59<br>Avg %89.63                                     | Avg.3.65<br>Avg %91.31 | Avg.2.89<br>Avg %72.20 | Avg.3.33<br>Avg %83.25 |

| MECHATRONICS           | MECHATRONICS           |                        | NUMERICAL METHODS AND OPTIMIZATION |                      |                        | AND AIR            |
|------------------------|------------------------|------------------------|------------------------------------|----------------------|------------------------|--------------------|
| DARANDALE<br>RAHULARUN | LAWARE AJIT<br>RAMBHAU | PATEKAR VIVEK<br>POPAT | SHAH<br>CHANDANA                   | VYAVAHARE<br>SWAPNIL | KARWANDE<br>SWAPNIL C. | KOTAKAR<br>SANDEEP |
| 3.00                   | 3.71                   | 4.00                   | 3.91                               | 3.50                 | 3.08                   | 3.50               |
| 3.67                   | 3.71                   | 3.33                   | 3.50                               | 3.75                 | 3.29                   | 4.00               |
| 2.67                   | 3.67                   | 3.33                   | 3.80                               | 3.88                 | 3.07                   | 3.88               |
| 3.00                   | 3.64                   | 3.33                   | 3.82                               | 3.25                 | 3.06                   | 3.63               |
| 2.00                   | 3.55                   | 2.00                   | 3.50                               | 3.50                 | 2.72                   | 3.88               |



|   | DESIGN OF MACHINE ELEMENTS -II |                        |                        | MANUFACTURING PROCESS-II |                        |
|---|--------------------------------|------------------------|------------------------|--------------------------|------------------------|
|   | AHER AMRUT<br>SAHEBRAO         | NANNAWARE              | NARWADE<br>PRASHANT    | CHOPADE                  | KANDAKE<br>RAHUL ASHOK |
| WHETHER THE TEACHER WAS WELL PREPARED<br>FOR THE SUBJECT?                                     | 3.00                           | 3.58                   | 3.75                   | 3.75                     | 3.58                   |
| WHETHER THE TEACHER CONDUCTS LECTURES<br>REGULARLY?   | 3.67                           | 4.00                   | 3.75                   | 3.75                     | 4.00                   |
| WHETHER THE TEACHER ENCOURAGES QUESTIONS<br>FROM STUDENT AND PROVIDES SATISFACTORY<br>ANSWER? | 2.33                           | 3.91                   | 4.00                   | 3.75                     | 3.91                   |
| Total   | Avg.2.85<br>Avg %71.34         | Avg.3.77<br>Avg %94.16 | Avg.3.89<br>Avg %97.31 | Avg.3.72<br>Avg %93.00   | Avg.3.79<br>Avg %94.66 |

Total Students : 53-10.00

ACA Year: 2017-2018 Course : B.E. Branch: MECHANICAL FEEDBACK : <u>BE MECH-SEM-7-2017-18</u>

Institute : PDVVP Year : 4TH YR Semister : 7TH SEM

| on Subj>>   | CAD CAM AND AU         | ITOMATION              | DYNAMICS OF MACHINERY  |                        |                        |
|---|------------------------|------------------------|------------------------|------------------------|------------------------|
| <b>\</b>  | GHORPADE<br>DATTATRAY  | KALE KISHOR<br>BHASKAR | VYAVAHARE<br>SWAPNIL   | KHEMNER<br>VIJAYKUMAR  | NARWADE<br>PRASHANT    |
| CLASS ROOM CONTROL AND DISCIPLINE   | 3.87                   | 3.20                   | 3.85                   | 2.80                   | 3.74                   |
| HOW DOSE THE TEACHER EXPLAIN THE SUBJECT?   | 3.73                   | 2.40                   | 4.00                   | 2.60                   | 3.43                   |
| HOW IS CLARITY OF COMMUNICATION AND SPEED<br>OF DELIVERY?                                     | 3.71                   | 2.00                   | 3.77                   | 2.33                   | 3.58                   |
| NEATNESS AND CLARITY OF WRITING ON BLACK<br>BOARD   | 3.74                   | 2.17                   | 3.31                   | 2.50                   | 3.68                   |
| WHETHER TEACHER SOLVE OR DISCUSES<br>UNIVERSITY QUESTION PAPER IN CLASSROOM?                  | 3.70                   | 2.60                   | 4.00                   | 2.60                   | 3.89                   |
| WHETHER THE TEACHER WAS WELL PREPARED<br>FOR THE SUBJECT?                                     | 3.83                   | 2.60                   | 3.77                   | 2.60                   | 3.83                   |
| WHETHER THE TEACHER CONDUCTS LECTURES<br>REGULARLY?   | 3.88                   | 3.40                   | 3.92                   | 3.40                   | 3.88                   |
| WHETHER THE TEACHER ENCOURAGES QUESTIONS<br>FROM STUDENT AND PROVIDES SATISFACTORY<br>ANSWER? | 3.90                   | 2.17                   | 3.92                   | 2.33                   | 3.87                   |
| Total   | Avg.3.80<br>Avg %94.88 | Avg.2.57<br>Avg %64.19 | Avg.3.82<br>Avg %95.44 | Avg.2.65<br>Avg %66.13 | Avg.3.74<br>Avg %93.44 |

Total Students : 53-28.00



| MECHATRONICS           |                        | NUMERICAL METH         | HODS AND OPTIM         | IZATION                | REFRIGERATION<br>CONDITIONING | AND AIR                            |
|------------------------|------------------------|------------------------|------------------------|------------------------|-------------------------------|------------------------------------|
| DARANDALE              | LAWARE AJIT            | PATEKAR VIVEK          | SHAH                   | VYAVAHARE              | KARWANDE                      | KOTAKAR                            |
| RAHUL ARUN             | RAMBHAU                | POPAT                  | CHANDANA               | SWAPNIL                | SWAPNIL C.                    | SANDEEP                            |
| 3.00                   | 3.71                   | 3.67                   | 3.75                   | 3.88                   | 2.79                          | 3.50                               |
| 3.67                   | 3.90                   | 4.00                   | 4.00                   | 3.63                   | 3.79                          | 3.75                               |
| 3.33                   | 3.74                   | 2.67                   | 3.91                   | 3.63                   | 3.50                          | 3.88                               |
| Avg.3.04<br>Avg %76.06 | Avg.3.70<br>Avg %92.52 | Avg.3.29<br>Avg %82.28 | Avg.3.77<br>Avg %94.34 | Avg.3.63<br>Avg %90.69 | Avg.3.16<br>Avg %79.02        | Avg.3.75<br>Avg %93.8 <sup>,</sup> |

| DYNAMICS OF MAREFRIGERATION AND AIR |                        |                        |  |  |  |  |
|-------------------------------------|------------------------|------------------------|--|--|--|--|
|                                     | CONDITIONING           |                        |  |  |  |  |
| PATEKAR VIVEK                       | TAGAD BHARAT           | THANGE                 |  |  |  |  |
| POPAT                               | TRIMBAK                | DATTATRAY              |  |  |  |  |
| 4.00                                | 2.80                   | 3.87                   |  |  |  |  |
| 3.92                                | 3.40                   | 3.85                   |  |  |  |  |
| 3.85                                | 2.83                   | 3.84                   |  |  |  |  |
| 3.69                                | 2.83                   | 3.83                   |  |  |  |  |
| 3.92                                | 3.00                   | 3.83                   |  |  |  |  |
| 3.54                                | 3.40                   | 3.84                   |  |  |  |  |
| 3.92                                | 3.40                   | 3.96                   |  |  |  |  |
| 3.92                                | 3.17                   | 3.91                   |  |  |  |  |
| Avg.3.85<br>Avg %96.13              | Avg.3.10<br>Avg %77.59 | Avg.3.86<br>Avg %96.61 |  |  |  |  |



Principal Dr. Vithairao Vikhe Petil College of Engineering Ahmednagar

#### ACA Year: 2017-2018 Course : B.E. Branch: MECHANICAL FEEDBACK : <u>BE MECH II SEM</u>

Institute : PDVVP Year : 4TH YR Semister : 8TH SEM

| on Subj>>   | ENERGY ENGINEERING     |                        | MECHANICAL SYSTEM DESIGN |                        |                        |
|---|------------------------|------------------------|--------------------------|------------------------|------------------------|
| \$  | TAGAD BHARAT           | WAGHMARE               | GHORPADE                 | KACHARE AMIT           | MARKAD KANIF           |
|   | TRIMBAK                | RAJESH SATISH          | DATTATRAY                | DNYANDEO               | MACHINDRA              |
| CLASS ROOM CONTROL AND DISCIPLINE   | 4.00                   | 3.90                   | 3.80                     | 4.00                   | 4.00                   |
| HOW DOSE THE TEACHER EXPLAIN THE SUBJECT?   | 3.00                   | 3.45                   | 3.40                     | 3.50                   | 3.00                   |
| HOW IS CLARITY OF COMMUNICATION AND SPEED<br>OF DELIVERY?                                     | 4.00                   | 3.80                   | 3.60                     | 4.00                   | 4.00                   |
| NEATNESS AND CLARITY OF WRITING ON BLACK<br>BOARD   | 4.00                   | 3.70                   | 3.40                     | 4.00                   | 4.00                   |
| WHETHER TEACHER SOLVE OR DISCUSES<br>UNIVERSITY QUESTION PAPER IN CLASSROOM?                  | 3.50                   | 2.95                   | 3.80                     | 2.50                   | 3.50                   |
| WHETHER THE TEACHER WAS WELL PREPARED<br>FOR THE SUBJECT?                                     | 3.00                   | 4.00                   | 3.80                     | 4.00                   | 4.00                   |
| WHETHER THE TEACHER CONDUCTS LECTURES<br>REGULARLY?   | 4.00                   | 3.67                   | 3.50                     | 4.00                   | 4.00                   |
| WHETHER THE TEACHER ENCOURAGES QUESTIONS<br>FROM STUDENT AND PROVIDES SATISFACTORY<br>ANSWER? | 3.00                   | 3.60                   | 3.40                     | 4.00                   | 3.00                   |
| Total   | Avg.3.56<br>Avg %89.06 | Avg.3.63<br>Avg %90.83 | Avg.3.59<br>Avg %89.69   | Avg.3.75<br>Avg %93.75 | Avg.3.69<br>Avg %92.19 |

Total Students : 53-4.00

ACA Year: 2017-2018 Course : B.E. Branch: MECHANICAL FEEDBACK : <u>BEMECH4YR</u>

Que ENERGY ENGINE MECHANICAL SYS Subj -->> DESIGN ¥ KACHARE AMIT WAGHMARE RAJESH SATISH DNYANDEO CLASS ROOM CONTROL AND DISCIPLINE 2.50 2.50 HOW DOSE THE TEACHER EXPLAIN THE SUBJECT? 3.25 3.50 HOW IS CLARITY OF COMMUNICATION AND SPEED 2.75 3.50 OF DELIVERY? NEATNESS AND CLARITY OF WRITING ON BLACK BOARD 2.75 2.75 WHETHER TEACHER SOLVE OR DISCUSES UNIVERSITY QUESTION PAPER IN CLASSROOM? 2.75 2.75

Institute : PDVVP Year : 4TH YR Semister : 8TH SEM

|   | ENERGY ENGINE             | MECHANICAL SYS           |
|---|---------------------------|--------------------------|
|   | WAGHMARE<br>RAJESH SATISH | KACHARE AMIT<br>DNYANDEO |
| WHETHER THE TEACHER WAS WELL PREPARED<br>FOR THE SUBJECT?                                     | 3.00                      | 3.25                     |
| WHETHER THE TEACHER CONDUCTS LECTURES<br>REGULARLY?   | 3.00                      | 3.00                     |
| WHETHER THE TEACHER ENCOURAGES QUESTIONS<br>FROM STUDENT AND PROVIDES SATISFACTORY<br>ANSWER? | 3.75                      | 3.50                     |
| Total   | Avg.2.97<br>Avg %74.22    | Avg.3.09<br>Avg %77.34   |

Total Students : 53-4.00

Principal Dr.Vithairso Vikne Patil College of Engineering, Abmednagar



\_\_\_\_\_





# **R. VITHALRAGNARKINEERPANIG COLLEGE OF** <sup>2</sup>O MIDC, VILAD GHAT, AHMEDNAGAR - 414111

C)

# **Staff Wise Feedback**

Feedback for the year : 2018-2019 Branch : CIVIL Year : 3RD YR

# Staff Name : KAWADE URMILA RAJARAM

Feedback : TE CIVIL\_2018-19 SEM I

#### Subject : STRUCTURAL DESIGN I

For Section : A

| Rating | Rating %   |
|--------|--|
| 3.65   | 91.25 %  |
| 3.23   | 80.75 %  |
| 3.45   | 86.25 %  |
| 3.68   | 92.00 %  |
| 3.57   | 89.25 %  |
| 3.60   | 90.00 %  |
| 3.63   | 90.75 %  |
| 3.45   | 86.25 %  |
|        | 3.65<br>3.23<br>3.45<br>3.68<br>3.57<br>3.60<br>3.63 |

Total No Of Students : 16

#### All Question Average Rating :

88.31 %

3.53

Subject : STRUCTURAL ANALYSIS II

## Staff Name : DAULE SHASHIR NAMDEO Feedback : TE CIVIL 2018-19 SEM I

For Section : A

| Questions   |      | Rating % |  |
|---|------|----------|--|
| CLASS ROOM CONTROL AND DISCIPLINE   | 3.75 | 93.75 %  |  |
| HOW DOSE THE TEACHER EXPLAIN THE SUBJECT?   | 3.27 | 81.75 %  |  |
| HOW IS CLARITY OF COMMUNICATION AND SPEED OF DELIVERY?                                  | 3.55 | 88.75 %  |  |
| NEATNESS AND CLARITY OF WRITING ON BLACK BOARD  | 3.74 | 93.50 %  |  |
| WHETHER TEACHER SOLVE OR DISCUSES UNIVERSITY QUESTION PAPER IN CLASSROOM?               | 3.95 | 98.75 %  |  |
| WHETHER THE TEACHER WAS WELL PREPARED FOR THE SUBJECT?                                  | 3.60 | 90.00 %  |  |
| WHETHER THE TEACHER CONDUCTS LECTURES REGULARLY?  | 3.84 | 96.00 %  |  |
| WHETHER THE TEACHER ENCOURAGES QUESTIONS FROM STUDENT AND PROVIDES SATISFACTORY ANSWER? | 3.60 | 90.00 %  |  |

Total No Of Students : 16

All Question Average Rating : 3.66

91.56 %

Staff Name : AYAN ASIMKUMAR SENGUPTA

Feedback : TE CIVIL\_2018-19 SEM I

Subject : FLUID MECHANICS II For Section : A

| Rating | Rating %   |
|--------|--|
| 3.30   | 82.50 %  |
| 3.18   | 79.50 %  |
| 3.10   | 77.50 %  |
| 3.42   | 85.50 %  |
| 3.05   | 76.25 %  |
| 3.30   | 82.50 %  |
| 3.37   | 84.25 %  |
| 3.15   | 78.75 %  |
|        | in failtea-  |
|        | 3.30<br>3.18<br>3.10<br>3.42<br>3.05<br>3.30<br>3.37 |

Questions



to Pati

ACAD-R-14 Rev-00 Date-15/06/2017 Page 1 of 33

Rating

Rating

Powered by SyNchRoniK Inc., Nagpur

| 2.50 | 62.50 %  |
|------|--|
| 2.50 | 62.50 %  |
| 2.50 | 62.50 %  |
| 2.50 | 62.50 %  |
| 2.50 | 62.50 %  |
| 2.50 | 62.50 %  |
| 2.50 | 62.50 %  |
| 2.50 | 62.50 %  |
|      | 2.50<br>2.50<br>2.50<br>2.50<br>2.50<br>2.50<br>2.50 |

All Question Average Rating : 2.87

71.67 %

#### Staff Name : BHANDARI PIYUSH KHUSHALCHAND

Subject : GEOTECHNICAL ENGINEERING For Section : B

Feedback : SE CIVIL\_2018-19\_SEM I

| Questions  | Rating                               | Rating %  |
|--|--------------------------------------|---|
| CLASS ROOM CONTROL AND DISCIPLINE  | 3.66                                 | 91.50 %   |
| HOW DOSE THE TEACHER EXPLAIN THE SUBJECT?  | 3.71                                 | 92.75 %   |
| HOW IS CLARITY OF COMMUNICATION AND SPEED OF DELIVERY?   | 3.79                                 | 94.75 %   |
| NEATNESS AND CLARITY OF WRITING ON BLACK BOARD   | 3.67                                 | 91.75 %   |
| WHETHER TEACHER SOLVE OR DISCUSES UNIVERSITY QUESTION PAPER IN CLASSROOM?  | 3.57                                 | 89.25 %   |
| WHETHER THE TEACHER WAS WELL PREPARED FOR THE SUBJECT?   | 3.79                                 | 94.75 %   |
| WHETHER THE TEACHER CONDUCTS LECTURES REGULARLY?   | 3.79                                 | 94.75 %   |
| WHETHER THE TEACHER ENCOURAGES QUESTIONS FROM STUDENT AND PROVIDES SATISFACTORY ANSWER?  | 3.68                                 | 92.00 %   |
| Feedback : TE CIVIL_2018-19 SEM I For Section : A  | 1.54 -513                            | 5. B  |
| Feedback : TE CIVIL_2018-19 SEM I For Section : A Questions  | Rating                               | Rating %  |
|  | Rating<br>3.45                       | <b>Rating %</b><br>86.25 %                          |
| Questions  |                                      |   |
| Questions<br>CLASS ROOM CONTROL AND DISCIPLINE   | 3.45                                 | 86.25 %   |
| Questions<br>CLASS ROOM CONTROL AND DISCIPLINE<br>HOW DOSE THE TEACHER EXPLAIN THE SUBJECT?  | 3.45<br>3.36                         | 86.25 %<br>84.00 %                                  |
| Questions<br>CLASS ROOM CONTROL AND DISCIPLINE<br>HOW DOSE THE TEACHER EXPLAIN THE SUBJECT?<br>HOW IS CLARITY OF COMMUNICATION AND SPEED OF DELIVERY?  | 3.45<br>3.36<br>3.45                 | 86.25 %<br>84.00 %<br>86.25 %<br>94.75 %            |
| Questions<br>CLASS ROOM CONTROL AND DISCIPLINE<br>HOW DOSE THE TEACHER EXPLAIN THE SUBJECT?<br>HOW IS CLARITY OF COMMUNICATION AND SPEED OF DELIVERY?<br>NEATNESS AND CLARITY OF WRITING ON BLACK BOARD  | 3.45<br>3.36<br>3.45<br>3.79         | 86.25 %<br>84.00 %<br>86.25 %                       |
| Questions<br>CLASS ROOM CONTROL AND DISCIPLINE<br>HOW DOSE THE TEACHER EXPLAIN THE SUBJECT?<br>HOW IS CLARITY OF COMMUNICATION AND SPEED OF DELIVERY?<br>NEATNESS AND CLARITY OF WRITING ON BLACK BOARD<br>WHETHER TEACHER SOLVE OR DISCUSES UNIVERSITY QUESTION PAPER IN CLASSROOM? | 3.45<br>3.36<br>3.45<br>3.79<br>3.81 | 86.25 %<br>84.00 %<br>86.25 %<br>94.75 %<br>95.25 % |

Total No Of Students : 35 All Question Average Rating : 3.65 91.25 %

## Staff Name : NIMBALKAR PRIYANKA VIKRAM Feedback : SE CIVIL\_2018-19\_SEM I

For Section : B

Subject : STRENGTH OF MATERIALS

| Questions   | Rating | Rating % |
|---|--------|----------|
| CLASS ROOM CONTROL AND DISCIPLINE   | 3.57   | 89.25 %  |
| HOW DOSE THE TEACHER EXPLAIN THE SUBJECT?   | 3.58   | 89.50 %  |
| HOW IS CLARITY OF COMMUNICATION AND SPEED OF DELIVERY?                                  | 3.58   | 89.50 %  |
| NEATNESS AND CLARITY OF WRITING ON BLACK BOARD  | 3.58   | 89.50 %  |
| WHETHER TEACHER SOLVE OR DISCUSES UNIVERSITY QUESTION PAPER IN CLASSROOM?               | 3.48   | 87.00 %  |
| WHETHER THE TEACHER WAS WELL PREPARED FOR THE SUBJECT?                                  | 3.62   | 90.50 %  |
| WHETHER THE TEACHER CONDUCTS LECTURES REGULARLY?  | 3.74   | 93.50 %  |
| WHETHER THE TEACHER ENCOURAGES QUESTIONS FROM STUDENT AND PROVIDES SATISFACTORY ANSWER? | 3.45   | 86.25 %  |



#### All Question Average Rating : 3.58

89.38 %

## Staff Name : BHALERAO AARTI UMESH Feedback : TE CIVIL\_2018-19 SEM I

Subject : STRUCTURAL DESIGN I For Section : B

| 2.50 | 62.50 %                              |
|------|--------------------------------------|
| 2.50 |                                      |
| 2.50 | 62.50 %                              |
| 2.50 | 62.50 %                              |
| 2.50 | 62.50 %                              |
| 2.50 | 62.50 %                              |
| 2.50 | 62.50 %                              |
| 2.50 | 62.50 %                              |
| 2.50 | 62.50 %                              |
|      | 2.50<br>2.50<br>2.50<br>2.50<br>2.50 |

#### Total No Of Students : 2

All Question Average Rating : 2.50

62.50 %

Staff Name : PATHARE DIPAK SANJAY

Subject : STRENGTH OF MATERIALS

Feedback : SE CIVIL\_2018-19\_SEM I

For Section : A

| Questions  | Rating                               | Rating %  |
|--|--------------------------------------|---|
| CLASS ROOM CONTROL AND DISCIPLINE  | 3.86                                 | 96.50 %   |
| HOW DOSE THE TEACHER EXPLAIN THE SUBJECT?  | 3.51                                 | 87.75 %   |
| HOW IS CLARITY OF COMMUNICATION AND SPEED OF DELIVERY?   | 3.70                                 | 92.50 %   |
| NEATNESS AND CLARITY OF WRITING ON BLACK BOARD   | 3.22                                 | 80.50 %   |
| WHETHER TEACHER SOLVE OR DISCUSES UNIVERSITY QUESTION PAPER IN CLASSROOM?  | 3.82                                 | 95.50 %   |
| WHETHER THE TEACHER WAS WELL PREPARED FOR THE SUBJECT?   | 3.88                                 | 97.00 %   |
| WHETHER THE TEACHER CONDUCTS LECTURES REGULARLY?   | 3.73                                 | 93.25 %   |
| WHETHER THE TEACHER ENCOURAGES QUESTIONS FROM STUDENT AND PROVIDES   | 3.86                                 | 96.50 %   |
| SATISFACTORY ANSWER? Feedback : SE CIVIL_2018-19_SEM I For Section : B   | Distantian and                       |   |
|  | Rating                               | Rating %  |
| Feedback : SE CIVIL_2018-19_SEM I For Section : B  | Rating<br>3.68                       | Rating %<br>92.00 %                                 |
| Feedback : SE CIVIL_2018-19_SEM I For Section : B Questions  |                                      | 92.00 %   |
| Feedback : SE CIVIL_2018-19_SEM I       For Section : B         Questions       CLASS ROOM CONTROL AND DISCIPLINE  | 3.68                                 | 92.00 %<br>96.25 %                                  |
| Feedback : SE CIVIL_2018-19_SEM I       For Section : B         Questions       Class ROOM CONTROL AND DISCIPLINE         HOW DOSE THE TEACHER EXPLAIN THE SUBJECT?       Explain the subject for subject for the subject for the subject for th | 3.68<br>3.85                         | 92.00 %<br>96.25 %<br>95.50 %                       |
| Feedback : SE CIVIL_2018-19_SEM I       For Section : B         Questions         CLASS ROOM CONTROL AND DISCIPLINE         HOW DOSE THE TEACHER EXPLAIN THE SUBJECT?       HOW IS CLARITY OF COMMUNICATION AND SPEED OF DELIVERY?   | 3.68<br>3.85<br>3.82                 | 92.00 %<br>96.25 %<br>95.50 %<br>92.25 %            |
| Feedback : SE CIVIL_2018-19_SEM I       For Section : B         Questions         CLASS ROOM CONTROL AND DISCIPLINE         HOW DOSE THE TEACHER EXPLAIN THE SUBJECT?       HOW IS CLARITY OF COMMUNICATION AND SPEED OF DELIVERY?         NEATNESS AND CLARITY OF WRITING ON BLACK BOARD       Section : D  | 3.68<br>3.85<br>3.82<br>3.69         | An-contraction of the                               |
| Feedback : SE CIVIL_2018-19_SEM I       For Section : B         Questions  | 3.68<br>3.85<br>3.82<br>3.69<br>3.66 | 92.00 %<br>96.25 %<br>95.50 %<br>92.25 %<br>91.50 % |

#### Total No Of Students : 39

#### Staff Name : MULIK NANA MAHADEV

# Subject : BUILDING TECHNOLOGY AND MATERIALS

Feedback : SE CIVIL\_2018-19\_SEM I

For Section : A

All Question Average Rating : 3.72

e Pati

| Questions  | Rating | Rating % |
|--|--------|----------|
| CLASS ROOM CONTROL AND DISCIPLINE                      | 3.30   | 82.50 %  |
| HOW DOSE THE TEACHER EXPLAIN THE SUBJECT?              | 3.08   | 77.00 %  |
| HOW IS CLARITY OF COMMUNICATION AND SPEED OF DELIVERY? | 3.16   | 79.00 %  |



ACAD-R-14 Rev-00 Date-15/06/2017

93.11 %

| NEATNESS AND CLARITY OF WRITING ON BLACK BOARD  | 2.60 | 65.00 % |
|---|------|---------|
| WHETHER TEACHER SOLVE OR DISCUSES UNIVERSITY QUESTION PAPER IN CLASSROOM?               | 3.50 | 87.50 % |
| WHETHER THE TEACHER WAS WELL PREPARED FOR THE SUBJECT?                                  | 3.54 | 88.50 % |
| WHETHER THE TEACHER CONDUCTS LECTURES REGULARLY?  | 3.77 | 94.25 % |
| WHETHER THE TEACHER ENCOURAGES QUESTIONS FROM STUDENT AND PROVIDES SATISFACTORY ANSWER? | 3.56 | 89.00 % |

All Question Average Rating : 3.31 82.84 %

Staff Name : JAMALE ANJALI HARISHCHANDRA

Subject : SURVEYING

Feedback : SE CIVIL\_2018-19\_SEM I

For Section : A

| Questions   | Rating | Rating % |
|---|--------|----------|
| CLASS ROOM CONTROL AND DISCIPLINE   | 3.22   | 80.50 %  |
| HOW DOSE THE TEACHER EXPLAIN THE SUBJECT?   | 2.92   | 73.00 %  |
| HOW IS CLARITY OF COMMUNICATION AND SPEED OF DELIVERY?                                  | 3.13   | 78.25 %  |
| NEATNESS AND CLARITY OF WRITING ON BLACK BOARD  | 2.62   | 65.50 %  |
| WHETHER TEACHER SOLVE OR DISCUSES UNIVERSITY QUESTION PAPER IN CLASSROOM?               | 3.21   | 80.25 %  |
| WHETHER THE TEACHER WAS WELL PREPARED FOR THE SUBJECT?                                  | 3.54   | 88.50 %  |
| WHETHER THE TEACHER CONDUCTS LECTURES REGULARLY?  | 3.65   | 91.25 %  |
| WHETHER THE TEACHER ENCOURAGES QUESTIONS FROM STUDENT AND PROVIDES SATISFACTORY ANSWER? | 3.41   | 85.25 %  |
|   |        | N.       |

Total No Of Students : 24

Subject : STRUCTURAL ANALYSIS II

All Question Average Rating : 3.21 80.31 %

Staff Name : CHAVAN PRASHANT ANIL Feedback : TE CIVIL\_2018-19 SEM I

For Section : B

| Questions   | Rating | Rating % |
|---|--------|----------|
| CLASS ROOM CONTROL AND DISCIPLINE   | 2.50   | 62.50 %  |
| HOW DOSE THE TEACHER EXPLAIN THE SUBJECT?   | 2.50   | 62.50 %  |
| HOW IS CLARITY OF COMMUNICATION AND SPEED OF DELIVERY?                                  | 2.50   | 62.50 %  |
| NEATNESS AND CLARITY OF WRITING ON BLACK BOARD  | 2.50   | 62.50 %  |
| WHETHER TEACHER SOLVE OR DISCUSES UNIVERSITY QUESTION PAPER IN CLASSROOM?               | 2.50   | 62.50 %  |
| WHETHER THE TEACHER WAS WELL PREPARED FOR THE SUBJECT?                                  | 2.50   | 62.50 %  |
| WHETHER THE TEACHER CONDUCTS LECTURES REGULARLY?  | 2.50   | 62.50 %  |
| WHETHER THE TEACHER ENCOURAGES QUESTIONS FROM STUDENT AND PROVIDES SATISFACTORY ANSWER? | 2.50   | 62.50 %  |

Total No Of Students : 2

All Question Average Rating : 2.50

62.50 %

Staff Name : KANAWADE BHIMAJI DASHRATH

# Feedback : TE CIVIL\_2018-19 SEM I

Subject : INFRASTRUCTURE ENGINEERING For Section : A

| Questions   | Rating | Rating %  |
|---|--------|-----------|
| CLASS ROOM CONTROL AND DISCIPLINE   | 3.15   | 78.75 %   |
| HOW DOSE THE TEACHER EXPLAIN THE SUBJECT?   | 2.86   | 71.50 %   |
| HOW IS CLARITY OF COMMUNICATION AND SPEED OF DELIVERY?                                  | 2.90   | - 72.50 % |
| NEATNESS AND CLARITY OF WRITING ON BLACK BOARD  | 3.16   | 79.00 %   |
| WHETHER TEACHER SOLVE OR DISCUSES UNIVERSITY QUESTION PAPER IN CLASSROOM?               | 3.19   | 79.75 %   |
| WHETHER THE TEACHER WAS WELL PREPARED FOR THE SUBJECT?                                  | 3.20   | 80.00 %   |
| WHETHER THE TEACHER CONDUCTS LECTURES REGULARLY?  | 3.32   | 83.00 %   |
| WHETHER THE TEACHER ENCOURAGES QUESTIONS FROM STUDENT AND PROVIDES SATISFACTORY ANSWER? | 3.15   | 78.75 %   |



#### Feedback : TE CIVIL\_2018-19 SEM I

| Questions   | Rating | Rating % |
|---|--------|----------|
| CLASS ROOM CONTROL AND DISCIPLINE   | 2.50   | 62.50 %  |
| HOW DOSE THE TEACHER EXPLAIN THE SUBJECT?   | 2.50   | 62.50 %  |
| HOW IS CLARITY OF COMMUNICATION AND SPEED OF DELIVERY?                                  | 2.50   | 62.50 %  |
| NEATNESS AND CLARITY OF WRITING ON BLACK BOARD  | 2.50   | 62.50 %  |
| WHETHER TEACHER SOLVE OR DISCUSES UNIVERSITY QUESTION PAPER IN CLASSROOM?               | 2.50   | 62.50 %  |
| WHETHER THE TEACHER WAS WELL PREPARED FOR THE SUBJECT?                                  | 2.50   | 62.50 %  |
| WHETHER THE TEACHER CONDUCTS LECTURES REGULARLY?  | 2.50   | 62.50 %  |
| WHETHER THE TEACHER ENCOURAGES QUESTIONS FROM STUDENT AND PROVIDES SATISFACTORY ANSWER? | 2.50   | 62.50 %  |

#### Total No Of Students : 16

#### All Question Average Rating : 2.81

70.20 %

Staff Name : KALE KISHOR BHASKAR Feedback : BE MECH\_2018-19 SEM I Subject : CAD CAM AND AUTOMATION For Section : B

| Questions   | Rating | Rating % |
|---|--------|----------|
| CLASS ROOM CONTROL AND DISCIPLINE   | 3.27   | 81.75 %  |
| HOW DOSE THE TEACHER EXPLAIN THE SUBJECT?   | 3.27   | 81.75 %  |
| HOW IS CLARITY OF COMMUNICATION AND SPEED OF DELIVERY?                                  | 3.02   | 75.50 %  |
| NEATNESS AND CLARITY OF WRITING ON BLACK BOARD  | 3.27   | 81.75 %  |
| WHETHER TEACHER SOLVE OR DISCUSES UNIVERSITY QUESTION PAPER IN CLASSROOM?               | 2.80   | 70.00 %  |
| WHETHER THE TEACHER WAS WELL PREPARED FOR THE SUBJECT?                                  | 2.27   | 56.75 %  |
| WHETHER THE TEACHER CONDUCTS LECTURES REGULARLY?  | 3.33   | 83.25 %  |
| WHETHER THE TEACHER ENCOURAGES QUESTIONS FROM STUDENT AND PROVIDES SATISFACTORY ANSWER? | 3.26   | 81.50 %  |

Total No Of Students : 31

#### All Question Average Rating : 3.06

76.53 %

## Staff Name : NAVTHAR RAVINDRA RAMBHAU Feedback : FE(2018-19) SEM-I

Subject : ENGG GRAPHICS

For Section : B

| Questions   | Rating | Rating % |
|---|--------|----------|
| CLASS ROOM CONTROL AND DISCIPLINE   | 3.79   | 94.75 %  |
| HOW DOSE THE TEACHER EXPLAIN THE SUBJECT?   | 3.67   | 91.75 %  |
| HOW IS CLARITY OF COMMUNICATION AND SPEED OF DELIVERY?                                  | 3.54   | 88.50 %  |
| NEATNESS AND CLARITY OF WRITING ON BLACK BOARD  | 3.65   | 91.25 %  |
| WHETHER TEACHER SOLVE OR DISCUSES UNIVERSITY QUESTION PAPER IN CLASSROOM?               | 3.63   | 90.75 %  |
| WHETHER THE TEACHER WAS WELL PREPARED FOR THE SUBJECT?                                  | 3.74   | 93.50 %  |
| WHETHER THE TEACHER CONDUCTS LECTURES REGULARLY?  | 3.90   | 97.50 %  |
| WHETHER THE TEACHER ENCOURAGES QUESTIONS FROM STUDENT AND PROVIDES SATISFACTORY ANSWER? | 3.67   | 91.75 %  |

Total No Of Students : 21

# Staff Name : MAGAR SUSHEEL MAHADAVRAO

#### Subject : ENGG GRAPHICS

Feedback : FE(2018-19) SEM-I

For Section : C

All Question Average Rating : 3.70

| Rating | Rating %     |
|--------|--------------|
| 3.13   | 78.25 %      |
| 3.15   | 78.75 %      |
| 3.03   | 75.75 %      |
|        | 3.13<br>3.15 |





ACAD-R-14 Rev-00 Date-15/06/2017

92.47 %

| NEATNESS AND CLARITY OF WRITING ON BLACK BOARD   | 3.00 | 75.00 % |
|--|------|---------|
| WHETHER TEACHER SOLVE OR DISCUSES UNIVERSITY QUESTION PAPER IN CLASSROOM?                  | 3.46 | 86.50 % |
| WHETHER THE TEACHER WAS WELL PREPARED FOR THE SUBJECT?                                     | 3.70 | 92.50 % |
| WHETHER THE TEACHER CONDUCTS LECTURES REGULARLY?   | 3.32 | 83.00 % |
| WHETHER THE TEACHER ENCOURAGES QUESTIONS FROM STUDENT AND PROVIDES<br>SATISFACTORY ANSWER? | 3.18 | 79.50 % |

All Question Average Rating : 3.25

81.16 %

Staff Name : NARWADE PRASHANT ANNASAHEB

Subject : DYNAMICS OF MACHINERY

Feedback : BE MECH\_2018-19 SEM I

For Section : A

| Questions   | Rating | Rating % |
|---|--------|----------|
| CLASS ROOM CONTROL AND DISCIPLINE   | 3.78   | 94.50 %  |
| HOW DOSE THE TEACHER EXPLAIN THE SUBJECT?   | 3.91   | 97.75 %  |
| HOW IS CLARITY OF COMMUNICATION AND SPEED OF DELIVERY?                                  | 3.85   | 96.25 %  |
| NEATNESS AND CLARITY OF WRITING ON BLACK BOARD  | 3.88   | 97.00 %  |
| WHETHER TEACHER SOLVE OR DISCUSES UNIVERSITY QUESTION PAPER IN CLASSROOM?               | 4.00   | 100.00 % |
| WHETHER THE TEACHER WAS WELL PREPARED FOR THE SUBJECT?                                  | 4.00   | 100.00 % |
| WHETHER THE TEACHER CONDUCTS LECTURES REGULARLY?  | 3.96   | 99.00 %  |
| WHETHER THE TEACHER ENCOURAGES QUESTIONS FROM STUDENT AND PROVIDES SATISFACTORY ANSWER? | 3.86   | 96.50 %  |

Total No Of Students : 23

## All Question Average Rating : 3.91

Subject : ENGG GRAPHICS

97.63 %

## Staff Name : SHAH CHANDANA RAMESHCHANDRA

Feedback : FE(2018-19) SEM-I

For Section : A

Rating Questions Rating % 3.58 89.50 % CLASS ROOM CONTROL AND DISCIPLINE 3.25 HOW DOSE THE TEACHER EXPLAIN THE SUBJECT? 81.25 % 3.55 88.75 % HOW IS CLARITY OF COMMUNICATION AND SPEED OF DELIVERY? NEATNESS AND CLARITY OF WRITING ON BLACK BOARD 3.52 88.00 % 3.13 78.25 % WHETHER TEACHER SOLVE OR DISCUSES UNIVERSITY OUESTION PAPER IN CLASSROOM? WHETHER THE TEACHER WAS WELL PREPARED FOR THE SUBJECT? 3.50 87.50 % 88.00 % WHETHER THE TEACHER CONDUCTS LECTURES REGULARLY? 3.52 3.58 89.50 % WHETHER THE TEACHER ENCOURAGES QUESTIONS FROM STUDENT AND PROVIDES SATISFACTORY ANSWER? Feedback : BE MECH\_2018-19 SEM I For Section : A Ouestions Rating Rating % 3.48 87.00 % CLASS ROOM CONTROL AND DISCIPLINE HOW DOSE THE TEACHER EXPLAIN THE SUBJECT? 3.55 88.75 % 3.50 87.50 % HOW IS CLARITY OF COMMUNICATION AND SPEED OF DELIVERY? 3.62 90.50 % NEATNESS AND CLARITY OF WRITING ON BLACK BOARD WHETHER TEACHER SOLVE OR DISCUSES UNIVERSITY QUESTION PAPER IN CLASSROOM? 3.54 88.50 % WHETHER THE TEACHER WAS WELL PREPARED FOR THE SUBJECT? 3.76 94.00 % WHETHER THE TEACHER CONDUCTS LECTURES REGULARLY? 3.48 87.00 % WHETHER THE TEACHER ENCOURAGES QUESTIONS FROM STUDENT AND PROVIDES 3.50 87.50 % SATISFACTORY ANSWER? Feedback : BE MECH\_2018-19 SEM I For Section : B Questions Rating Rating % 3.27 81.75 % CLASS ROOM CONTROL AND DISCIPLINE

Principal Vithalrao Vikhe Patil lege of Enginearing Appredictance

| HOW DOSE THE TEACHER EXPLAIN THE SUBJECT?   | 3.21 | 80.25 % |
|---|------|---------|
| HOW IS CLARITY OF COMMUNICATION AND SPEED OF DELIVERY?                                  | 3.22 | 80.50 % |
| NEATNESS AND CLARITY OF WRITING ON BLACK BOARD  | 3.28 | 82.00 % |
| WHETHER TEACHER SOLVE OR DISCUSES UNIVERSITY QUESTION PAPER IN CLASSROOM?               | 2.75 | 68.75 % |
| WHETHER THE TEACHER WAS WELL PREPARED FOR THE SUBJECT?                                  | 2.33 | 58.25 % |
| WHETHER THE TEACHER CONDUCTS LECTURES REGULARLY?  | 3.22 | 80.50 % |
| WHETHER THE TEACHER ENCOURAGES QUESTIONS FROM STUDENT AND PROVIDES SATISFACTORY ANSWER? | 3.00 | 75.00 % |

All Question Average Rating : 3.35

83.69 %

 Rating %

 92.75 %

 73.75 %

 89.25 %

 92.25 %

 92.75 %

 84.75 %

 100.00 %

 91.00 %

#### Staff Name : THANGE DATTATRAY BHASKAR

Feedback : TE MECH\_2018-19 SEM I

For Section : B

Subject : TURBO MACHINES

| Questions   | Rating |
|---|--------|
| CLASS ROOM CONTROL AND DISCIPLINE   | 3.71   |
| HOW DOSE THE TEACHER EXPLAIN THE SUBJECT?   | 2.95   |
| HOW IS CLARITY OF COMMUNICATION AND SPEED OF DELIVERY?                                  | 3.57   |
| NEATNESS AND CLARITY OF WRITING ON BLACK BOARD  | 3.69   |
| WHETHER TEACHER SOLVE OR DISCUSES UNIVERSITY QUESTION PAPER IN CLASSROOM?               | 3.71   |
| WHETHER THE TEACHER WAS WELL PREPARED FOR THE SUBJECT?                                  | 3.39   |
| WHETHER THE TEACHER CONDUCTS LECTURES REGULARLY?  | 4.00   |
| WHETHER THE TEACHER ENCOURAGES QUESTIONS FROM STUDENT AND PROVIDES SATISFACTORY ANSWER? | 3.64   |

Total No Of Students : 15

All Question Average Rating : 3.58

89.56 %

Staff Name : WAGHMARE RAJESH SATISH

Feedback : FE(2018-19) SEM-I

For Section : D

Subject : ENGG GRAPHICS

| Questions  | Rating                               | Rating %   |
|--|--------------------------------------|--|
| CLASS ROOM CONTROL AND DISCIPLINE  | 3.59                                 | 89.75 %  |
| HOW DOSE THE TEACHER EXPLAIN THE SUBJECT?  | 3.44                                 | 86.00 %  |
| HOW IS CLARITY OF COMMUNICATION AND SPEED OF DELIVERY?   | 3.32                                 | 83.00 %  |
| NEATNESS AND CLARITY OF WRITING ON BLACK BOARD   | 3.28                                 | 82.00 %  |
| WHETHER TEACHER SOLVE OR DISCUSES UNIVERSITY QUESTION PAPER IN CLASSROOM?  | 2.98                                 | 74.50 %  |
| WHETHER THE TEACHER WAS WELL PREPARED FOR THE SUBJECT?   | 3.50                                 | 87.50 %  |
| WHETHER THE TEACHER CONDUCTS LECTURES REGULARLY?   | 3.08                                 | 77.00 %  |
| WHETHER THE TEACHER ENCOURAGES QUESTIONS FROM STUDENT AND PROVIDES SATISFACTORY ANSWER?  | 3.61                                 | 90.25 %  |
| Feedback : TE MECH_2018-19 SEM I     For Section : B   |                                      | evendenty.   |
|  | Rating                               | Rating %   |
| Feedback : TE MECH_2018-19 SEM I For Section : B   | Rating<br>4.00                       | Rating %   |
| Feedback : TE MECH_2018-19 SEM I For Section : B Questions   |                                      | 1  |
| Feedback : TE MECH_2018-19 SEM I       For Section : B         Questions       CLASS ROOM CONTROL AND DISCIPLINE   | 4.00                                 | 100.00 %   |
| Feedback : TE MECH_2018-19 SEM I       For Section : B         Questions         Questions         CLASS ROOM CONTROL AND DISCIPLINE         HOW DOSE THE TEACHER EXPLAIN THE SUBJECT?   | 4.00<br>3.79                         | 100.00 %<br>94.75 %                                  |
| Feedback : TE MECH_2018-19 SEM I       For Section : B         Questions       Class Room Control and Discipline         HOW DOSE THE TEACHER EXPLAIN THE SUBJECT?       HOW IS CLARITY OF COMMUNICATION AND SPEED OF DELIVERY?  | 4.00<br>3.79<br>3.79                 | 100.00 %<br>94.75 %<br>94.75 %<br>98.50 %            |
| Feedback : TE MECH_2018-19 SEM I       For Section : B         Questions         CLASS ROOM CONTROL AND DISCIPLINE         HOW DOSE THE TEACHER EXPLAIN THE SUBJECT?         HOW IS CLARITY OF COMMUNICATION AND SPEED OF DELIVERY?         NEATNESS AND CLARITY OF WRITING ON BLACK BOARD   | 4.00<br>3.79<br>3.79<br>3.94         | 100.00 %<br>94.75 %<br>94.75 %                       |
| Feedback : TE MECH_2018-19 SEM I       For Section : B         Questions       Questions         CLASS ROOM CONTROL AND DISCIPLINE       Image: Class read with the subject?         HOW DOSE THE TEACHER EXPLAIN THE SUBJECT?       Image: Clarity of Communication and Speed of Delivery?         NEATNESS AND CLARITY OF WRITING ON BLACK BOARD       Image: Class read with the subject of Delivery?         WHETHER TEACHER SOLVE OR DISCUSES UNIVERSITY QUESTION PAPER IN CLASSROOM?       Image: Class read with the subject of Delivery? | 4.00<br>3.79<br>3.79<br>3.94<br>3.93 | 100.00 %<br>94.75 %<br>94.75 %<br>98.50 %<br>98.25 % |

Total No Of Students : 33



#### All Question Average Rating : 3.62

21.h

90.42 %

#### Staff Name : PATEKAR VIVEK POPAT

#### Subject : DYNAMICS OF MACHINERY

Feedback : BE MECH\_2018-19 SEM I

For Section : C

| Questions   | Rating | Rating % |
|---|--------|----------|
| CLASS ROOM CONTROL AND DISCIPLINE   | 3.63   | 90.75 %  |
| HOW DOSE THE TEACHER EXPLAIN THE SUBJECT?   | 3.41   | 85.25 %  |
| HOW IS CLARITY OF COMMUNICATION AND SPEED OF DELIVERY?                                  | 3.40   | 85.00 %  |
| NEATNESS AND CLARITY OF WRITING ON BLACK BOARD  | 3.58   | 89.50 %  |
| WHETHER TEACHER SOLVE OR DISCUSES UNIVERSITY QUESTION PAPER IN CLASSROOM?               | 3.62   | 90.50 %  |
| WHETHER THE TEACHER WAS WELL PREPARED FOR THE SUBJECT?                                  | 3.27   | 81.75 %  |
| WHETHER THE TEACHER CONDUCTS LECTURES REGULARLY?  | 3.58   | 89.50 %  |
| WHETHER THE TEACHER ENCOURAGES QUESTIONS FROM STUDENT AND PROVIDES SATISFACTORY ANSWER? | 3.25   | 81.25 %  |

#### Total No Of Students : 25

#### All Question Average Rating : 3.47

86.69 %

Staff Name : NANNAWARE DATTATRAY KARBHARI

#### Subject : DESIGN OF MACHINE ELEMENTS I

Feedback : TE MECH\_2018-19 SEM I

For Section : A

| Questions  | Rating                               | Rating %  |
|--|--------------------------------------|---|
| CLASS ROOM CONTROL AND DISCIPLINE  | 3.20                                 | 80.00 %   |
| HOW DOSE THE TEACHER EXPLAIN THE SUBJECT?  | 3.53                                 | 88.25 %   |
| HOW IS CLARITY OF COMMUNICATION AND SPEED OF DELIVERY?   | 3.06                                 | 76.50 %   |
| NEATNESS AND CLARITY OF WRITING ON BLACK BOARD   | 2.76                                 | 69.00 %   |
| WHETHER TEACHER SOLVE OR DISCUSES UNIVERSITY QUESTION PAPER IN CLASSROOM?  | 2.44                                 | 61.00 %   |
| WHETHER THE TEACHER WAS WELL PREPARED FOR THE SUBJECT?   | 3.35                                 | 83.75 %   |
| WHETHER THE TEACHER CONDUCTS LECTURES REGULARLY?   | 3.53                                 | 88.25 %   |
| WHETHER THE TEACHER ENCOURAGES QUESTIONS FROM STUDENT AND PROVIDES SATISFACTORY ANSWER?  | 2.94                                 | 73.50 %   |
| Feedback : TE MECH_2018-19 SEM I For Section : B   |                                      |   |
| Feedback : TE MECH_2018-19 SEM I For Section : B Questions   | Rating                               | Rating %  |
|  | Rating<br>1.57                       | <b>Rating %</b><br>39.25 %                          |
| Questions  |                                      | 39.25 %   |
| Questions<br>CLASS ROOM CONTROL AND DISCIPLINE   | 1.57                                 | and the second second second                        |
| Questions<br>CLASS ROOM CONTROL AND DISCIPLINE<br>HOW DOSE THE TEACHER EXPLAIN THE SUBJECT?  | 1.57<br>1.42                         | 39.25 %<br>35.50 %                                  |
| Questions<br>CLASS ROOM CONTROL AND DISCIPLINE<br>HOW DOSE THE TEACHER EXPLAIN THE SUBJECT?<br>HOW IS CLARITY OF COMMUNICATION AND SPEED OF DELIVERY?  | 1.57<br>1.42<br>1.64                 | 39.25 %<br>35.50 %<br>41.00 %<br>47.00 %            |
| Questions<br>CLASS ROOM CONTROL AND DISCIPLINE<br>HOW DOSE THE TEACHER EXPLAIN THE SUBJECT?<br>HOW IS CLARITY OF COMMUNICATION AND SPEED OF DELIVERY?<br>NEATNESS AND CLARITY OF WRITING ON BLACK BOARD  | 1.57<br>1.42<br>1.64<br>1.88         | 39.25 %<br>35.50 %<br>41.00 %                       |
| Questions<br>CLASS ROOM CONTROL AND DISCIPLINE<br>HOW DOSE THE TEACHER EXPLAIN THE SUBJECT?<br>HOW IS CLARITY OF COMMUNICATION AND SPEED OF DELIVERY?<br>NEATNESS AND CLARITY OF WRITING ON BLACK BOARD<br>WHETHER TEACHER SOLVE OR DISCUSES UNIVERSITY QUESTION PAPER IN CLASSROOM? | 1.57<br>1.42<br>1.64<br>1.88<br>1.64 | 39.25 %<br>35.50 %<br>41.00 %<br>47.00 %<br>41.00 % |

Total No Of Students : 15 All Question Average Rating : 2.37 59.34 %

# Staff Name : KOTAKAR SANDEEP GULABRAO Feedback : TE MECH\_2018-19 SEM I

Subject : THERORY ON MACHINE -II For Section : C

| Questions  | Rating | Rating % |
|--|--------|----------|
| CLASS ROOM CONTROL AND DISCIPLINE                      | 3.17   | 79.25 %  |
| HOW DOSE THE TEACHER EXPLAIN THE SUBJECT?              | 3.13   | 78.25 %  |
| HOW IS CLARITY OF COMMUNICATION AND SPEED OF DELIVERY? | 3.13   | 78.25 %  |
| NEATNESS AND CLARITY OF WRITING ON BLACK BOARD         | 3.13   | 78.25 %  |
| COEDO .  |        |          |



| WHETHER TEACHER SOLVE OR DISCUSES UNIVERSITY QUESTION PAPER IN CLASSROOM?                  | 3.13 | 78.25 % |
|--|------|---------|
| WHETHER THE TEACHER WAS WELL PREPARED FOR THE SUBJECT?                                     | 2.89 | 72.25 % |
| WHETHER THE TEACHER CONDUCTS LECTURES REGULARLY?   | 3.73 | 93.25 % |
| WHETHER THE TEACHER ENCOURAGES QUESTIONS FROM STUDENT AND PROVIDES<br>SATISFACTORY ANSWER? | 3.07 | 76.75 % |

#### All Question Average Rating : 79.31 % 3.17

Staff Name : CHOPADE MRINALINI SANDEEP

Feedback : TE MECH\_2018-19 SEM I

Subject : METROLOGY AND QUALITY CONTROL For Section : B

| Questions   | Rating | Rating % |
|---|--------|----------|
| CLASS ROOM CONTROL AND DISCIPLINE   | 3.36   | 84.00 %  |
| HOW DOSE THE TEACHER EXPLAIN THE SUBJECT?   | 3.53   | 88.25 %  |
| HOW IS CLARITY OF COMMUNICATION AND SPEED OF DELIVERY?                                  | 3.43   | 85.75 %  |
| NEATNESS AND CLARITY OF WRITING ON BLACK BOARD  | 3.56   | 89.00 %  |
| WHETHER TEACHER SOLVE OR DISCUSES UNIVERSITY QUESTION PAPER IN CLASSROOM?               | 3.29   | 82.25 %  |
| WHETHER THE TEACHER WAS WELL PREPARED FOR THE SUBJECT?                                  | 3.39   | 84.75 %  |
| WHETHER THE TEACHER CONDUCTS LECTURES REGULARLY?  | 3.80   | 95.00 %  |
| WHETHER THE TEACHER ENCOURAGES QUESTIONS FROM STUDENT AND PROVIDES SATISFACTORY ANSWER? | 3.57   | 89.25 %  |

Total No Of Students : 15

## All Question Average Rating :

87.28 %

3.49

## Staff Name : BIDWE MANDAR MARUTI Feedback : TE MECH\_2018-19 SEM I

Subject : TURBO MACHINES For Section : A

| Questions   | Rating | Rating % |
|---|--------|----------|
| CLASS ROOM CONTROL AND DISCIPLINE   | 3.67   | 91.75 %  |
| HOW DOSE THE TEACHER EXPLAIN THE SUBJECT?   | 2.82   | 70.50 %  |
| HOW IS CLARITY OF COMMUNICATION AND SPEED OF DELIVERY?                                  | 2.86   | 71.50 %  |
| NEATNESS AND CLARITY OF WRITING ON BLACK BOARD  | 2.79   | 69.75 %  |
| WHETHER TEACHER SOLVE OR DISCUSES UNIVERSITY QUESTION PAPER IN CLASSROOM?               | 2.55   | 63.75 %  |
| WHETHER THE TEACHER WAS WELL PREPARED FOR THE SUBJECT?                                  | 3.22   | 80.50 %  |
| WHETHER THE TEACHER CONDUCTS LECTURES REGULARLY?  | 3.77   | 94.25 %  |
| WHETHER THE TEACHER ENCOURAGES QUESTIONS FROM STUDENT AND PROVIDES SATISFACTORY ANSWER? | 2.93   | 73.25 %  |

Total No Of Students : 13

#### All Question Average Rating : 3.08

76.91 %

## Staff Name : SURYAVANSHI ANIL VASUDEV Feedback : TE MECH\_2018-19 SEM I

Subject : THERORY ON MACHINE -II For Section : A

| Questions   | Rating | Rating % |
|---|--------|----------|
| CLASS ROOM CONTROL AND DISCIPLINE   | 3.92   | 98.00 %  |
| HOW DOSE THE TEACHER EXPLAIN THE SUBJECT?   | 3.68   | 92.00 %  |
| HOW IS CLARITY OF COMMUNICATION AND SPEED OF DELIVERY?                                  | 3.43   | 85.75 %  |
| NEATNESS AND CLARITY OF WRITING ON BLACK BOARD  | 3.05   | 76.25 %  |
| WHETHER TEACHER SOLVE OR DISCUSES UNIVERSITY QUESTION PAPER IN CLASSROOM?               | 2.69   | 67.25 %  |
| WHETHER THE TEACHER WAS WELL PREPARED FOR THE SUBJECT?                                  | 3.94   | 98.50 %  |
| WHETHER THE TEACHER CONDUCTS LECTURES REGULARLY?  | 3.77   | 94.25 %  |
| WHETHER THE TEACHER ENCOURAGES QUESTIONS FROM STUDENT AND PROVIDES SATISFACTORY ANSWER? | 3.80   | 95.00 %  |





All Question Average Rating : 3.54 88.38 %

## Staff Name : KHARDE SUNIL BABASAHEB

Subject : HEAT TRANSFER

Feedback : TE MECH 2018-19 SEM I

For Section : C

| Questions   | Rating | Rating % |
|---|--------|----------|
| CLASS ROOM CONTROL AND DISCIPLINE   | 3.50   | 87.50 %  |
| HOW DOSE THE TEACHER EXPLAIN THE SUBJECT?   | 4.00   | 100.00 % |
| HOW IS CLARITY OF COMMUNICATION AND SPEED OF DELIVERY?                                  | 3.81   | 95.25 %  |
| NEATNESS AND CLARITY OF WRITING ON BLACK BOARD  | 3.87   | 96.75 %  |
| WHETHER TEACHER SOLVE OR DISCUSES UNIVERSITY QUESTION PAPER IN CLASSROOM?               | 3.31   | 82.75 %  |
| WHETHER THE TEACHER WAS WELL PREPARED FOR THE SUBJECT?                                  | 3.78   | 94.50 %  |
| WHETHER THE TEACHER CONDUCTS LECTURES REGULARLY?  | 3.93   | 98.25 %  |
| WHETHER THE TEACHER ENCOURAGES QUESTIONS FROM STUDENT AND PROVIDES SATISFACTORY ANSWER? | 3.80   | 95.00 %  |

#### Total No Of Students : 15

All Question Average Rating : 3.75

93.75 %

Staff Name : KADAM KAVERI SOMNATH

Subject : TURBO MACHINES

Feedback : TE MECH\_2018-19 SEM I

For Section : C

| Questions   | Rating | Rating % |
|---|--------|----------|
| CLASS ROOM CONTROL AND DISCIPLINE   | 3.39   | 84.75 %  |
| HOW DOSE THE TEACHER EXPLAIN THE SUBJECT?   | 3.87   | 96.75 %  |
| HOW IS CLARITY OF COMMUNICATION AND SPEED OF DELIVERY?                                  | 3.56   | 89.00 %  |
| NEATNESS AND CLARITY OF WRITING ON BLACK BOARD  | 3.87   | 96.75 %  |
| WHETHER TEACHER SOLVE OR DISCUSES UNIVERSITY QUESTION PAPER IN CLASSROOM?               | 3.25   | 81.25 %  |
| WHETHER THE TEACHER WAS WELL PREPARED FOR THE SUBJECT?                                  | 3.67   | 91.75 %  |
| WHETHER THE TEACHER CONDUCTS LECTURES REGULARLY?  | 3.87   | 96.75 %  |
| WHETHER THE TEACHER ENCOURAGES QUESTIONS FROM STUDENT AND PROVIDES SATISFACTORY ANSWER? | 3.40   | 85.00 %  |
| Fotal No Of Students : 15 All Question Average Rating                                   | : 3.61 | 90.25 %  |

#### Staff Name : KADU MANOJKUMAR ANNASAHEB

# Subject : METROLOGY AND QUALITY CONTROL

Feedback : TE MECH\_2018-19 SEM I

For Section : A

| Questions   | Rating | Rating % |
|---|--------|----------|
| CLASS ROOM CONTROL AND DISCIPLINE   | 3.25   | 81.25 %  |
| HOW DOSE THE TEACHER EXPLAIN THE SUBJECT?   | 3.00   | 75.00 %  |
| HOW IS CLARITY OF COMMUNICATION AND SPEED OF DELIVERY?                                  | 3.07   | 76.75 %  |
| NEATNESS AND CLARITY OF WRITING ON BLACK BOARD  | 2.37   | 59.25 %  |
| WHETHER TEACHER SOLVE OR DISCUSES UNIVERSITY QUESTION PAPER IN CLASSROOM?               | 2.58   | 64.50 %  |
| WHETHER THE TEACHER WAS WELL PREPARED FOR THE SUBJECT?                                  | 3.17   | 79.25 %  |
| WHETHER THE TEACHER CONDUCTS LECTURES REGULARLY?  | 3.62   | 90.50 %  |
| WHETHER THE TEACHER ENCOURAGES QUESTIONS FROM STUDENT AND PROVIDES SATISFACTORY ANSWER? | 3.40   | 85.00 %  |

Total No Of Students : 13 All Question Average Rating : 3.06

76.44 %

#### Staff Name : VYAVAHARE SWAPNIL SHIVRAM

#### Subject : CAD CAM AND AUTOMATION



#### Feedback : BE MECH\_2018-19 SEM I

| Questions  | Rating                               | Rating %  |
|--|--------------------------------------|---|
| CLASS ROOM CONTROL AND DISCIPLINE  | 2.70                                 | 67.50 %   |
| HOW DOSE THE TEACHER EXPLAIN THE SUBJECT?  | 2.79                                 | 69.75 %   |
| HOW IS CLARITY OF COMMUNICATION AND SPEED OF DELIVERY?   | 2.27                                 | 56.75 %   |
| NEATNESS AND CLARITY OF WRITING ON BLACK BOARD   | 2.89                                 | 72.25 %   |
| WHETHER TEACHER SOLVE OR DISCUSES UNIVERSITY QUESTION PAPER IN CLASSROOM?  | 1.92                                 | 48.00 %   |
| WHETHER THE TEACHER WAS WELL PREPARED FOR THE SUBJECT?   | 2.17                                 | 54.25 %   |
| WHETHER THE TEACHER CONDUCTS LECTURES REGULARLY?   | 2.86                                 | 71.50 %   |
| WHETHER THE TEACHER ENCOURAGES QUESTIONS FROM STUDENT AND PROVIDES<br>SATISFACTORY ANSWER?   | 2.65                                 | 66.25 %   |
| Feedback : BE MECH_2018-19 SEM I For Section : C   | ante esta                            | a di Tingu  |
|  | Rating                               | Rating %  |
| Feedback : BE MECH_2018-19 SEM I For Section : C   | Rating<br>3.07                       | <b>Rating %</b><br>76.75 %                          |
| Feedback : BE MECH_2018-19 SEM I For Section : C Questions   |                                      |   |
| Feedback : BE MECH_2018-19 SEM I     For Section : C       Questions       CLASS ROOM CONTROL AND DISCIPLINE   | 3.07                                 | 76.75 %   |
| Feedback : BE MECH_2018-19 SEM I       For Section : C         Questions       Class Room Control and Discipline         HOW DOSE THE TEACHER EXPLAIN THE SUBJECT?       Explain the Subject for | 3.07<br>3.22                         | 76.75 %<br>80.50 %<br>74.25 %                       |
| Feedback : BE MECH_2018-19 SEM I       For Section : C         Questions       Class Room Control and Discipline         HOW DOSE THE TEACHER EXPLAIN THE SUBJECT?       HOW IS CLARITY OF COMMUNICATION AND SPEED OF DELIVERY?  | 3.07<br>3.22<br>2.97                 | 76.75 %<br>80.50 %<br>74.25 %<br>75.00 %            |
| Feedback : BE MECH_2018-19 SEM I       For Section : C         Questions         Questions         CLASS ROOM CONTROL AND DISCIPLINE         HOW DOSE THE TEACHER EXPLAIN THE SUBJECT?         HOW IS CLARITY OF COMMUNICATION AND SPEED OF DELIVERY?         NEATNESS AND CLARITY OF WRITING ON BLACK BOARD   | 3.07<br>3.22<br>2.97<br>3.00         | 76.75 %<br>80.50 %                                  |
| Feedback : BE MECH_2018-19 SEM I       For Section : C         Questions         CLASS ROOM CONTROL AND DISCIPLINE         HOW DOSE THE TEACHER EXPLAIN THE SUBJECT?         HOW IS CLARITY OF COMMUNICATION AND SPEED OF DELIVERY?         NEATNESS AND CLARITY OF WRITING ON BLACK BOARD         WHETHER TEACHER SOLVE OR DISCUSES UNIVERSITY QUESTION PAPER IN CLASSROOM?   | 3.07<br>3.22<br>2.97<br>3.00<br>3.08 | 76.75 %<br>80.50 %<br>74.25 %<br>75.00 %<br>77.00 % |

Total No Of Students : 31

All Question Average Rating : 2.80

70.09 %

Staff Name : PATHARE YOGESH SANJAY

Subject : ENGG GRAPHICS

Feedback : FE(2018-19) SEM-I

For Section : E

| Questions   | Rating                               | Rating %  |
|---|--------------------------------------|---|
| CLASS ROOM CONTROL AND DISCIPLINE   | 3.33                                 | 83.25 %   |
| HOW DOSE THE TEACHER EXPLAIN THE SUBJECT?   | 3.30                                 | 82.50 %   |
| HOW IS CLARITY OF COMMUNICATION AND SPEED OF DELIVERY?  | 3.21                                 | 80.25 %   |
| NEATNESS AND CLARITY OF WRITING ON BLACK BOARD  | 3.26                                 | 81.50 %   |
| WHETHER TEACHER SOLVE OR DISCUSES UNIVERSITY QUESTION PAPER IN CLASSROOM?   | 2.85                                 | 71.25 %   |
| WHETHER THE TEACHER WAS WELL PREPARED FOR THE SUBJECT?  | 3.52                                 | 88.00 %   |
| WHETHER THE TEACHER CONDUCTS LECTURES REGULARLY?  | 3.54                                 | 88.50 %   |
| WHETHER THE TEACHER ENCOURAGES QUESTIONS FROM STUDENT AND PROVIDES<br>SATISFACTORY ANSWER?  | 3.32                                 | 83.00 %   |
|   |                                      |   |
| Questions   | Rating                               | Rating %  |
|   | Rating<br>3.33                       | Rating %<br>83.25 %                                 |
| CLASS ROOM CONTROL AND DISCIPLINE   | 0                                    | 83.25 %   |
| CLASS ROOM CONTROL AND DISCIPLINE<br>HOW DOSE THE TEACHER EXPLAIN THE SUBJECT?  | 3.33                                 | A STATE A STATE AND A STATE OF                      |
| Questions<br>CLASS ROOM CONTROL AND DISCIPLINE<br>HOW DOSE THE TEACHER EXPLAIN THE SUBJECT?<br>HOW IS CLARITY OF COMMUNICATION AND SPEED OF DELIVERY?<br>NEATNESS AND CLARITY OF WRITING ON BLACK BOARD   | 3.33<br>3.47                         | 83.25 %<br>86.75 %                                  |
| CLASS ROOM CONTROL AND DISCIPLINE<br>HOW DOSE THE TEACHER EXPLAIN THE SUBJECT?<br>HOW IS CLARITY OF COMMUNICATION AND SPEED OF DELIVERY?<br>NEATNESS AND CLARITY OF WRITING ON BLACK BOARD  | 3.33<br>3.47<br>3.56                 | 83.25 %<br>86.75 %<br>89.00 %<br>90.00 %            |
| CLASS ROOM CONTROL AND DISCIPLINE<br>HOW DOSE THE TEACHER EXPLAIN THE SUBJECT?<br>HOW IS CLARITY OF COMMUNICATION AND SPEED OF DELIVERY?  | 3.33<br>3.47<br>3.56<br>3.60         | 83.25 %<br>86.75 %<br>89.00 %                       |
| CLASS ROOM CONTROL AND DISCIPLINE<br>HOW DOSE THE TEACHER EXPLAIN THE SUBJECT?<br>HOW IS CLARITY OF COMMUNICATION AND SPEED OF DELIVERY?<br>NEATNESS AND CLARITY OF WRITING ON BLACK BOARD<br>WHETHER TEACHER SOLVE OR DISCUSES UNIVERSITY QUESTION PAPER IN CLASSROOM? | 3.33<br>3.47<br>3.56<br>3.60<br>2.88 | 83.25 %<br>86.75 %<br>89.00 %<br>90.00 %<br>72.00 % |



21. a

Pati

All Question Average Rating : 3.36

84.03 %

## Staff Name : KADU SANDIP KISHOR Feedback : FE(2018-19) SEM-I

Subject : ENGG GRAPHICS

For Section : F

| Questions   | Rating | Rating % |
|---|--------|----------|
| CLASS ROOM CONTROL AND DISCIPLINE   | 3.06   | 76.50 %  |
| HOW DOSE THE TEACHER EXPLAIN THE SUBJECT?   | 2.63   | 65.75 %  |
| HOW IS CLARITY OF COMMUNICATION AND SPEED OF DELIVERY?                                  | 2.08   | 52.00 %  |
| NEATNESS AND CLARITY OF WRITING ON BLACK BOARD  | 2.83   | 70.75 %  |
| WHETHER TEACHER SOLVE OR DISCUSES UNIVERSITY QUESTION PAPER IN CLASSROOM?               | 1.55   | 38.75 %  |
| WHETHER THE TEACHER WAS WELL PREPARED FOR THE SUBJECT?                                  | 3.06   | 76.50 %  |
| WHETHER THE TEACHER CONDUCTS LECTURES REGULARLY?  | 2.41   | 60.25 %  |
| WHETHER THE TEACHER ENCOURAGES QUESTIONS FROM STUDENT AND PROVIDES SATISFACTORY ANSWER? | 2.88   | 72.00 %  |

### Total No Of Students : 15

All Question Average Rating : 2.56

64.06 %

Staff Name : KHEMNER VIJAYKUMAR HAUSHABAPU

Subject : THERORY ON MACHINE -II

Feedback : TE MECH\_2018-19 SEM I

For Section : B

| Questions  | Rating                               | Rating %  |
|--|--------------------------------------|---|
| CLASS ROOM CONTROL AND DISCIPLINE  | 3,14                                 | 78.50 %   |
| HOW DOSE THE TEACHER EXPLAIN THE SUBJECT?  | 2.74                                 | 68.50 %   |
| HOW IS CLARITY OF COMMUNICATION AND SPEED OF DELIVERY?   | 3.07                                 | 76.75 %   |
| NEATNESS AND CLARITY OF WRITING ON BLACK BOARD   | 3.38                                 | 84.50 %   |
| WHETHER TEACHER SOLVE OR DISCUSES UNIVERSITY QUESTION PAPER IN CLASSROOM?  | 3.36                                 | 84.00 %   |
| WHETHER THE TEACHER WAS WELL PREPARED FOR THE SUBJECT?   | 3.22                                 | 80.50 %   |
| WHETHER THE TEACHER CONDUCTS LECTURES REGULARLY?   | 3.73                                 | 93.25 %   |
| WHETHER THE TEACHER ENCOURAGES QUESTIONS FROM STUDENT AND PROVIDES SATISFACTORY ANSWER?  | 3.36                                 | 84.00 %   |
| Feedback : BE MECH_2018-19 SEM I For Section : B   | 14. Sale                             |   |
| Feedback : BE MECH_2018-19 SEM I For Section : B Questions   | Rating                               | Rating %  |
|  | Rating<br>3.47                       | <b>Rating %</b><br>86.75 %                          |
| Questions  | 0                                    |   |
| Questions<br>CLASS ROOM CONTROL AND DISCIPLINE   | 3.47                                 | 86.75 %   |
| Questions<br>CLASS ROOM CONTROL AND DISCIPLINE<br>HOW DOSE THE TEACHER EXPLAIN THE SUBJECT?  | 3.47<br>3.49                         | 86.75 %<br>87.25 %                                  |
| Questions<br>CLASS ROOM CONTROL AND DISCIPLINE<br>HOW DOSE THE TEACHER EXPLAIN THE SUBJECT?<br>HOW IS CLARITY OF COMMUNICATION AND SPEED OF DELIVERY?  | 3.47<br>3.49<br>3.39                 | 86.75 %<br>87.25 %<br>84.75 %                       |
| Questions<br>CLASS ROOM CONTROL AND DISCIPLINE<br>HOW DOSE THE TEACHER EXPLAIN THE SUBJECT?<br>HOW IS CLARITY OF COMMUNICATION AND SPEED OF DELIVERY?<br>NEATNESS AND CLARITY OF WRITING ON BLACK BOARD  | 3.47<br>3.49<br>3.39<br>3.44         | 86.75 %<br>87.25 %<br>84.75 %<br>86.00 %<br>75.75 % |
| Questions<br>CLASS ROOM CONTROL AND DISCIPLINE<br>HOW DOSE THE TEACHER EXPLAIN THE SUBJECT?<br>HOW IS CLARITY OF COMMUNICATION AND SPEED OF DELIVERY?<br>NEATNESS AND CLARITY OF WRITING ON BLACK BOARD<br>WHETHER TEACHER SOLVE OR DISCUSES UNIVERSITY QUESTION PAPER IN CLASSROOM? | 3.47<br>3.49<br>3.39<br>3.44<br>3.03 | 86.75 %<br>87.25 %<br>84.75 %<br>86.00 %            |

Total No Of Students : 31

All Question Average Rating : 3.28

81.88 %

Staff Name : MAGAR SATYAWATI SHARADKUMAR

Feedback : SE ETC\_2018-19\_SEM I

Subject : DIGITAL CIRCUITS

I

For Section : A

| Questions  | Rating | Rating % |
|--|--------|----------|
| CLASS ROOM CONTROL AND DISCIPLINE                      | 4.00   | 100.00 % |
| HOW IS CLARITY OF COMMUNICATION AND SPEED OF DELIVERY? | 3.00   | 75.00 %  |
| NEATNESS AND CLARITY OF WRITING ON BLACK BOARD         | 4.00   | 100.00 % |
|  |        |          |



ACAD-R-14 Rev-00 Date-15/06/2017

| WHETHER TEACHER SOLVE OR DISCUSES UNIVERSITY QUESTION PAPER IN CLASSROOM? | 4.00 | 100.00 % |
|---|------|----------|
| WHETHER THE TEACHER WAS WELL PREPARED FOR THE SUBJECT?                    | 3.00 | 75.00 %  |
| WHETHER THE TEACHER CONDUCTS LECTURES REGULARLY?                          | 3.00 | 75.00 %  |

#### All Question Average Rating : 3.50

87.50 %

## Staff Name : PATIL ANITA KESHAV Feedback : BE ETC\_2018-19 SEM I

#### Subject : MICROWAVE ENGINEERING

For Section : A

| Questions   | Rating | Rating % |
|---|--------|----------|
| CLASS ROOM CONTROL AND DISCIPLINE   | 2.84   | 71.00 %  |
| HOW DOSE THE TEACHER EXPLAIN THE SUBJECT?   | 2.12   | 53.00 %  |
| HOW IS CLARITY OF COMMUNICATION AND SPEED OF DELIVERY?                                  | 2.18   | 54.50 %  |
| NEATNESS AND CLARITY OF WRITING ON BLACK BOARD  | 2.45   | 61.25 %  |
| WHETHER TEACHER SOLVE OR DISCUSES UNIVERSITY QUESTION PAPER IN CLASSROOM?               | 2.45   | 61.25 %  |
| WHETHER THE TEACHER WAS WELL PREPARED FOR THE SUBJECT?                                  | 2.57   | 64.25 %  |
| WHETHER THE TEACHER CONDUCTS LECTURES REGULARLY?  | 3.63   | 90.75 %  |
| WHETHER THE TEACHER ENCOURAGES QUESTIONS FROM STUDENT AND PROVIDES SATISFACTORY ANSWER? | 2.64   | 66.00 %  |

Total No Of Students : 27 All Question Average Rating : 2.61 65.25 %

## Staff Name : KALE VAISHNAW GORAKHNATH

Feedback : TE ETC\_2018-19 SEM I

Subject : DIGITAL COMMUNICATION

For Section : A

| Rating | Rating %   |
|--------|--|
| 2.76   | 69.00 %  |
| 2.94   | 73.50 %  |
| 3.07   | 76.75 %  |
| 2.80   | 70.00 %  |
| 3.13   | 78.25 %  |
| 2.94   | 73.50 %  |
| 3.53   | 88.25 %  |
| 3.30   | 82.50 %  |
|        | 2.76<br>2.94<br>3.07<br>2.80<br>3.13<br>2.94<br>3.53 |

**Total No Of Students :** 15 All Question Average Rating : 3.06

76.47 %

Staff Name : BHALERAO POURNIMA PRABHAKAR Feedback : TE ETC\_2018-19 SEM I

Subject : DATABASE MANAGEMENT

For Section : A

Rating Questions Rating % CLASS ROOM CONTROL AND DISCIPLINE 3.37 84.25 % HOW DOSE THE TEACHER EXPLAIN THE SUBJECT? 3.50 87.50 % HOW IS CLARITY OF COMMUNICATION AND SPEED OF DELIVERY? 3.60 90.00 % NEATNESS AND CLARITY OF WRITING ON BLACK BOARD 3.60 90.00 % WHETHER TEACHER SOLVE OR DISCUSES UNIVERSITY QUESTION PAPER IN CLASSROOM? 3.79 94.75 % WHETHER THE TEACHER WAS WELL PREPARED FOR THE SUBJECT? 94.00 % 3.76 WHETHER THE TEACHER CONDUCTS LECTURES REGULARLY? 3.80 95.00 % WHETHER THE TEACHER ENCOURAGES QUESTIONS FROM STUDENT AND PROVIDES 3.70 92.50 % SATISFACTORY ANSWER?

Total No Of Students : 15 All Question Average Rating :

91.00 %

Staff Name : LANDGE AMOL RAMDAS





ACAD-R-14 Rev-00 Date-15/06/2017 Page 13 of 33

3.64

#### Feedback : BE ETC\_2018-19 SEM I

| Questions   | Rating | Rating % |
|---|--------|----------|
| CLASS ROOM CONTROL AND DISCIPLINE   | 2.98   | 74.50 %  |
| HOW DOSE THE TEACHER EXPLAIN THE SUBJECT?   | 2.44   | 61.00 %  |
| HOW IS CLARITY OF COMMUNICATION AND SPEED OF DELIVERY?                                  | 2.44   | 61.00 %  |
| NEATNESS AND CLARITY OF WRITING ON BLACK BOARD  | 2.95   | 73.75 %  |
| WHETHER TEACHER SOLVE OR DISCUSES UNIVERSITY QUESTION PAPER IN CLASSROOM?               | 2.78   | 69.50 %  |
| WHETHER THE TEACHER WAS WELL PREPARED FOR THE SUBJECT?                                  | 3.07   | 76.75 %  |
| WHETHER THE TEACHER CONDUCTS LECTURES REGULARLY?  | 3.63   | 90.75 %  |
| WHETHER THE TEACHER ENCOURAGES QUESTIONS FROM STUDENT AND PROVIDES SATISFACTORY ANSWER? | 2.86   | 71.50 %  |

#### Total No Of Students : 27

#### All Question Average Rating : 2.89

#### 72.34 %

## Staff Name : DHAWALE VAISHALI ASHOK Feedback : SE ETC\_2018-19\_SEM I

Subject : DIGITAL ELECTRONICS For Section : A

Rating Questions Rating % 4.00 100.00 % CLASS ROOM CONTROL AND DISCIPLINE HOW IS CLARITY OF COMMUNICATION AND SPEED OF DELIVERY? 4.00 100.00 % 3.00 75.00 % NEATNESS AND CLARITY OF WRITING ON BLACK BOARD 4.00 100.00 % WHETHER TEACHER SOLVE OR DISCUSES UNIVERSITY QUESTION PAPER IN CLASSROOM? 4.00 100.00 % WHETHER THE TEACHER WAS WELL PREPARED FOR THE SUBJECT? 4.00 100.00 % WHETHER THE TEACHER CONDUCTS LECTURES REGULARLY?

Total No Of Students :

### All Question Average Rating : 3.83

95.83 %

Staff Name : AVHAD MANOJ BHAGAWANRAO

Subject : DATA STRUCTURES

Feedback : SE ETC\_2018-19\_SEM I

1

For Section : A

| Questions   | Rating | Rating % |
|---|--------|----------|
| CLASS ROOM CONTROL AND DISCIPLINE   | 4.00   | 100.00 % |
| HOW IS CLARITY OF COMMUNICATION AND SPEED OF DELIVERY?                    | 4.00   | 100.00 % |
| NEATNESS AND CLARITY OF WRITING ON BLACK BOARD                            | 3.00   | 75.00 %  |
| WHETHER TEACHER SOLVE OR DISCUSES UNIVERSITY QUESTION PAPER IN CLASSROOM? | 4.00   | 100.00 % |
| WHETHER THE TEACHER WAS WELL PREPARED FOR THE SUBJECT?                    | 3.00   | 75.00 %  |
| WHETHER THE TEACHER CONDUCTS LECTURES REGULARLY?                          | 4.00   | 100.00 % |

## Total No Of Students : 1

All Question Average Rating : 3.67

91.67 %

## Staff Name : WAMANE SANGITA JAGANNATH Feedback : SE ETC\_2018-19\_SEM I

Subject : ELECTRONIC CIRCUITS For Section : A

| Questions   | Rating | Rating % |
|---|--------|----------|
| CLASS ROOM CONTROL AND DISCIPLINE   | 3.00   | 75.00 %  |
| HOW IS CLARITY OF COMMUNICATION AND SPEED OF DELIVERY?                    | 4.00   | 100.00 % |
| NEATNESS AND CLARITY OF WRITING ON BLACK BOARD                            | 3.00   | 75.00 %  |
| WHETHER TEACHER SOLVE OR DISCUSES UNIVERSITY QUESTION PAPER IN CLASSROOM? | 2.00   | 50.00 %  |
| WHETHER THE TEACHER WAS WELL PREPARED FOR THE SUBJECT?                    | 3.00   | 75.00 %  |
| WHETHER THE TEACHER CONDUCTS LECTURES REGULARLY?                          | 3.00   | 75.00 %  |

Total No Of Students : 1

# All Question Average Rating :

75.00 %

Staff Name : PAWASE TRUPTI NARAYAN



# Subject : COMPUTER NETWORKS

3.00

ACAD-R-14 Rev-00 Date-15/06/2017 Page 14 of 33

#### Feedback : BE ETC\_2018-19 SEM I

| Questions   | Rating | Rating % |
|---|--------|----------|
| CLASS ROOM CONTROL AND DISCIPLINE   | 3.27   | 81.75 %  |
| HOW DOSE THE TEACHER EXPLAIN THE SUBJECT?   | 3.18   | 79.50 %  |
| HOW IS CLARITY OF COMMUNICATION AND SPEED OF DELIVERY?                                  | 3.21   | 80.25 %  |
| NEATNESS AND CLARITY OF WRITING ON BLACK BOARD  | 3.34   | 83.50 %  |
| WHETHER TEACHER SOLVE OR DISCUSES UNIVERSITY QUESTION PAPER IN CLASSROOM?               | 3.43   | 85.75 %  |
| WHETHER THE TEACHER WAS WELL PREPARED FOR THE SUBJECT?                                  | 3.57   | 89.25 %  |
| WHETHER THE TEACHER CONDUCTS LECTURES REGULARLY?  | 3.73   | 93.25 %  |
| WHETHER THE TEACHER ENCOURAGES QUESTIONS FROM STUDENT AND PROVIDES SATISFACTORY ANSWER? | 3.31   | 82.75 %  |

#### Total No Of Students : 27

All Question Average Rating : 3.38

84.50 %

## Staff Name : BHARADI SNEHAL GOPINATH Feedback : TE ETC\_2018-19 SEM I

Subject : ELECTIVE-I For Section : A

| Questions   | Rating | Rating % |
|---|--------|----------|
| CLASS ROOM CONTROL AND DISCIPLINE   | 3.39   | 84.75 %  |
| HOW DOSE THE TEACHER EXPLAIN THE SUBJECT?   | 3.56   | 89.00 %  |
| HOW IS CLARITY OF COMMUNICATION AND SPEED OF DELIVERY?                                  | 3.80   | 95.00 %  |
| NEATNESS AND CLARITY OF WRITING ON BLACK BOARD  | 3.60   | 90.00 %  |
| WHETHER TEACHER SOLVE OR DISCUSES UNIVERSITY QUESTION PAPER IN CLASSROOM?               | 3.58   | 89.50 %  |
| WHETHER THE TEACHER WAS WELL PREPARED FOR THE SUBJECT?                                  | 3.65   | 91.25 %  |
| WHETHER THE TEACHER CONDUCTS LECTURES REGULARLY?  | 3.67   | 91.75 %  |
| WHETHER THE TEACHER ENCOURAGES QUESTIONS FROM STUDENT AND PROVIDES SATISFACTORY ANSWER? | 3.70   | 92.50 %  |

Total No Of Students : 15

#### All Question Average Rating : 3.62

90.47 %

#### Staff Name : VIIKHE ANIKET UTTAMRAO

## Feedback : TE ETC\_2018-19 SEM I

Subject : ELECTROMAGNETIC FIELD THEORY For Section : A

| Questions   | Rating | Rating % |
|---|--------|----------|
| CLASS ROOM CONTROL AND DISCIPLINE   | 3.32   | 83.00 %  |
| HOW DOSE THE TEACHER EXPLAIN THE SUBJECT?   | 3.50   | 87.50 %  |
| HOW IS CLARITY OF COMMUNICATION AND SPEED OF DELIVERY?                                  | 3.73   | 93.25 %  |
| NEATNESS AND CLARITY OF WRITING ON BLACK BOARD  | 3.60   | 90.00 %  |
| WHETHER TEACHER SOLVE OR DISCUSES UNIVERSITY QUESTION PAPER IN CLASSROOM?               | 3.67   | 91.75 %  |
| WHETHER THE TEACHER WAS WELL PREPARED FOR THE SUBJECT?                                  | 3.53   | 88.25 %  |
| WHETHER THE TEACHER CONDUCTS LECTURES REGULARLY?  | 3.73   | 93.25 %  |
| WHETHER THE TEACHER ENCOURAGES QUESTIONS FROM STUDENT AND PROVIDES SATISFACTORY ANSWER? | 3.78   | 94.50 %  |

Total No Of Students : 15

# Staff Name : KAPARE APARANA SURESH

#### Feedback : TE ETC\_2018-19 SEM I

Subject : MICRO CONTROLLER

For Section : A

All Question Average Rating : 3.61

| Questions  | Rating | Rating %  |
|--|--------|-----------|
| CLASS ROOM CONTROL AND DISCIPLINE                      | 2.83   | . 70.75 % |
| HOW DOSE THE TEACHER EXPLAIN THE SUBJECT?              | 3.44   | 86.00 %   |
| HOW IS CLARITY OF COMMUNICATION AND SPEED OF DELIVERY? | 3.60   | 90.00 %   |



Principal Dr Vithaliao Vikhe Patil College of Engineering ACAD-R-14 Rev-00 Date-15/06/2017

90.19 %

| NEATNESS AND CLARITY OF WRITING ON BLACK BOARD   | 3.33 | 83.25 % |
|--|------|---------|
| WHETHER TEACHER SOLVE OR DISCUSES UNIVERSITY QUESTION PAPER IN CLASSROOM?                  | 3.63 | 90.75 % |
| WHETHER THE TEACHER WAS WELL PREPARED FOR THE SUBJECT?                                     | 3.59 | 89.75 % |
| WHETHER THE TEACHER CONDUCTS LECTURES REGULARLY?   | 3.87 | 96.75 % |
| WHETHER THE TEACHER ENCOURAGES QUESTIONS FROM STUDENT AND PROVIDES<br>SATISFACTORY ANSWER? | 3.65 | 91.25 % |

All Question Average Rating : 3.49 87

87.31 %

Staff Name : LAWARE AJIT RAMBHAU

Subject : HYDRAULICS AND PNEUMATICS For Section : B

Feedback : BE MECH\_2018-19 SEM I

| Questions   | Rating | Rating % |
|---|--------|----------|
| CLASS ROOM CONTROL AND DISCIPLINE   | 3.28   | 82.00 %  |
| HOW DOSE THE TEACHER EXPLAIN THE SUBJECT?   | 3.49   | 87.25 %  |
| HOW IS CLARITY OF COMMUNICATION AND SPEED OF DELIVERY?                                  | 3.59   | 89.75 %  |
| NEATNESS AND CLARITY OF WRITING ON BLACK BOARD  | 3.48   | 87.00 %  |
| WHETHER TEACHER SOLVE OR DISCUSES UNIVERSITY QUESTION PAPER IN CLASSROOM?               | 3.00   | 75.00 %  |
| WHETHER THE TEACHER WAS WELL PREPARED FOR THE SUBJECT?                                  | 2.33   | 58.25 %  |
| WHETHER THE TEACHER CONDUCTS LECTURES REGULARLY?  | 3.08   | 77.00 %  |
| WHETHER THE TEACHER ENCOURAGES QUESTIONS FROM STUDENT AND PROVIDES SATISFACTORY ANSWER? | 3.21   | 80.25 %  |

Total No Of Students : 27

### All Question Average Rating : 3.18

79.56 %

#### Staff Name : JOSHI SANJAY BHASKARRAO

#### Subject : ELECTRICAL MEASUREMENTS AND INSTRUMENTATION For Section : A

Feedback : SE ELECTRICAL\_2018-19\_SEM I

| Questions   | Rating | Rating % |
|---|--------|----------|
| CLASS ROOM CONTROL AND DISCIPLINE   | 3.52   | 88.00 %  |
| HOW DOSE THE TEACHER EXPLAIN THE SUBJECT?   | 3.67   | 91.75 %  |
| HOW IS CLARITY OF COMMUNICATION AND SPEED OF DELIVERY?                                  | 3.40   | 85.00 %  |
| NEATNESS AND CLARITY OF WRITING ON BLACK BOARD  | 3.78   | 94.50 %  |
| WHETHER TEACHER SOLVE OR DISCUSES UNIVERSITY QUESTION PAPER IN CLASSROOM?               | 3.63   | 90.75 %  |
| WHETHER THE TEACHER WAS WELL PREPARED FOR THE SUBJECT?                                  | 3.60   | 90.00 %  |
| WHETHER THE TEACHER CONDUCTS LECTURES REGULARLY?  | 3.69   | 92.25 %  |
| WHETHER THE TEACHER ENCOURAGES QUESTIONS FROM STUDENT AND PROVIDES SATISFACTORY ANSWER? | 3.66   | 91.50 %  |

Total No Of Students : 39

## All Question Average Rating :

90.47 %

#### Staff Name : MANDHARE SUNIL SHIVAJIRAO

Feedback : TE ELECTRICAL\_2018-19 SEM I

TECHNOLOGY MANAGEMENT For Section : A

Subject : INDUSTRIAL AND

| Questions   | Rating | Rating % |
|---|--------|----------|
| CLASS ROOM CONTROL AND DISCIPLINE   | 3.50   | 87.50 %  |
| HOW DOSE THE TEACHER EXPLAIN THE SUBJECT?                                 | 3.67   | 91.75 %  |
| HOW IS CLARITY OF COMMUNICATION AND SPEED OF DELIVERY?                    | 3.89   | 97.25 %  |
| NEATNESS AND CLARITY OF WRITING ON BLACK BOARD                            | 3.81   | 95.25 %  |
| WHETHER TEACHER SOLVE OR DISCUSES UNIVERSITY QUESTION PAPER IN CLASSROOM? | 3.76   | 94.00 %  |
| WHETHER THE TEACHER WAS WELL PREPARED FOR THE SUBJECT?                    | 3.81   | 95.25 %  |
| WHETHER THE TEACHER CONDUCTS LECTURES REGULARLY?                          | 3.65   | 91.25 %  |



3.62

| WHETHER THE TEACHER ENCOURAGES QUESTIONS FROM STUDENT AND PROVIDES | 3.90 | 97.50 % |
|--|------|---------|
| SATISFACTORY ANSWER?   |      |         |

# All Question Average Rating :

93.72 %

#### Staff Name : DARANDALE RAHUL ARUN

#### Feedback : BE MECH\_2018-19 SEM I

Subject : HYDRAULICS AND PNEUMATICS For Section : C

3.75

| Questions   | Rating | Rating % |
|---|--------|----------|
| CLASS ROOM CONTROL AND DISCIPLINE   | 3.63   | 90.75 %  |
| HOW DOSE THE TEACHER EXPLAIN THE SUBJECT?   | 3.50   | 87.50 %  |
| HOW IS CLARITY OF COMMUNICATION AND SPEED OF DELIVERY?                                  | 3.53   | 88.25 %  |
| NEATNESS AND CLARITY OF WRITING ON BLACK BOARD  | 3.62   | 90.50 %  |
| WHETHER TEACHER SOLVE OR DISCUSES UNIVERSITY QUESTION PAPER IN CLASSROOM?               | 3.62   | 90.50 %  |
| WHETHER THE TEACHER WAS WELL PREPARED FOR THE SUBJECT?                                  | 3.35   | 83.75 %  |
| WHETHER THE TEACHER CONDUCTS LECTURES REGULARLY?  | 3.54   | 88.50 %  |
| WHETHER THE TEACHER ENCOURAGES QUESTIONS FROM STUDENT AND PROVIDES SATISFACTORY ANSWER? | 3.42   | 85.50 %  |

#### Total No Of Students : 25

#### All Question Average Rating : 3.53

88.16 %

#### Staff Name : MARKAD SATISH ASHOKRAO

#### Feedback : SE ELECTRICAL\_2018-19\_SEM I

Subject : ELECTRICAL MEASUREMENTS AND INSTRUMENTATION For Section : A

| Questions   | Rating | Rating % |
|---|--------|----------|
| CLASS ROOM CONTROL AND DISCIPLINE   | 3.59   | 89.75 %  |
| HOW DOSE THE TEACHER EXPLAIN THE SUBJECT?   | 3.57   | 89.25 %  |
| HOW IS CLARITY OF COMMUNICATION AND SPEED OF DELIVERY?                                  | 3.33   | 83.25 %  |
| NEATNESS AND CLARITY OF WRITING ON BLACK BOARD  | 3.60   | 90.00 %  |
| WHETHER TEACHER SOLVE OR DISCUSES UNIVERSITY QUESTION PAPER IN CLASSROOM?               | 3.49   | 87.25 %  |
| WHETHER THE TEACHER WAS WELL PREPARED FOR THE SUBJECT?                                  | 3.52   | 88.00 %  |
| WHETHER THE TEACHER CONDUCTS LECTURES REGULARLY?  | 3.42   | 85.50 %  |
| WHETHER THE TEACHER ENCOURAGES QUESTIONS FROM STUDENT AND PROVIDES SATISFACTORY ANSWER? | 3.38   | 84.50 %  |

Total No Of Students : 39

## All Question Average Rating : 3.49

87.19 %

Staff Name : SHEIKH SAMSHER KADIR

#### Subject : ELECTRICAL INSTALLATION MAINTENANCE AND TESTING For Section : A

Feedback : TE ELECTRICAL\_2018-19 SEM I

Questions Rating Rating % CLASS ROOM CONTROL AND DISCIPLINE 3.70 92.50 % HOW DOSE THE TEACHER EXPLAIN THE SUBJECT? 3.60 90.00 % 86.75 % HOW IS CLARITY OF COMMUNICATION AND SPEED OF DELIVERY? 3.47 NEATNESS AND CLARITY OF WRITING ON BLACK BOARD 3.55 88.75 % 3.45 86.25 % WHETHER TEACHER SOLVE OR DISCUSES UNIVERSITY OUESTION PAPER IN CLASSROOM? WHETHER THE TEACHER WAS WELL PREPARED FOR THE SUBJECT? 3.65 91.25 % WHETHER THE TEACHER CONDUCTS LECTURES REGULARLY? 3.68 92.00 % WHETHER THE TEACHER ENCOURAGES QUESTIONS FROM STUDENT AND PROVIDES 3.63 90.75 % SATISFACTORY ANSWER?

Total No Of Students : 27

#### All Question Average Rating :

89.78 %



3.59

#### Staff Name : NERKAR MADHAVI HARISH

#### Feedback : FE(2018-19) SEM-I

#### Subject : BASIC ELECTRICAL ENGINEERING For Section : A

| Questions  | Rating                               | Rating %  |
|--|--------------------------------------|---|
| CLASS ROOM CONTROL AND DISCIPLINE  | 3.21                                 | 80.25 %   |
| HOW DOSE THE TEACHER EXPLAIN THE SUBJECT?  | 2.96                                 | 74.00 %   |
| HOW IS CLARITY OF COMMUNICATION AND SPEED OF DELIVERY?   | 3.10                                 | 77.50 %   |
| NEATNESS AND CLARITY OF WRITING ON BLACK BOARD   | 3.43                                 | 85.75 %   |
| WHETHER TEACHER SOLVE OR DISCUSES UNIVERSITY QUESTION PAPER IN CLASSROOM?  | 3.22                                 | 80.50 %   |
| WHETHER THE TEACHER WAS WELL PREPARED FOR THE SUBJECT?   | 2.40                                 | 60.00 %   |
| WHETHER THE TEACHER CONDUCTS LECTURES REGULARLY?   | 3.41                                 | 85.25 %   |
| WHETHER THE TEACHER ENCOURAGES QUESTIONS FROM STUDENT AND PROVIDES SATISFACTORY ANSWER?  | 3.26                                 | 81.50 %   |
| Feedback : BE ELECTRICAL_2018-19 SEM I For Section : A   | 1000                                 |   |
| Questions  | Rating                               | Rating %  |
|  | Rating<br>3.49                       | Rating %<br>87.25 %                                 |
| Questions  |                                      | 1   |
| Questions<br>CLASS ROOM CONTROL AND DISCIPLINE   | 3.49                                 | 87.25 %   |
| Questions<br>CLASS ROOM CONTROL AND DISCIPLINE<br>HOW DOSE THE TEACHER EXPLAIN THE SUBJECT?<br>HOW IS CLARITY OF COMMUNICATION AND SPEED OF DELIVERY?  | 3.49<br>3.25                         | 87.25 %<br>81.25 %                                  |
| Questions<br>CLASS ROOM CONTROL AND DISCIPLINE<br>HOW DOSE THE TEACHER EXPLAIN THE SUBJECT?  | 3.49<br>3.25<br>3.67                 | 87.25 %<br>81.25 %<br>91.75 %                       |
| Questions<br>CLASS ROOM CONTROL AND DISCIPLINE<br>HOW DOSE THE TEACHER EXPLAIN THE SUBJECT?<br>HOW IS CLARITY OF COMMUNICATION AND SPEED OF DELIVERY?<br>NEATNESS AND CLARITY OF WRITING ON BLACK BOARD<br>WHETHER TEACHER SOLVE OR DISCUSES UNIVERSITY QUESTION PAPER IN CLASSROOM? | 3.49<br>3.25<br>3.67<br>3.39         | 87.25 %<br>81.25 %<br>91.75 %<br>84.75 %            |
| Questions<br>CLASS ROOM CONTROL AND DISCIPLINE<br>HOW DOSE THE TEACHER EXPLAIN THE SUBJECT?<br>HOW IS CLARITY OF COMMUNICATION AND SPEED OF DELIVERY?<br>NEATNESS AND CLARITY OF WRITING ON BLACK BOARD  | 3.49<br>3.25<br>3.67<br>3.39<br>3.57 | 87.25 %<br>81.25 %<br>91.75 %<br>84.75 %<br>89.25 % |

**Total No Of Students :** 42 All Question Average Rating : 3.33

83.28 %

Staff Name : VIDHATE KALPANA DEEPAK

#### Subject : BASIC ELECTRICAL ENGINEERING For Section : E

Feedback : FE(2018-19) SEM-I

| Questions   | Rating | Rating %  |
|---|--------|-----------|
| CLASS ROOM CONTROL AND DISCIPLINE   | 2.58   | 64.50 %   |
| HOW DOSE THE TEACHER EXPLAIN THE SUBJECT?   | 2.13   | 53.25 %   |
| HOW IS CLARITY OF COMMUNICATION AND SPEED OF DELIVERY?                                  | 2.46   | 61.50 %   |
| NEATNESS AND CLARITY OF WRITING ON BLACK BOARD  | 2.74   | 68.50 %   |
| WHETHER TEACHER SOLVE OR DISCUSES UNIVERSITY QUESTION PAPER IN CLASSROOM?               | 1.93   | 48.25 %   |
| WHETHER THE TEACHER WAS WELL PREPARED FOR THE SUBJECT?                                  | 2.35   | 58.75 %   |
| WHETHER THE TEACHER CONDUCTS LECTURES REGULARLY?  | 3.25   | 81.25 %   |
| WHETHER THE TEACHER ENCOURAGES QUESTIONS FROM STUDENT AND PROVIDES SATISFACTORY ANSWER? | 2.32   | 58.00 %   |
| Feedback : BE ELECTRICAL_2018-19 SEM I For Section : A                                  | Rating | Define 0/ |
| Questions CLASS ROOM CONTROL AND DISCIPLINE   | 3.20   | Rating %  |
| HOW DOSE THE TEACHER EXPLAIN THE SUBJECT?   | 3.20   | 80.00 %   |
| HOW IS CLARITY OF COMMUNICATION AND SPEED OF DELIVERY?                                  | 3,41   | 85.25 %   |
| NEATNESS AND CLARITY OF WRITING ON BLACK BOARD  | 3.33   | 83.25 %   |
| WHETHER TEACHER SOLVE OR DISCUSES UNIVERSITY QUESTION PAPER IN CLASSROOM?               | 3.51   | 87.75 %   |
| WHETHER THE TEACHER WAS WELL PREPARED FOR THE SUBJECT?                                  | 3.44   | 86.00 %   |
| WHETHER THE TEACHER CONDUCTS LECTURES REGULARLY?  | 3.62   | 90.50 %   |
| (GEOC)  |        |           |



21 thairao Vikne ige of Engine Ahmednagar

Vikhe Patil

| WHETHER THE TEACHER ENCOURAGES QUESTIONS FROM STUDENT AND PROVIDES | 3.60 |  |
|--|------|--|
| SATISFACTORY ANSWER?   |      |  |

#### All Question Average Rating : 2.94

73.55 %

Staff Name : SUMIT KUMAR

Feedback : TE ELECTRICAL\_2018-19 SEM I

Subject : ELECTRICAL MACHINES II

For Section : A

| Questions   | Rating | Rating % |
|---|--------|----------|
| CLASS ROOM CONTROL AND DISCIPLINE   | 3.53   | 88.25 %  |
| HOW DOSE THE TEACHER EXPLAIN THE SUBJECT?   | 3.57   | 89.25 %  |
| HOW IS CLARITY OF COMMUNICATION AND SPEED OF DELIVERY?                                  | 3.71   | 92.75 %  |
| NEATNESS AND CLARITY OF WRITING ON BLACK BOARD  | 3.29   | 82.25 %  |
| WHETHER TEACHER SOLVE OR DISCUSES UNIVERSITY QUESTION PAPER IN CLASSROOM?               | 3.62   | 90.50 %  |
| WHETHER THE TEACHER WAS WELL PREPARED FOR THE SUBJECT?                                  | 3.77   | 94.25 %  |
| WHETHER THE TEACHER CONDUCTS LECTURES REGULARLY?  | 3.58   | 89.50 %  |
| WHETHER THE TEACHER ENCOURAGES QUESTIONS FROM STUDENT AND PROVIDES SATISFACTORY ANSWER? | 3.77   | 94.25 %  |

#### Total No Of Students : 27

All Question Average Rating : 3.61

90.13 %

#### Staff Name : WAKALE RAJU ARJUNRAO

Feedback : FE(2018-19) SEM-I

#### Subject : BASIC ELECTRICAL ENGINEERING For Section : A

| Questions  | Rating                               | Rating %  |
|--|--------------------------------------|---|
| CLASS ROOM CONTROL AND DISCIPLINE  | 2.68                                 | 67.00 %   |
| HOW DOSE THE TEACHER EXPLAIN THE SUBJECT?  | 2.67                                 | 66.75 %   |
| HOW IS CLARITY OF COMMUNICATION AND SPEED OF DELIVERY?   | 2.70                                 | 67.50 %   |
| NEATNESS AND CLARITY OF WRITING ON BLACK BOARD   | 2.70                                 | 67.50 %   |
| WHETHER TEACHER SOLVE OR DISCUSES UNIVERSITY QUESTION PAPER IN CLASSROOM?  | 2.43                                 | 60.75 %   |
| WHETHER THE TEACHER WAS WELL PREPARED FOR THE SUBJECT?   | 2.73                                 | 68.25 %   |
| WHETHER THE TEACHER CONDUCTS LECTURES REGULARLY?   | 2.66                                 | 66.50 %   |
| WHETHER THE TEACHER ENCOURAGES QUESTIONS FROM STUDENT AND PROVIDES   | 2.68                                 | 67.00 %   |
| SATISFACTORY ANSWER?<br>Feedback : FE(2018-19) SEM-I For Section : C   |                                      |   |
|  | Rating                               | Rating %  |
| Feedback : FE(2018-19) SEM-I For Section : C   | Rating<br>3.16                       | Rating %  |
| Feedback : FE(2018-19) SEM-I For Section : C Questions   |                                      |   |
| Feedback : FE(2018-19) SEM-I     For Section : C       Questions       CLASS ROOM CONTROL AND DISCIPLINE   | 3.16                                 | 79.00 %   |
| Feedback : FE(2018-19) SEM-I     For Section : C       Questions       CLASS ROOM CONTROL AND DISCIPLINE       HOW DOSE THE TEACHER EXPLAIN THE SUBJECT?   | 3.16<br>3.48                         | 79.00 %<br>87.00 %                                  |
| Feedback : FE(2018-19) SEM-I       For Section : C         Questions         Questions         CLASS ROOM CONTROL AND DISCIPLINE         HOW DOSE THE TEACHER EXPLAIN THE SUBJECT?       HOW IS CLARITY OF COMMUNICATION AND SPEED OF DELIVERY?         NEATNESS AND CLARITY OF WRITING ON BLACK BOARD       HOW DOSE  | 3.16<br>3.48<br>3.40                 | 79.00 %<br>87.00 %<br>85.00 %                       |
| Feedback : FE(2018-19) SEM-I       For Section : C         Questions       Class Room Control and Discipline         HOW DOSE THE TEACHER EXPLAIN THE SUBJECT?       HOW IS CLARITY OF COMMUNICATION AND SPEED OF DELIVERY?  | 3.16<br>3.48<br>3.40<br>3.08         | 79.00 %<br>87.00 %<br>85.00 %<br>77.00 %            |
| Feedback : FE(2018-19) SEM-I       For Section : C         Questions         Questions         CLASS ROOM CONTROL AND DISCIPLINE         HOW DOSE THE TEACHER EXPLAIN THE SUBJECT?         HOW IS CLARITY OF COMMUNICATION AND SPEED OF DELIVERY?         NEATNESS AND CLARITY OF WRITING ON BLACK BOARD         WHETHER TEACHER SOLVE OR DISCUSES UNIVERSITY QUESTION PAPER IN CLASSROOM? | 3.16<br>3.48<br>3.40<br>3.08<br>3.58 | 79.00 %<br>87.00 %<br>85.00 %<br>77.00 %<br>89.50 % |

Total No Of Students : 21

Staff Name : SHIRSATH GANESH KAILASH

#### All Question Average Rating : 3.03

75.77 %

Subject : ADVANCE MICROCONTROLLER AND ITS APPLICATION



#### Feedback : TE ELECTRICAL\_2018-19 SEM I

| Questions   | Rating | Rating % |
|---|--------|----------|
| CLASS ROOM CONTROL AND DISCIPLINE   | 3.30   | 82.50 %  |
| HOW DOSE THE TEACHER EXPLAIN THE SUBJECT?   | 3.33   | 83.25 %  |
| HOW IS CLARITY OF COMMUNICATION AND SPEED OF DELIVERY?                                  | 3.39   | 84.75 %  |
| NEATNESS AND CLARITY OF WRITING ON BLACK BOARD  | 3.26   | 81.50 %  |
| WHETHER TEACHER SOLVE OR DISCUSES UNIVERSITY QUESTION PAPER IN CLASSROOM?               | 3.48   | 87.00 %  |
| WHETHER THE TEACHER WAS WELL PREPARED FOR THE SUBJECT?                                  | 3.39   | 84.75 %  |
| WHETHER THE TEACHER CONDUCTS LECTURES REGULARLY?  | 3.58   | 89.50 %  |
| WHETHER THE TEACHER ENCOURAGES QUESTIONS FROM STUDENT AND PROVIDES SATISFACTORY ANSWER? | 3.50   | 87.50 %  |

#### Total No Of Students : 27

#### Staff Name : AWAZE SNEHA KULDEEP

# Subject : ANALOG AND DIGITAL

All Question Average Rating : 3.40

Feedback : SE ELECTRICAL\_2018-19\_SEM I

# ELECTRONICS For Section : A

| Questions   | Rating | Rating % |
|---|--------|----------|
| CLASS ROOM CONTROL AND DISCIPLINE   | 3.88   | 97.00 %  |
| HOW DOSE THE TEACHER EXPLAIN THE SUBJECT?   | 3.80   | 95.00 %  |
| HOW IS CLARITY OF COMMUNICATION AND SPEED OF DELIVERY?                                  | 3.74   | 93.50 %  |
| NEATNESS AND CLARITY OF WRITING ON BLACK BOARD  | 3.88   | 97.00 %  |
| WHETHER TEACHER SOLVE OR DISCUSES UNIVERSITY QUESTION PAPER IN CLASSROOM?               | 3.85   | 96.25 %  |
| WHETHER THE TEACHER WAS WELL PREPARED FOR THE SUBJECT?                                  | 3.79   | 94.75 %  |
| WHETHER THE TEACHER CONDUCTS LECTURES REGULARLY?  | 3.86   | 96.50 %  |
| WHETHER THE TEACHER ENCOURAGES QUESTIONS FROM STUDENT AND PROVIDES SATISFACTORY ANSWER? | 3.60   | 90.00 %  |

Total No Of Students : 39 All Question Average Rating : 3.80

95.00 %

85.09 %

## Staff Name : WANKHADE AMIT PANJABRAO Feedback : SE ELECTRICAL\_2018-19\_SEM I

Subject : MATERIAL SCIENCE For Section : A

| Questions   | Rating | Rating % |
|---|--------|----------|
| CLASS ROOM CONTROL AND DISCIPLINE   | 3.84   | 96.00 %  |
| HOW DOSE THE TEACHER EXPLAIN THE SUBJECT?   | 3.84   | 96.00 %  |
| HOW IS CLARITY OF COMMUNICATION AND SPEED OF DELIVERY?                                  | 3.79   | 94.75 %  |
| NEATNESS AND CLARITY OF WRITING ON BLACK BOARD  | 3.90   | 97.50 %  |
| WHETHER TEACHER SOLVE OR DISCUSES UNIVERSITY QUESTION PAPER IN CLASSROOM?               | 3.88   | 97.00 %  |
| WHETHER THE TEACHER WAS WELL PREPARED FOR THE SUBJECT?                                  | 3.89   | 97.25 %  |
| WHETHER THE TEACHER CONDUCTS LECTURES REGULARLY?  | 4.00   | 100.00 % |
| WHETHER THE TEACHER ENCOURAGES QUESTIONS FROM STUDENT AND PROVIDES SATISFACTORY ANSWER? | 3.91   | 97.75 %  |

39 Total No Of Students :

#### Staff Name : MURADE GANESH BABASAHEB

# All Question Average Rating : 3.88

97.03 %

## Feedback : TE ELECTRICAL\_2018-19 SEM I

Subject : ELECTRICAL INSTALLATION MAINTENANCE AND TESTING For Section : A

| Questions                                 | Rating | Rating % |
|---|--------|----------|
| CLASS ROOM CONTROL AND DISCIPLINE         | 3.60   | 90.00 %  |
| HOW DOSE THE TEACHER EXPLAIN THE SUBJECT? | 3.50   | 87.50 %  |
| I GEORA                                   |        |          |



| HOW IS CLARITY OF COMMUNICATION AND SPEED OF DELIVERY?  | 3.71                                 | 92.75 %   |
|---|--------------------------------------|---|
| NEATNESS AND CLARITY OF WRITING ON BLACK BOARD  | 3.48                                 | 87.00 %   |
| WHETHER TEACHER SOLVE OR DISCUSES UNIVERSITY QUESTION PAPER IN CLASSROOM?   | 3.45                                 | 86.25 %   |
| WHETHER THE TEACHER WAS WELL PREPARED FOR THE SUBJECT?  | 3.52                                 | 88.00 %   |
| WHETHER THE TEACHER CONDUCTS LECTURES REGULARLY?  | 3.45                                 | 86.25 %   |
| WHETHER THE TEACHER ENCOURAGES QUESTIONS FROM STUDENT AND PROVIDES SATISFACTORY ANSWER?   | 3.63                                 | 90.75 %   |
| Feedback : BE ELECTRICAL_2018-19 SEM I For Section : A  | ALCO DE LA                           | 18 MUREN  |
|   |                                      |   |
| Questions   | Rating                               | Rating %  |
| Questions   | Rating<br>3.33                       |   |
| Questions   | -                                    | 83.25 %   |
| Questions           CLASS ROOM CONTROL AND DISCIPLINE           HOW DOSE THE TEACHER EXPLAIN THE SUBJECT?   | 3.33                                 | <b>Rating %</b><br>83.25 %<br>71.50 %<br>82.25 %    |
| Questions         CLASS ROOM CONTROL AND DISCIPLINE         HOW DOSE THE TEACHER EXPLAIN THE SUBJECT?         HOW IS CLARITY OF COMMUNICATION AND SPEED OF DELIVERY?  | 3.33<br>2.86                         | 83.25 %<br>71.50 %                                  |
| Questions           CLASS ROOM CONTROL AND DISCIPLINE           HOW DOSE THE TEACHER EXPLAIN THE SUBJECT?           HOW IS CLARITY OF COMMUNICATION AND SPEED OF DELIVERY?  | 3.33<br>2.86<br>3.29                 | 83.25 %<br>71.50 %<br>82.25 %                       |
| Questions           CLASS ROOM CONTROL AND DISCIPLINE           HOW DOSE THE TEACHER EXPLAIN THE SUBJECT?           HOW IS CLARITY OF COMMUNICATION AND SPEED OF DELIVERY?           NEATNESS AND CLARITY OF WRITING ON BLACK BOARD   | 3.33<br>2.86<br>3.29<br>3.25         | 83.25 %<br>71.50 %<br>82.25 %<br>81.25 %<br>83.25 % |
| Questions         CLASS ROOM CONTROL AND DISCIPLINE         HOW DOSE THE TEACHER EXPLAIN THE SUBJECT?         HOW IS CLARITY OF COMMUNICATION AND SPEED OF DELIVERY?         NEATNESS AND CLARITY OF WRITING ON BLACK BOARD         WHETHER TEACHER SOLVE OR DISCUSES UNIVERSITY QUESTION PAPER IN CLASSROOM? | 3.33<br>2.86<br>3.29<br>3.25<br>3.33 | 83.25 %<br>71.50 %<br>82.25 %<br>81.25 %            |

## All Question Average Rating : 3.40

TECHNALOGY

For Section : A

84.94 %

#### Staff Name : RAUT PRIYANKA UDAY

## Feedback : SE ELECTRICAL\_2018-19\_SEM I

| Questions   | Rating | Rating % |
|---|--------|----------|
| CLASS ROOM CONTROL AND DISCIPLINE   | 3.86   | 96.50 %  |
| HOW DOSE THE TEACHER EXPLAIN THE SUBJECT?   | 3.82   | 95.50 %  |
| HOW IS CLARITY OF COMMUNICATION AND SPEED OF DELIVERY?                                  | 3.71   | 92.75 %  |
| NEATNESS AND CLARITY OF WRITING ON BLACK BOARD  | 3.93   | 98.25 %  |
| WHETHER TEACHER SOLVE OR DISCUSES UNIVERSITY QUESTION PAPER IN CLASSROOM?               | 3.83   | 95.75 %  |
| WHETHER THE TEACHER WAS WELL PREPARED FOR THE SUBJECT?                                  | 3.83   | 95.75 %  |
| WHETHER THE TEACHER CONDUCTS LECTURES REGULARLY?  | 3.94   | 98.50 %  |
| WHETHER THE TEACHER ENCOURAGES QUESTIONS FROM STUDENT AND PROVIDES SATISFACTORY ANSWER? | 3.85   | 96.25 %  |

Total No Of Students : 39

All Question Average Rating : 3.85

96.16 %

# Staff Name : VIDHATE DEEPAK ANNASAHEB

Feedback : TE IT\_2018-19 SEM I

Subject : OPERATING SYSTEM

Subject : POWER GENERATION

For Section : A

Pati

| Questions   | Rating | Rating % |
|---|--------|----------|
| CLASS ROOM CONTROL AND DISCIPLINE   | 3.49   | 87.25 %  |
| CLASS ROOM CONTROL AND DISCIPLINE   | 3.49   | 87.25 %  |
| HOW DOSE THE TEACHER EXPLAIN THE SUBJECT?                                 | 3.18   | 79.50 %  |
| HOW DOSE THE TEACHER EXPLAIN THE SUBJECT?                                 | 3.18   | 79.50 %  |
| HOW IS CLARITY OF COMMUNICATION AND SPEED OF DELIVERY?                    | 3.31   | 82.75 %  |
| HOW IS CLARITY OF COMMUNICATION AND SPEED OF DELIVERY?                    | 3.31   | 82.75 %  |
| NEATNESS AND CLARITY OF WRITING ON BLACK BOARD                            | 3.10   | 77.50 %  |
| NEATNESS AND CLARITY OF WRITING ON BLACK BOARD                            | 3.10   | 77.50 %  |
| WHETHER TEACHER SOLVE OR DISCUSES UNIVERSITY QUESTION PAPER IN CLASSROOM? | 3.28   | 82.00 %  |
| WHETHER TEACHER SOLVE OR DISCUSES UNIVERSITY QUESTION PAPER IN CLASSROOM? | 3.28   | 82.00 %  |
| WHETHER THE TEACHER WAS WELL PREPARED FOR THE SUBJECT?                    | 3.38   | 84.50 %  |
| COE DO  |        |          |



| WHETHER THE TEACHER WAS WELL PREPARED FOR THE SUBJECT?                                  | 3.38 | 84.50 % |
|---|------|---------|
| WHETHER THE TEACHER CONDUCTS LECTURES REGULARLY?  | 3.10 | 77.50 % |
| WHETHER THE TEACHER CONDUCTS LECTURES REGULARLY?  | 3.10 | 77.50 % |
| WHETHER THE TEACHER ENCOURAGES QUESTIONS FROM STUDENT AND PROVIDES SATISFACTORY ANSWER? | 3.12 | 78.00 % |
| WHETHER THE TEACHER ENCOURAGES QUESTIONS FROM STUDENT AND PROVIDES SATISFACTORY ANSWER? | 3.12 | 78,00 % |

All Question Average Rating : 3.25

81.13 %

## Staff Name : KALE MANGAL NIVRUTTI

Feedback : FE(2018-19) SEM-I

## Subject : PROGRAMMING AND PROBLEM SOLVING For Section : A

| Questions  | Rating                               | Rating %  |
|--|--------------------------------------|---|
| CLASS ROOM CONTROL AND DISCIPLINE  | 3.16                                 | 79.00 %   |
| HOW DOSE THE TEACHER EXPLAIN THE SUBJECT?  | 3.21                                 | 80.25 %   |
| HOW IS CLARITY OF COMMUNICATION AND SPEED OF DELIVERY?   | 3.35                                 | 83.75 %   |
| NEATNESS AND CLARITY OF WRITING ON BLACK BOARD   | 3.26                                 | 81.50 %   |
| WHETHER TEACHER SOLVE OR DISCUSES UNIVERSITY QUESTION PAPER IN CLASSROOM?  | 3.26                                 | 81.50 %   |
| WHETHER THE TEACHER WAS WELL PREPARED FOR THE SUBJECT?   | 3.47                                 | 86.75 %   |
| WHETHER THE TEACHER CONDUCTS LECTURES REGULARLY?   | 3.59                                 | 89.75 %   |
| WHETHER THE TEACHER ENCOURAGES QUESTIONS FROM STUDENT AND PROVIDES SATISFACTORY ANSWER?  | 3.16                                 | 79.00 %   |
| Feedback : BE IT_2018-19 SEM I For Section : A   | - Carthe                             |   |
| Feedback : BE IT_2018-19 SEM I For Section : A Questions   | Rating                               | Rating %  |
|  | Rating<br>3.57                       | Rating %  |
| Questions  |                                      | 89.25 %   |
| Questions<br>CLASS ROOM CONTROL AND DISCIPLINE   | 3.57                                 | and a second statemy                                |
| Questions<br>CLASS ROOM CONTROL AND DISCIPLINE<br>HOW DOSE THE TEACHER EXPLAIN THE SUBJECT?  | 3.57<br>3.29                         | 89.25 %<br>82.25 %                                  |
| Questions<br>CLASS ROOM CONTROL AND DISCIPLINE<br>HOW DOSE THE TEACHER EXPLAIN THE SUBJECT?<br>HOW IS CLARITY OF COMMUNICATION AND SPEED OF DELIVERY?  | 3.57<br>3.29<br>3.25                 | 89.25 %<br>82.25 %<br>81.25 %<br>86.50 %            |
| Questions<br>CLASS ROOM CONTROL AND DISCIPLINE<br>HOW DOSE THE TEACHER EXPLAIN THE SUBJECT?<br>HOW IS CLARITY OF COMMUNICATION AND SPEED OF DELIVERY?<br>NEATNESS AND CLARITY OF WRITING ON BLACK BOARD  | 3.57<br>3.29<br>3.25<br>3.46         | 89.25 %<br>82.25 %<br>81.25 %                       |
| Questions<br>CLASS ROOM CONTROL AND DISCIPLINE<br>HOW DOSE THE TEACHER EXPLAIN THE SUBJECT?<br>HOW IS CLARITY OF COMMUNICATION AND SPEED OF DELIVERY?<br>NEATNESS AND CLARITY OF WRITING ON BLACK BOARD<br>WHETHER TEACHER SOLVE OR DISCUSES UNIVERSITY QUESTION PAPER IN CLASSROOM? | 3.57<br>3.29<br>3.25<br>3.46<br>3.53 | 89.25 %<br>82.25 %<br>81.25 %<br>86.50 %<br>88.25 % |

**Total No Of Students :** 25 All Question Average Rating : 3.39 84.86 %

Staff Name : RAUT RAHUL GANPAT

Subject : PROGRAMMING AND PROBLEM SOLVING

Feedback : FE(2018-19) SEM-I

For Section : B

| Questions   | Rating | Rating % |
|---|--------|----------|
| CLASS ROOM CONTROL AND DISCIPLINE   | 3.42   | 85.50 %  |
| HOW DOSE THE TEACHER EXPLAIN THE SUBJECT?   | 3.33   | 83.25 %  |
| HOW IS CLARITY OF COMMUNICATION AND SPEED OF DELIVERY?                                  | 3.12   | 78.00 %  |
| NEATNESS AND CLARITY OF WRITING ON BLACK BOARD  | 3.35   | 83.75 %  |
| WHETHER TEACHER SOLVE OR DISCUSES UNIVERSITY QUESTION PAPER IN CLASSROOM?               | 2.89   | 72.25 %  |
| WHETHER THE TEACHER WAS WELL PREPARED FOR THE SUBJECT?                                  | 3.48   | 87.00 %  |
| WHETHER THE TEACHER CONDUCTS LECTURES REGULARLY?  | 3.90   | 97.50 %  |
| WHETHER THE TEACHER ENCOURAGES QUESTIONS FROM STUDENT AND PROVIDES SATISFACTORY ANSWER? | 3.13   | 78.25 %  |





#### Feedback : TE IT\_2018-19 SEM I

#### For Section : A

| Questions   | Rating | Rating % |
|---|--------|----------|
| CLASS ROOM CONTROL AND DISCIPLINE   | 3.07   | 76.75 %  |
| HOW DOSE THE TEACHER EXPLAIN THE SUBJECT?   | 2.76   | 69.00 %  |
| HOW IS CLARITY OF COMMUNICATION AND SPEED OF DELIVERY?                                  | 2.89   | 72.25 %  |
| NEATNESS AND CLARITY OF WRITING ON BLACK BOARD  | 2.77   | 69.25 %  |
| WHETHER TEACHER SOLVE OR DISCUSES UNIVERSITY QUESTION PAPER IN CLASSROOM?               | 2.57   | 64.25 %  |
| WHETHER THE TEACHER WAS WELL PREPARED FOR THE SUBJECT?                                  | 2.93   | 73.25 %  |
| WHETHER THE TEACHER CONDUCTS LECTURES REGULARLY?  | 3.28   | 82.00 %  |
| WHETHER THE TEACHER ENCOURAGES QUESTIONS FROM STUDENT AND PROVIDES SATISFACTORY ANSWER? | 2.83   | 70.75 %  |

#### Total No Of Students : 39

## All Question Average Rating : 3.11

77.69 %

#### and the second state of a show of

Staff Name : DAHANE GANESH MADHUKAR

#### Subject : PROGRAMMING AND PROBLEM SOLVING For Section : D

Feedback : FE(2018-19) SEM-I

| Questions  | Rating                               | Rating %  |
|--|--------------------------------------|---|
| CLASS ROOM CONTROL AND DISCIPLINE  | 3.24                                 | 81.00 %   |
| HOW DOSE THE TEACHER EXPLAIN THE SUBJECT?  | 2.91                                 | 72.75 %   |
| HOW IS CLARITY OF COMMUNICATION AND SPEED OF DELIVERY?   | 2.80                                 | 70.00 %   |
| NEATNESS AND CLARITY OF WRITING ON BLACK BOARD   | 2.98                                 | 74.50 %   |
| WHETHER TEACHER SOLVE OR DISCUSES UNIVERSITY QUESTION PAPER IN CLASSROOM?  | 2.45                                 | 61.25 %   |
| WHETHER THE TEACHER WAS WELL PREPARED FOR THE SUBJECT?   | 3.06                                 | 76.50 %   |
| WHETHER THE TEACHER CONDUCTS LECTURES REGULARLY?   | 2.97                                 | 74.25 %   |
| WHETHER THE TEACHER ENCOURAGES QUESTIONS FROM STUDENT AND PROVIDES   | 3.15                                 | 78.75 %   |
| SATISFACTORY ANSWER? Feedback : SE IT_2018-19_SEM I For Section : A  |                                      |   |
|  | Rating                               | Rating %  |
| Feedback : SE IT_2018-19_SEM I For Section : A Questions   | Rating<br>3.05                       | <b>Rating %</b><br>76.25 %                          |
| Feedback : SE IT_2018-19_SEM I For Section : A   |                                      | 76.25 %   |
| Feedback : SE IT_2018-19_SEM I     For Section : A       Questions       CLASS ROOM CONTROL AND DISCIPLINE   | 3.05                                 | 76.25 %<br>77.25 %                                  |
| Feedback : SE IT_2018-19_SEM I       For Section : A         Questions       CLASS ROOM CONTROL AND DISCIPLINE         HOW DOSE THE TEACHER EXPLAIN THE SUBJECT?       Explain the subject is a subject in the subject in the subject in the subject is a subject in the subject in the subject in the subject is a subject in the subject in th | 3.05<br>3.09                         | 76.25 %<br>77.25 %<br>77.50 %                       |
| Feedback : SE IT_2018-19_SEM I       For Section : A         Questions         CLASS ROOM CONTROL AND DISCIPLINE         HOW DOSE THE TEACHER EXPLAIN THE SUBJECT?       HOW IS CLARITY OF COMMUNICATION AND SPEED OF DELIVERY?  | 3.05<br>3.09<br>3.10                 | 76.25 %<br>77.25 %<br>77.50 %<br>71.50 %            |
| Feedback : SE IT_2018-19_SEM I       For Section : A         Questions         CLASS ROOM CONTROL AND DISCIPLINE         HOW DOSE THE TEACHER EXPLAIN THE SUBJECT?       HOW IS CLARITY OF COMMUNICATION AND SPEED OF DELIVERY?         NEATNESS AND CLARITY OF WRITING ON BLACK BOARD       Section 2000  | 3.05<br>3.09<br>3.10<br>2.86         | 76.25 %<br>77.25 %<br>77.50 %<br>71.50 %<br>71.50 % |
| Feedback : SE IT_2018-19_SEM I       For Section : A         Questions         CLASS ROOM CONTROL AND DISCIPLINE         HOW DOSE THE TEACHER EXPLAIN THE SUBJECT?         HOW IS CLARITY OF COMMUNICATION AND SPEED OF DELIVERY?         NEATNESS AND CLARITY OF WRITING ON BLACK BOARD         WHETHER TEACHER SOLVE OR DISCUSES UNIVERSITY QUESTION PAPER IN CLASSROOM?   | 3.05<br>3.09<br>3.10<br>2.86<br>2.86 |   |

Total No Of Students : 48

# Staff Name : POPHALE SHRUTI SAINATH

All Question Average Rating : 3.00 Subject : DISCRETE STRUCTURE

che Patil

75.08 %

# Feedback : SE IT\_2018-19\_SEM I

For Section : A

| Questions   | Rating | Rating % |
|---|--------|----------|
| CLASS ROOM CONTROL AND DISCIPLINE   | 3.04   | 76.00 %  |
| HOW DOSE THE TEACHER EXPLAIN THE SUBJECT?                                 | 2.80   | 70.00 %  |
| HOW IS CLARITY OF COMMUNICATION AND SPEED OF DELIVERY?                    | 2.96   | 74.00 %  |
| NEATNESS AND CLARITY OF WRITING ON BLACK BOARD                            | 2.67   | 66.75 %  |
| WHETHER TEACHER SOLVE OR DISCUSES UNIVERSITY QUESTION PAPER IN CLASSROOM? | 3.02   | 75.50 %  |
| WHETHER THE TEACHER WAS WELL PREPARED FOR THE SUBJECT?                    | 3.02   | 75.50 %  |

| WHETHER THE TEACHER CONDUCTS LECTURES REGULARLY?   | 3.48   | 87.00 %  |
|--|--------|----------|
| WHETHER THE TEACHER ENCOURAGES QUESTIONS FROM STUDENT AND PROVIDES<br>SATISFACTORY ANSWER? | 2.87   | 71.75 %  |
| Feedback : BE IT_2018-19 SEM I For Section : A   |        |          |
| Questions  | Rating | Rating % |
| CLASS ROOM CONTROL AND DISCIPLINE  | 3.91   | 97.75 %  |
| HOW DOSE THE TEACHER EXPLAIN THE SUBJECT?  | 3.82   | 95.50 %  |
| HOW IS CLARITY OF COMMUNICATION AND SPEED OF DELIVERY?                                     | 3.58   | 89.50 %  |
| NEATNESS AND CLARITY OF WRITING ON BLACK BOARD   | 3.78   | 94.50 %  |
| WHETHER TEACHER SOLVE OR DISCUSES UNIVERSITY QUESTION PAPER IN CLASSROOM?                  | 3.85   | 96.25 %  |
| WHETHER THE TEACHER WAS WELL PREPARED FOR THE SUBJECT?                                     | 3.65   | 91.25 %  |
| WHETHER THE TEACHER CONDUCTS LECTURES REGULARLY?   | 3.86   | 96.50 %  |
| WHETHER THE TEACHER ENCOURAGES QUESTIONS FROM STUDENT AND PROVIDES SATISFACTORY ANSWER?    | 3.83   | 95.75 %  |
| Fotal No Of Students : 48 All Question Average Rating                                      | : 3.38 | 84.59 %  |

#### All Question Average Rating :

Staff Name : PUND AVINASH ARUN

Subject : DATABASE MANAGEMENT SYSTEMS For Section : A

Feedback : TE IT\_2018-19 SEM I

| Questions  | Rating                               | Rating %                                 |
|--|--------------------------------------|--|
| CLASS ROOM CONTROL AND DISCIPLINE  | 3.57                                 | 89.25 %                                  |
| HOW DOSE THE TEACHER EXPLAIN THE SUBJECT?  | 3.47                                 | 86.75 %                                  |
| HOW IS CLARITY OF COMMUNICATION AND SPEED OF DELIVERY?   | 3.66                                 | 91.50 %                                  |
| NEATNESS AND CLARITY OF WRITING ON BLACK BOARD   | 3.56                                 | 89.00 %                                  |
| WHETHER TEACHER SOLVE OR DISCUSES UNIVERSITY QUESTION PAPER IN CLASSROOM?  | 3.61                                 | 90.25 %                                  |
| WHETHER THE TEACHER WAS WELL PREPARED FOR THE SUBJECT?   | 3.73                                 | 93.25 %                                  |
| WHETHER THE TEACHER CONDUCTS LECTURES REGULARLY?   | 3.58                                 | 89.50 %                                  |
| WHETHER THE TEACHER ENCOURAGES QUESTIONS FROM STUDENT AND PROVIDES SATISFACTORY ANSWER?  | 3.43                                 | 85.75 %                                  |
| Feedback : BE IT_2018-19 SEM I For Section : A   |                                      | 171127                                   |
| Feedback : BE IT_2018-19 SEM I For Section : A Questions   | Rating                               | Rating %                                 |
|  | Rating<br>3.55                       | <b>Rating %</b><br>88.75 %               |
| Questions  |                                      | 88.75 %                                  |
| Questions<br>CLASS ROOM CONTROL AND DISCIPLINE   | 3.55                                 |  |
| Questions<br>CLASS ROOM CONTROL AND DISCIPLINE<br>HOW DOSE THE TEACHER EXPLAIN THE SUBJECT?  | 3.55<br>3.60                         | 88.75 %<br>90.00 %                       |
| Questions<br>CLASS ROOM CONTROL AND DISCIPLINE<br>HOW DOSE THE TEACHER EXPLAIN THE SUBJECT?<br>HOW IS CLARITY OF COMMUNICATION AND SPEED OF DELIVERY?  | 3.55<br>3.60<br>3.27                 | 88.75 %<br>90.00 %<br>81.75 %            |
| Questions<br>CLASS ROOM CONTROL AND DISCIPLINE<br>HOW DOSE THE TEACHER EXPLAIN THE SUBJECT?<br>HOW IS CLARITY OF COMMUNICATION AND SPEED OF DELIVERY?<br>NEATNESS AND CLARITY OF WRITING ON BLACK BOARD  | 3.55<br>3.60<br>3.27<br>3.45         | 88.75 %<br>90.00 %<br>81.75 %<br>86.25 % |
| Questions<br>CLASS ROOM CONTROL AND DISCIPLINE<br>HOW DOSE THE TEACHER EXPLAIN THE SUBJECT?<br>HOW IS CLARITY OF COMMUNICATION AND SPEED OF DELIVERY?<br>NEATNESS AND CLARITY OF WRITING ON BLACK BOARD<br>WHETHER TEACHER SOLVE OR DISCUSES UNIVERSITY QUESTION PAPER IN CLASSROOM? | 3.55<br>3.60<br>3.27<br>3.45<br>3.45 | 88.75 %<br>90.00 %<br>81.75 %<br>86.25 % |

#### Total No Of Students : 39

# All Question Average Rating : 3.54

88.42 %

#### Staff Name : GUNJAL MONICA SHIVAJI

#### Feedback : FE(2018-19) SEM-I

Subject : PROGRAMMING AND PROBLEM SOLVING For Section : C

| Questions                                 | Rating | Rating % |
|---|--------|----------|
| CLASS ROOM CONTROL AND DISCIPLINE         | 2.59   | 64.75 %  |
| HOW DOSE THE TEACHER EXPLAIN THE SUBJECT? | 2.48   | 62.00 %  |
|   |        |          |



| HOW IS CLARITY OF COMMUNICATION AND SPEED OF DELIVERY?                                     | 2.47   | 61.75 %  |
|--|--------|----------|
| NEATNESS AND CLARITY OF WRITING ON BLACK BOARD   | 2.70   | 67.50 %  |
| WHETHER TEACHER SOLVE OR DISCUSES UNIVERSITY QUESTION PAPER IN CLASSROOM?                  | 2.54   | 63.50 %  |
| WHETHER THE TEACHER WAS WELL PREPARED FOR THE SUBJECT?                                     | 2.78   | 69.50 %  |
| WHETHER THE TEACHER CONDUCTS LECTURES REGULARLY?   | 2.97   | 74.25 %  |
| WHETHER THE TEACHER ENCOURAGES QUESTIONS FROM STUDENT AND PROVIDES SATISFACTORY ANSWER?    | 2.54   | 63.50 %  |
| Feedback : FE(2018-19) SEM-I For Section : F   |        |          |
| Questions  | Rating | Rating % |
| CLASS ROOM CONTROL AND DISCIPLINE  | 3.19   | 79.75 %  |
| HOW DOSE THE TEACHER EXPLAIN THE SUBJECT?  | 2.75   | 68.75 %  |
| HOW IS CLARITY OF COMMUNICATION AND SPEED OF DELIVERY?                                     | 1.60   | 40.00 %  |
| NEATNESS AND CLARITY OF WRITING ON BLACK BOARD   | 2.78   | 69.50 %  |
| WHETHER TEACHER SOLVE OR DISCUSES UNIVERSITY QUESTION PAPER IN CLASSROOM?                  | 1.58   | 39.50 %  |
| WHETHER THE TEACHER WAS WELL PREPARED FOR THE SUBJECT?                                     | 3.13   | 78.25 %  |
| WHETHER THE TEACHER CONDUCTS LECTURES REGULARLY?   | 2.41   | 60.25 %  |
| WHETHER THE TEACHER ENCOURAGES QUESTIONS FROM STUDENT AND PROVIDES SATISFACTORY ANSWER?    | 2.88   | 72.00 %  |
| Feedback : SE IT_2018-19_SEM I For Section : A   |        |          |
| Questions  | Rating | Rating % |
| CLASS ROOM CONTROL AND DISCIPLINE  | 3.24   | 81.00 %  |
| HOW DOSE THE TEACHER EXPLAIN THE SUBJECT?  | 3.44   | 86.00 %  |
| HOW IS CLARITY OF COMMUNICATION AND SPEED OF DELIVERY?                                     | 3.29   | 82.25 %  |
| NEATNESS AND CLARITY OF WRITING ON BLACK BOARD   | 3.18   | 79.50 %  |
| WHETHER TEACHER SOLVE OR DISCUSES UNIVERSITY QUESTION PAPER IN CLASSROOM?                  | 3.22   | 80.50 %  |
| WHETHER THE TEACHER WAS WELL PREPARED FOR THE SUBJECT?                                     | 3.39   | 84.75 %  |
| WHETHER THE TEACHER CONDUCTS LECTURES REGULARLY?   | 3.60   | 90.00 %  |
| WHETHER THE TEACHER ENCOURAGES QUESTIONS FROM STUDENT AND PROVIDES<br>SATISFACTORY ANSWER? | 3.31   | 82.75 %  |
| SATISFACTORY ANSWER? Total No Of Students: 48 All Question Average Rating                  | : 2.84 | 70.      |

# Staff Name : GAIDHANI JYOTI PRAFUL

## Subject : INFORMATION AND CYBER SECURITY

Feedback : BE IT\_2018-19 SEM I

For Section : A

| Questions   | Rating | Rating % |
|---|--------|----------|
| CLASS ROOM CONTROL AND DISCIPLINE   | 3.77   | 94.25 %  |
| HOW DOSE THE TEACHER EXPLAIN THE SUBJECT?   | 3.71   | 92.75 %  |
| HOW IS CLARITY OF COMMUNICATION AND SPEED OF DELIVERY?                                  | 3.56   | 89.00 %  |
| NEATNESS AND CLARITY OF WRITING ON BLACK BOARD  | 3.74   | 93.50 %  |
| WHETHER TEACHER SOLVE OR DISCUSES UNIVERSITY QUESTION PAPER IN CLASSROOM?               | 3.76   | 94.00 %  |
| WHETHER THE TEACHER WAS WELL PREPARED FOR THE SUBJECT?                                  | 3.65   | 91.25 %  |
| WHETHER THE TEACHER CONDUCTS LECTURES REGULARLY?  | 3.83   | 95.75 %  |
| WHETHER THE TEACHER ENCOURAGES QUESTIONS FROM STUDENT AND PROVIDES SATISFACTORY ANSWER? | 3.78   | 94.50 %  |

Total No Of Students : 25

## All Question Average Rating : 3.73

93.13 %

#### Staff Name : GAYAKE PRATIBHA SHASHIKANT

Subject : PROGRAMMING AND PROBLEM SOLVING



#### Feedback : FE(2018-19) SEM-I

| Questions  | Rating | Rating % |
|--|--------|----------|
| CLASS ROOM CONTROL AND DISCIPLINE  | 2.67   | 66.75 %  |
| HOW DOSE THE TEACHER EXPLAIN THE SUBJECT?  | 2.65   | 66.25 %  |
| HOW IS CLARITY OF COMMUNICATION AND SPEED OF DELIVERY?                                     | 2.67   | 66.75 %  |
| NEATNESS AND CLARITY OF WRITING ON BLACK BOARD   | 2.87   | 71.75 %  |
| WHETHER TEACHER SOLVE OR DISCUSES UNIVERSITY QUESTION PAPER IN CLASSROOM?                  | 2.37   | 59.25 %  |
| WHETHER THE TEACHER WAS WELL PREPARED FOR THE SUBJECT?                                     | 2.83   | 70.75 %  |
| WHETHER THE TEACHER CONDUCTS LECTURES REGULARLY?   | 3.25   | 81.25 %  |
| WHETHER THE TEACHER ENCOURAGES QUESTIONS FROM STUDENT AND PROVIDES<br>SATISFACTORY ANSWER? | 2.55   | 63.75 %  |
| Feedback : SE IT_2018-19_SEM I For Section : A   |        |          |
| Questions  | Rating | Rating % |
| CLASS ROOM CONTROL AND DISCIPLINE  | 3.02   | 75.50 %  |
| HOW DOSE THE TEACHER EXPLAIN THE SUBJECT?  | 2.83   | 70.75 %  |
| HOW IS CLARITY OF COMMUNICATION AND SPEED OF DELIVERY?                                     | 3.00   | 75.00 %  |
| NEATNESS AND CLARITY OF WRITING ON BLACK BOARD   | 2.86   | 71.50 %  |
| WHETHER TEACHER SOLVE OR DISCUSES UNIVERSITY QUESTION PAPER IN CLASSROOM?                  | 2.88   | 72.00 %  |
| WHETHER THE TEACHER WAS WELL PREPARED FOR THE SUBJECT?                                     | 2.91   | 72.75 %  |
| WHETHER THE TEACHER CONDUCTS LECTURES REGULARLY?   | 3.42   | 85.50 %  |
| WHETHER THE TEACHER ENCOURAGES QUESTIONS FROM STUDENT AND PROVIDES SATISFACTORY ANSWER?    | 2.85   | 71.25 %  |
| Feedback : TE IT_2018-19 SEM I For Section : A Questions                                   | Rating | Rating % |
| CLASS ROOM CONTROL AND DISCIPLINE  | 2.86   | 71.50 %  |
| HOW DOSE THE TEACHER EXPLAIN THE SUBJECT?  | 2.73   | 68.25 %  |
| HOW IS CLARITY OF COMMUNICATION AND SPEED OF DELIVERY?                                     | 2.95   | 73.75 %  |
| NEATNESS AND CLARITY OF WRITING ON BLACK BOARD   | 2.98   | 74.50 %  |
| WHETHER TEACHER SOLVE OR DISCUSES UNIVERSITY QUESTION PAPER IN CLASSROOM?                  | 2.91   | 72.75 %  |
| WHETHER THE TEACHER WAS WELL PREPARED FOR THE SUBJECT?                                     | 2.89   | 72.25 %  |
| WHETHER THE TEACHER CONDUCTS LECTURES REGULARLY?   | 3.26   | 81.50 %  |
| WHETHER THE TEACHER ENCOURAGES QUESTIONS FROM STUDENT AND PROVIDES<br>SATISFACTORY ANSWER? | 2.74   | 68.50 %  |
| Fotal No Of Students : 48 All Question Average Rating :                                    | 2.87   | 71.82    |

Staff Name : DEVKHILE SUDAM DADA Feedback : SE ELECTRICAL\_2018-19\_SEM I Subject : ENGINEERING MATHS III For Section : A

| Questions   | Rating | Rating % |
|---|--------|----------|
| CLASS ROOM CONTROL AND DISCIPLINE   | 3.66   | 91.50 %  |
| HOW DOSE THE TEACHER EXPLAIN THE SUBJECT?   | 3.59   | 89.75 %  |
| HOW IS CLARITY OF COMMUNICATION AND SPEED OF DELIVERY?                                  | 3.36   | 84.00 %  |
| NEATNESS AND CLARITY OF WRITING ON BLACK BOARD  | 3.73   | 93.25 %  |
| WHETHER TEACHER SOLVE OR DISCUSES UNIVERSITY QUESTION PAPER IN CLASSROOM?               | 3.61   | 90.25 %  |
| WHETHER THE TEACHER WAS WELL PREPARED FOR THE SUBJECT?                                  | 3.65   | 91.25 %  |
| WHETHER THE TEACHER CONDUCTS LECTURES REGULARLY?  | 3.86   | 96.50 %  |
| WHETHER THE TEACHER ENCOURAGES QUESTIONS FROM STUDENT AND PROVIDES SATISFACTORY ANSWER? | 3.38   | 84.50 %  |



All Question Average Rating : 3.61 90.13 %

## Staff Name : JAGTAP POONAM MAHADEV

## Feedback : FE(2018-19) SEM-I

Subject : ENGG MATHEMATICS-I

For Section : B

| Address3.2982.HOW DOSE THE TEACHER EXPLAIN THE SUBJECT?3.1578.HOW IS CLARITY OF COMMUNICATION AND SPEED OF DELIVERY?3.1578.NEATNESS AND CLARITY OF WRITING ON BLACK BOARD3.2681.WHETHER TEACHER SOLVE OR DISCUSES UNIVERSITY QUESTION PAPER IN CLASSROOM?3.1578.WHETHER THE TEACHER WAS WELL PREPARED FOR THE SUBJECT?3.4385.WHETHER THE TEACHER CONDUCTS LECTURES REGULARLY?3.9097.WHETHER THE TEACHER ENCOURAGES QUESTIONS FROM STUDENT AND PROVIDES<br>SATISFACTORY ANSWER?3.2982. <b>QuestionsRatingRating</b> CLASS ROOM CONTROL AND DISCIPLINE3.4586.HOW DOSE THE TEACHER EXPLAIN THE SUBJECT?3.1578.HOW IS CLARITY OF COMMUNICATION AND SPEED OF DELIVERY?3.3082.NEATNESS AND CLARITY OF WRITING ON BLACK BOARD2.7268.WHETHER THE TEACHER SOLVE OR DISCUSES UNIVERSITY QUESTION PAPER IN CLASSROOM?3.6491.WHETHER THE TEACHER ROUURAGES QUESTIONS FROM STUDENT AND PROVIDES<br>SATISFACTORY ANSWER?3.7694.WHETHER THE TEACHER WAS WELL PREPARED FOR THE SUBJECT?3.6591.WHETHER THE TEACHER CODUCTS LECTURES REGULARLY?3.6591.SATISFACTORY ANSWER?3.6591. <b>QuestionsRatingRatingRating Conducts LECTURES REGULARLY</b> ?3.66WHETHER THE TEACHER ROUURAGES QUESTIONS FROM STUDENT AND PROVIDES<br>SATISFACTORY ANSWER?3.6591. <b>GuestionsRatingRating</b> <th>_</th>           | _              |  |       |
|--|----------------|--|-------|
| HOW IS CLARITY OF COMMUNICATION AND SPEED OF DELIVERY?3.1578.NEATNESS AND CLARITY OF WRITING ON BLACK BOARD3.2681.WHETHER TEACHER SOLVE OR DISCUSES UNIVERSITY QUESTION PAPER IN CLASSROOM?3.1578.WHETHER THE TEACHER WAS WELL PREPARED FOR THE SUBJECT?3.4385.WHETHER THE TEACHER CONDUCTS LECTURES REGULARLY?3.9097.WHETHER THE TEACHER ENCOURAGES QUESTIONS FROM STUDENT AND PROVIDES<br>SATISFACTORY ANSWER?3.2982.QuestionsRatingQuestionsRatingRatingQuestionsRatingQuestionsRatingRatingQuestionsRatingRatingQuestionsRatingRatingQuestionsRatingRatingQuestionsRatingRatingQuestionsRatingRatingQuestionsProvide colspan="2">Satisfactory Answer?3.157.2QuestionsRatingQuestionsRatingQuestionsPaint For Section : AQuestions Provides3.6491. <td <="" colspan="2" td=""><td>.50 %</td></td>   | <td>.50 %</td> |  | .50 % |
| NEATNESS AND CLARITY OF WRITING ON BLACK BOARD3.2681.WHETHER TEACHER SOLVE OR DISCUSES UNIVERSITY QUESTION PAPER IN CLASSROOM?3.1578.WHETHER THE TEACHER NOLUCTS LECTURES REGULARLY?3.4385.WHETHER THE TEACHER CONDUCTS LECTURES REGULARLY?3.9097.WHETHER THE TEACHER ENCOURAGES QUESTIONS FROM STUDENT AND PROVIDES<br>SATISFACTORY ANSWER?3.2982.Peedback : SE CIVIL_2018-19_SEM IFor Section : AQuestionsRatingRatingCLASS ROOM CONTROL AND DISCIPLINE3.4586.HOW DOSE THE TEACHER ENCLARITY OF WRITING ON BLACK BOARD2.7268.WHETHER TEACHER SOLVE OR DISCUSES UNIVERSITY QUESTION PAPER IN CLASSROOM?3.6491.WHETHER THE TEACHER CONDUCTS LECTURES REGULARLY?3.7092.WHETHER THE TEACHER SOLVE OR DISCUSES UNIVERSITY QUESTION PAPER IN CLASSROOM?3.6491.WHETHER THE TEACHER CONDUCTS LECTURES REGULARLY?3.7694.WHETHER THE TEACHER ENCOURAGES QUESTIONS FROM STUDENT AND PROVIDES<br>SATISFACTORY ANSWER?3.6591.QuestionsFor Section : BQuestionsRatingRating Rating Rating RatingCLASS ROOM CONTROL AND DISCIPLINE3.40ASTISFACTORY ANSWER?Guestions FROM STUDENT AND PROVIDES<br>SATISFACTORY ANSW | .25 %          |  |       |
| WHETHER TEACHER SOLVE OR DISCUSES UNIVERSITY QUESTION PAPER IN CLASSROOM?3.1578.WHETHER THE TEACHER WAS WELL PREPARED FOR THE SUBJECT?3.4385.WHETHER THE TEACHER CONDUCTS LECTURES REGULARLY?3.9097.WHETHER THE TEACHER ENCOURAGES QUESTIONS FROM STUDENT AND PROVIDES<br>SATISFACTORY ANSWER?3.2982. <b>QuestionsRatingQuestionsRatingRatingQuestionsRatingRatingRatingRatingRether Eacher</b> EXPLAIN THE SUBJECT?3.3082.NEATNESS AND CLARITY OF COMMUNICATION AND SPEED OF DELIVERY?3.3082. <b>NEATNESS</b> AND CLARITY OF WRITING ON BLACK BOARD2.7268.WHETHER THE TEACHER EXPLAIN THE SUBJECT?3.7092.WHETHER THE TEACHER CONDUCTS LECTURES REGULARLY?3.7694. <b>QuestionsRatingRatingQuestionsRedback : SE CIVIL_2018-19_SEM IFor Section : BQuestionsRatingRatingRatingRatingRatingRatingRatingRatingRatingRatingRating</b> <tr< td=""><td>.75 %</td></tr<>  | .75 %          |  |       |
| WHETHER THE TEACHER WAS WELL PREPARED FOR THE SUBJECT?3.4385.WHETHER THE TEACHER CONDUCTS LECTURES REGULARLY?3.9097.WHETHER THE TEACHER ENCOURAGES QUESTIONS FROM STUDENT AND PROVIDES<br>SATISFACTORY ANSWER?3.2982.Feedback : SE CIVIL_2018-19_SEM IFor Section : ARatingRatingQuestionsQuestions3.4586.HOW DOSE THE TEACHER EXPLAIN THE SUBJECT?3.1578.HOW IS CLARITY OF COMMUNICATION AND SPEED OF DELIVERY?3.3082.NEATNESS AND CLARITY OF WRITING ON BLACK BOARD2.7268.WHETHER THE TEACHER SOLVE OR DISCUSES UNIVERSITY QUESTION PAPER IN CLASSROOM?3.6491.WHETHER THE TEACHER NAW WELL PREPARED FOR THE SUBJECT?3.7092.WHETHER THE TEACHER CONDUCTS LECTURES REGULARLY?3.7694.WHETHER THE TEACHER ENCOURAGES QUESTIONS FROM STUDENT AND PROVIDES<br>SATISFACTORY ANSWER?3.6591.Feedback : SE CIVIL_2018-19_SEM IFor Section : B  | .50 %          |  |       |
| WHETHER THE TEACHER CONDUCTS LECTURES REGULARLY?3.9097.WHETHER THE TEACHER ENCOURAGES QUESTIONS FROM STUDENT AND PROVIDES<br>SATISFACTORY ANSWER?3.2982.Feedback : SE CIVIL_2018-19_SEM IFor Section : AQuestionsRatingRatingCLASS ROOM CONTROL AND DISCIPLINE3.4586.HOW DOSE THE TEACHER EXPLAIN THE SUBJECT?3.1578.HOW IS CLARITY OF COMMUNICATION AND SPEED OF DELIVERY?3.3082.NEATNESS AND CLARITY OF WRITING ON BLACK BOARD2.7268.WHETHER THE TEACHER SOLVE OR DISCUSES UNIVERSITY QUESTION PAPER IN CLASSROOM?3.6491.WHETHER THE TEACHER CONDUCTS LECTURES REGULARLY?3.7092.WHETHER THE TEACHER ENCOURAGES QUESTIONS FROM STUDENT AND PROVIDES<br>SATISFACTORY ANSWER?3.6591.QuestionsFor Section : BQuestionsRatingRatingRatingRatingRatingHETHER THE TEACHER ENCOURAGES QUESTIONS FROM STUDENT AND PROVIDES<br>SATISFACTORY ANSWER?3.6085.Feedback : SE CIVIL_2018-19_SEM IFor Section : B1.65QuestionsRatingRatingRatingCLASS ROOM CONTROL AND DISCIPLINE3.4085.HOW DOSE THE TEACHER EXPLAIN THE SUBJECT?3.6390.  | .75 %          |  |       |
| WHETHER THE TEACHER ENCOURAGES QUESTIONS FROM STUDENT AND PROVIDES<br>SATISFACTORY ANSWER?3.2982.Feedback : SE CIVIL_2018-19_SEM IFor Section : AQuestionsRatingRatingQuestionsRatingRatingRatingRatingRatingQuestionsRatingRatingRatingRatingRatingRatingRatingRatingQuestionsProvide the subject?3.00RatingRatingRatingRatingRatingQuestions FROM STUDENT AND PROVIDESSATISFACTORY ANSWER?Questions FROM STUDENT AND PROVIDESSATISFACTORY ANSWER?QuestionsFeedback : SE CIVIL_2018-19_SEM IFor Section : BQuestionsQuestionsCOM CONTROL AND DISCIPLINEA.4085.00CONTROL AND DISCIPLINEA.40SATISFACTORY ANSWER?GuestionsFor Section : BQuestionsPROM CONTROL AND DI  | .75 %          |  |       |
| SATISFACTORY ANSWER?For Section : AFeedback : SE CIVIL_2018-19_SEM IFor Section : AQuestionsRatingCLASS ROOM CONTROL AND DISCIPLINE3.45HOW DOSE THE TEACHER EXPLAIN THE SUBJECT?3.15HOW IS CLARITY OF COMMUNICATION AND SPEED OF DELIVERY?3.30NEATNESS AND CLARITY OF WRITING ON BLACK BOARD2.72WHETHER TEACHER SOLVE OR DISCUSES UNIVERSITY QUESTION PAPER IN CLASSROOM?3.64WHETHER THE TEACHER WAS WELL PREPARED FOR THE SUBJECT?3.70WHETHER THE TEACHER CONDUCTS LECTURES REGULARLY?3.76WHETHER THE TEACHER ENCOURAGES QUESTIONS FROM STUDENT AND PROVIDES<br>SATISFACTORY ANSWER?3.65Feedback : SE CIVIL_2018-19_SEM IFor Section : BQuestionsRatingCLASS ROOM CONTROL AND DISCIPLINE3.40HOW DOSE THE TEACHER EXPLAIN THE SUBJECT?3.63   | .50 %          |  |       |
| QuestionsRatingCLASS ROOM CONTROL AND DISCIPLINE3.4586.HOW DOSE THE TEACHER EXPLAIN THE SUBJECT?3.1578.HOW IS CLARITY OF COMMUNICATION AND SPEED OF DELIVERY?3.3082.NEATNESS AND CLARITY OF WRITING ON BLACK BOARD2.7268.WHETHER TEACHER SOLVE OR DISCUSES UNIVERSITY QUESTION PAPER IN CLASSROOM?3.6491.WHETHER THE TEACHER WAS WELL PREPARED FOR THE SUBJECT?3.7092.WHETHER THE TEACHER CONDUCTS LECTURES REGULARLY?3.7694.WHETHER THE TEACHER ENCOURAGES QUESTIONS FROM STUDENT AND PROVIDES<br>SATISFACTORY ANSWER?3.6591.QuestionsFor Section : BQuestionsRatingRatingQuestions3.4085.HOW DOSE THE TEACHER EXPLAIN THE SUBJECT?3.6390.  | .25 %          |  |       |
| CLASS ROOM CONTROL AND DISCIPLINE3.4586.HOW DOSE THE TEACHER EXPLAIN THE SUBJECT?3.1578.HOW IS CLARITY OF COMMUNICATION AND SPEED OF DELIVERY?3.3082.NEATNESS AND CLARITY OF WRITING ON BLACK BOARD2.7268.WHETHER TEACHER SOLVE OR DISCUSES UNIVERSITY QUESTION PAPER IN CLASSROOM?3.6491.WHETHER THE TEACHER WAS WELL PREPARED FOR THE SUBJECT?3.7092.WHETHER THE TEACHER CONDUCTS LECTURES REGULARLY?3.7694.WHETHER THE TEACHER ENCOURAGES QUESTIONS FROM STUDENT AND PROVIDES3.6591.SATISFACTORY ANSWER?For Section : B2.7268.QuestionsRatingRatingRatingCLASS ROOM CONTROL AND DISCIPLINE3.4085.HOW DOSE THE TEACHER EXPLAIN THE SUBJECT?3.6390.   |                |  |       |
| HOW DOSE THE TEACHER EXPLAIN THE SUBJECT?3.1578.HOW IS CLARITY OF COMMUNICATION AND SPEED OF DELIVERY?3.3082.NEATNESS AND CLARITY OF WRITING ON BLACK BOARD2.7268.WHETHER TEACHER SOLVE OR DISCUSES UNIVERSITY QUESTION PAPER IN CLASSROOM?3.6491.WHETHER THE TEACHER WAS WELL PREPARED FOR THE SUBJECT?3.7092.WHETHER THE TEACHER CONDUCTS LECTURES REGULARLY?3.7694.WHETHER THE TEACHER ENCOURAGES QUESTIONS FROM STUDENT AND PROVIDES<br>SATISFACTORY ANSWER?3.6591.QuestionsFor Section : BQuestionsRatingCLASS ROOM CONTROL AND DISCIPLINE3.4085.HOW DOSE THE TEACHER EXPLAIN THE SUBJECT?3.6390.   | .25 %          |  |       |
| HOW IS CLARITY OF COMMUNICATION AND SPEED OF DELIVERY?3.3082.NEATNESS AND CLARITY OF WRITING ON BLACK BOARD2.7268.WHETHER TEACHER SOLVE OR DISCUSES UNIVERSITY QUESTION PAPER IN CLASSROOM?3.6491.WHETHER THE TEACHER WAS WELL PREPARED FOR THE SUBJECT?3.7092.WHETHER THE TEACHER CONDUCTS LECTURES REGULARLY?3.7694.WHETHER THE TEACHER ENCOURAGES QUESTIONS FROM STUDENT AND PROVIDES3.6591.SATISFACTORY ANSWER?7694.QuestionsFeedback : SE CIVIL_2018-19_SEM IFor Section : BQuestionsRatingRatingAddition of the SUBJECT?3.60PROMOM CONTROL AND DISCIPLINEAddition of the SUBJECT?3.4085.PROMOM CONTROL AND DISCIPLINEAddition of the SUBJECT?3.6390.PROMOM CONTROL AND DISCIPLINEAddition of the SUBJECT?3.6390.PROMOM CONTROL AND DISCIPLINEAddition of the SUBJECT?3.6390.PROMOM CONTROL AND DISCIPLINEAddition of the SUBJECT?3.6390.   | .75 %          |  |       |
| NEATNESS AND CLARITY OF WRITING ON BLACK BOARD2.7268.WHETHER TEACHER SOLVE OR DISCUSES UNIVERSITY QUESTION PAPER IN CLASSROOM?3.6491.WHETHER THE TEACHER WAS WELL PREPARED FOR THE SUBJECT?3.7092.WHETHER THE TEACHER CONDUCTS LECTURES REGULARLY?3.7694.WHETHER THE TEACHER ENCOURAGES QUESTIONS FROM STUDENT AND PROVIDES3.6591.SATISFACTORY ANSWER?Feedback : SE CIVIL_2018-19_SEM IFor Section : BQuestionsRatingRatingRatingCLASS ROOM CONTROL AND DISCIPLINE3.4085.HOW DOSE THE TEACHER EXPLAIN THE SUBJECT?3.6390.  | .50 %          |  |       |
| WHETHER TEACHER SOLVE OR DISCUSSES UNIVERSITY QUESTION PAPER IN CLASSROOM?3.6491.WHETHER THE TEACHER WAS WELL PREPARED FOR THE SUBJECT?3.7092.WHETHER THE TEACHER CONDUCTS LECTURES REGULARLY?3.7694.WHETHER THE TEACHER ENCOURAGES QUESTIONS FROM STUDENT AND PROVIDES<br>SATISFACTORY ANSWER?3.6591. <b>Guestions</b> For Section : BRatingRatingQuestions3.4085.HOW DOSE THE TEACHER EXPLAIN THE SUBJECT?3.6390.  | .00 %          |  |       |
| WHETHER THE TEACHER WAS WELL PREPARED FOR THE SUBJECT?3.7092.WHETHER THE TEACHER CONDUCTS LECTURES REGULARLY?3.7694.WHETHER THE TEACHER ENCOURAGES QUESTIONS FROM STUDENT AND PROVIDES3.6591.SATISFACTORY ANSWER?For Section : B   | .00 %          |  |       |
| WHETHER THE TEACHER CONDUCTS LECTURES REGULARLY?3.7694.WHETHER THE TEACHER ENCOURAGES QUESTIONS FROM STUDENT AND PROVIDES3.6591.SATISFACTORY ANSWER?For Section : BRatingRatingQuestionsRatingRating85.CLASS ROOM CONTROL AND DISCIPLINE3.6390.HOW DOSE THE TEACHER EXPLAIN THE SUBJECT?3.6390.  | .50 %          |  |       |
| WHETHER THE TEACHER ENCOURAGES QUESTIONS FROM STUDENT AND PROVIDES       3.65       91.         SATISFACTORY ANSWER?       For Section : B       200         Questions       For Section : B       Rating         Questions       3.40       85.         HOW DOSE THE TEACHER EXPLAIN THE SUBJECT?       3.63       90.  | .00 %          |  |       |
| QuestionsRatingCLASS ROOM CONTROL AND DISCIPLINE3.40HOW DOSE THE TEACHER EXPLAIN THE SUBJECT?3.63  | .25 %          |  |       |
| CLASS ROOM CONTROL AND DISCIPLINE3.4085.HOW DOSE THE TEACHER EXPLAIN THE SUBJECT?3.6390.   |                |  |       |
| HOW DOSE THE TEACHER EXPLAIN THE SUBJECT? 3.63 90.   |                |  |       |
|  | 205.21/1/82    |  |       |
|  |                |  |       |
|  | 00 %           |  |       |
|  | .25 %          |  |       |
|  | .50 %          |  |       |
|  | 0.50 %         |  |       |
|  | .75 %          |  |       |
| WHETHER THE TEACHER ENCOURAGES QUESTIONS FROM STUDENT AND PROVIDES       3.63       90.         SATISFACTORY ANSWER?       3.63       90.  | ).75 %         |  |       |

Total No Of Students : 39

#### All Question Average Rating :

86.42 %

# Staff Name : KHUBCHANDANI JYOTI ASHOK

Subject : ENGG MATHEMATICS-I

3.46

Feedback : FE(2018-19) SEM-I

## For Section : D

| Questions   | Rating | Rating % |
|---|--------|----------|
| CLASS ROOM CONTROL AND DISCIPLINE   | 3.52   | 88.00 %  |
| HOW DOSE THE TEACHER EXPLAIN THE SUBJECT?                                 | 3.36   | 84.00 %  |
| HOW IS CLARITY OF COMMUNICATION AND SPEED OF DELIVERY?                    | 3.27   | 81.75 %  |
| NEATNESS AND CLARITY OF WRITING ON BLACK BOARD                            | 3.26   | 81.50 %  |
| WHETHER TEACHER SOLVE OR DISCUSES UNIVERSITY QUESTION PAPER IN CLASSROOM? | 2.84   | 71.00 %  |
| WHETHER THE TEACHER WAS WELL PREPARED FOR THE SUBJECT?                    | 3.38   | 84.50 %  |
| COE DE LI I I I I   |        |          |

| WHETHER THE TEACHER CONDUCTS LECTURES REGULARLY?  | 2.98 | 74.50 %* |
|---|------|----------|
| WHETHER THE TEACHER ENCOURAGES QUESTIONS FROM STUDENT AND PROVIDES SATISFACTORY ANSWER? | 3.63 | 90.75 %  |

## All Question Average Rating : 3.28

82.00 %

## Staff Name : HALNOR SURESHKUMAR JAYRAM Feedback : FE(2018-19) SEM-I

# Subject : ENGINEERING CHEMISTRY

For Section : A

| Questions  | Rating                               | Rating %  |
|--|--------------------------------------|---|
| CLASS ROOM CONTROL AND DISCIPLINE  | 3.89                                 | 97.25 %   |
| HOW DOSE THE TEACHER EXPLAIN THE SUBJECT?  | 3.71                                 | 92.75 %   |
| HOW IS CLARITY OF COMMUNICATION AND SPEED OF DELIVERY?   | 3.85                                 | 96.25 %   |
| NEATNESS AND CLARITY OF WRITING ON BLACK BOARD   | 3.78                                 | 94.50 %   |
| WHETHER TEACHER SOLVE OR DISCUSES UNIVERSITY QUESTION PAPER IN CLASSROOM?  | 3.96                                 | 99.00 %   |
| WHETHER THE TEACHER WAS WELL PREPARED FOR THE SUBJECT?   | 3.80                                 | 95.00 %   |
| WHETHER THE TEACHER CONDUCTS LECTURES REGULARLY?   | 3.76                                 | 94.00 %   |
| WHETHER THE TEACHER ENCOURAGES QUESTIONS FROM STUDENT AND PROVIDES SATISFACTORY ANSWER?  | 3.84                                 | 96.00 %   |
| Feedback : FE(2018-19) SEM-I For Section : C   |                                      |   |
| Feedback : FE(2018-19) SEM-I For Section : C Questions   | Rating                               | Rating %  |
| Questions  | Rating<br>3.16                       | 1   |
| Questions<br>CLASS ROOM CONTROL AND DISCIPLINE   |                                      | 79.00 %   |
|  | 3.16                                 | <b>Rating %</b><br>79.00 %<br>83.25 %<br>81.75 %    |
| Questions<br>CLASS ROOM CONTROL AND DISCIPLINE<br>HOW DOSE THE TEACHER EXPLAIN THE SUBJECT?  | 3.16<br>3.33                         | 79.00 %<br>83.25 %                                  |
| Questions<br>CLASS ROOM CONTROL AND DISCIPLINE<br>HOW DOSE THE TEACHER EXPLAIN THE SUBJECT?<br>HOW IS CLARITY OF COMMUNICATION AND SPEED OF DELIVERY?<br>NEATNESS AND CLARITY OF WRITING ON BLACK BOARD  | 3.16<br>3.33<br>3.27                 | 79.00 %<br>83.25 %<br>81.75 %                       |
| Questions<br>CLASS ROOM CONTROL AND DISCIPLINE<br>HOW DOSE THE TEACHER EXPLAIN THE SUBJECT?<br>HOW IS CLARITY OF COMMUNICATION AND SPEED OF DELIVERY?  | 3.16<br>3.33<br>3.27<br>3.00         | 79.00 %<br>83.25 %<br>81.75 %<br>75.00 %            |
| Questions<br>CLASS ROOM CONTROL AND DISCIPLINE<br>HOW DOSE THE TEACHER EXPLAIN THE SUBJECT?<br>HOW IS CLARITY OF COMMUNICATION AND SPEED OF DELIVERY?<br>NEATNESS AND CLARITY OF WRITING ON BLACK BOARD<br>WHETHER TEACHER SOLVE OR DISCUSES UNIVERSITY QUESTION PAPER IN CLASSROOM? | 3.16<br>3.33<br>3.27<br>3.00<br>3.62 | 79.00 %<br>83.25 %<br>81.75 %<br>75.00 %<br>90.50 % |

Total No Of Students : 21

#### All Question Average Rating : 3.60

89.97 %

# Staff Name : HAJARE CHANDU TUKARAM

Feedback : FE(2018-19) SEM-I

#### Subject : ENGINEERING CHEMISTRY

For Section : E

| Questions   | Rating | Rating % |
|---|--------|----------|
| CLASS ROOM CONTROL AND DISCIPLINE   | 3.38   | 84.50 %  |
| HOW DOSE THE TEACHER EXPLAIN THE SUBJECT?   | 3.43   | 85.75 %  |
| HOW IS CLARITY OF COMMUNICATION AND SPEED OF DELIVERY?                                  | 3.54   | 88.50 %  |
| NEATNESS AND CLARITY OF WRITING ON BLACK BOARD  | 3.35   | 83.75 %  |
| WHETHER TEACHER SOLVE OR DISCUSES UNIVERSITY QUESTION PAPER IN CLASSROOM?               | 3.37   | 84.25 %  |
| WHETHER THE TEACHER WAS WELL PREPARED FOR THE SUBJECT?                                  | 3.48   | 87.00 %  |
| WHETHER THE TEACHER CONDUCTS LECTURES REGULARLY?  | 3.63   | 90.75 %  |
| WHETHER THE TEACHER ENCOURAGES QUESTIONS FROM STUDENT AND PROVIDES SATISFACTORY ANSWER? | 3.55   | 88.75 %  |

### Total No Of Students : 21

#### Staff Name : KANDAKE RAHUL ASHOK

#### Feedback : BE MECH\_2018-19 SEM I

Subject : HYDRAULICS AND PNEUMATICS For Section : A

All Question Average Rating :

Questions

Rating

3.47

Rating %

86.66 %

| ČLASS ROOM CONTROL AND DISCIPLINE  | 3.85 | 96.25 %  |
|--|------|----------|
| HOW DOSE THE TEACHER EXPLAIN THE SUBJECT?  | 3.97 | 99.25 %  |
| HOW IS CLARITY OF COMMUNICATION AND SPEED OF DELIVERY?                                     | 3.85 | 96.25 %  |
| NEATNESS AND CLARITY OF WRITING ON BLACK BOARD   | 3.92 | 98.00 %  |
| WHETHER TEACHER SOLVE OR DISCUSES UNIVERSITY QUESTION PAPER IN CLASSROOM?                  | 3.79 | 94.75 %  |
| WHETHER THE TEACHER WAS WELL PREPARED FOR THE SUBJECT?                                     | 4.00 | 100.00 % |
| WHETHER THE TEACHER CONDUCTS LECTURES REGULARLY?   | 3.96 | 99.00 %  |
| WHETHER THE TEACHER ENCOURAGES QUESTIONS FROM STUDENT AND PROVIDES<br>SATISFACTORY ANSWER? | 3.82 | 95.50 %  |

#### All Question Average Rating : 3.90

97.38 %

#### Staff Name : MANE ARCHANA RAJENDRA

#### Subject : ELECTRONICS SYSTEM DESIGN For Section : A

#### Feedback : TE ETC\_2018-19 SEM I

| Questions   | Rating | Rating % |
|---|--------|----------|
| CLASS ROOM CONTROL AND DISCIPLINE   | 3.05   | 76.25 %  |
| HOW DOSE THE TEACHER EXPLAIN THE SUBJECT?   | 3.33   | 83.25 %  |
| HOW IS CLARITY OF COMMUNICATION AND SPEED OF DELIVERY?                                  | 3.33   | 83.25 %  |
| NEATNESS AND CLARITY OF WRITING ON BLACK BOARD  | 3.40   | 85.00 %  |
| WHETHER TEACHER SOLVE OR DISCUSES UNIVERSITY QUESTION PAPER IN CLASSROOM?               | 3.21   | 80.25 %  |
| WHETHER THE TEACHER WAS WELL PREPARED FOR THE SUBJECT?                                  | 3.53   | 88.25 %  |
| WHETHER THE TEACHER CONDUCTS LECTURES REGULARLY?  | 3.60   | 90.00 %  |
| WHETHER THE TEACHER ENCOURAGES QUESTIONS FROM STUDENT AND PROVIDES SATISFACTORY ANSWER? | 3.52   | 88.00 %  |

#### **Total No Of Students :** 15

#### All Question Average Rating : 3.37

84.28 %

Staff Name : GHORPADE DATTATRAY SOPAN

Subject : CAD CAM AND AUTOMATION

Feedback : BE MECH\_2018-19 SEM I

For Section : C

| Questions   |      | Rating % |  |
|---|------|----------|--|
| CLASS ROOM CONTROL AND DISCIPLINE   | 3.67 | 91.75 %  |  |
| HOW DOSE THE TEACHER EXPLAIN THE SUBJECT?   | 3.47 | 86.75 %  |  |
| HOW IS CLARITY OF COMMUNICATION AND SPEED OF DELIVERY?                                  | 3.47 | 86.75 %  |  |
| NEATNESS AND CLARITY OF WRITING ON BLACK BOARD  | 3.62 | 90.50 %  |  |
| WHETHER TEACHER SOLVE OR DISCUSES UNIVERSITY QUESTION PAPER IN CLASSROOM?               | 3.62 | 90.50 %  |  |
| WHETHER THE TEACHER WAS WELL PREPARED FOR THE SUBJECT?                                  | 3.46 | 86.50 %  |  |
| WHETHER THE TEACHER CONDUCTS LECTURES REGULARLY?  | 3.62 | 90.50 %  |  |
| WHETHER THE TEACHER ENCOURAGES QUESTIONS FROM STUDENT AND PROVIDES SATISFACTORY ANSWER? | 3.38 | 84.50 %  |  |

Total No Of Students : 25

# Staff Name : GODGE RENUKA AMIT

All Question Average Rating : 3.54

%

Feedback : SE ETC\_2018-19\_SEM I

Subject : ECM For Section : A

| 8 | 8 | 4 | 7 | 0 |
|---|---|---|---|---|
|   |   |   |   |   |

| Questions   |      | Rating % |  |
|---|------|----------|--|
| CLASS ROOM CONTROL AND DISCIPLINE   | 3.00 | 75.00 %  |  |
| HOW IS CLARITY OF COMMUNICATION AND SPEED OF DELIVERY?                    | 3.00 | 75.00 %  |  |
| NEATNESS AND CLARITY OF WRITING ON BLACK BOARD                            | 3.00 | 75.00 %  |  |
| WHETHER TEACHER SOLVE OR DISCUSES UNIVERSITY QUESTION PAPER IN CLASSROOM? | 3.00 | 75.00 %  |  |
| WHETHER THE TEACHER WAS WELL PREPARED FOR THE SUBJECT?                    | 3.00 | 75.00 %  |  |
| WHETHER THE TEACHER CONDUCTS LECTURES REGULARLY?                          | 2.00 | 50.00 %  |  |

#### All Question Average Rating : 2.83

## Staff Name : GHOLAP SWATI BALASAHEB

#### Subject : ELECTRONIC MEASURING INSTRUMENTS AND TOOLS For Section : A

Feedback : SE ETC\_2018-19\_SEM I

1

| Questions   |      | Rating % |  |
|---|------|----------|--|
| CLASS ROOM CONTROL AND DISCIPLINE   | 2.00 | 50.00 %  |  |
| HOW IS CLARITY OF COMMUNICATION AND SPEED OF DELIVERY?                    | 3.00 | 75.00 %  |  |
| NEATNESS AND CLARITY OF WRITING ON BLACK BOARD                            | 3.00 | 75.00 %  |  |
| WHETHER TEACHER SOLVE OR DISCUSES UNIVERSITY QUESTION PAPER IN CLASSROOM? | 2.00 | 50.00 %  |  |
| WHETHER THE TEACHER WAS WELL PREPARED FOR THE SUBJECT?                    | 4.00 | 100.00 % |  |
| WHETHER THE TEACHER CONDUCTS LECTURES REGULARLY?                          | 2.00 | 50.00 %  |  |

#### Total No Of Students : 1

#### All Question Average Rating : 2.67

66.67 %

57.81 %

70.83 %

# Staff Name : JAYAKUMAR JAJAYARAMAN

#### Feedback : TE MECH\_2018-19 SEM I

Subject : DESIGN OF MACHINE **ELEMENTS I** For Section : C

| Questions   |      | Rating % |  |
|---|------|----------|--|
| CLASS ROOM CONTROL AND DISCIPLINE   | 1.50 | 37.50 %  |  |
| HOW DOSE THE TEACHER EXPLAIN THE SUBJECT?   | 3.00 | 75.00 %  |  |
| HOW IS CLARITY OF COMMUNICATION AND SPEED OF DELIVERY?                                  | 2.00 | 50.00 %  |  |
| NEATNESS AND CLARITY OF WRITING ON BLACK BOARD  | 3.00 | 75.00 %  |  |
| WHETHER TEACHER SOLVE OR DISCUSES UNIVERSITY QUESTION PAPER IN CLASSROOM?               | 2.00 | 50.00 %  |  |
| WHETHER THE TEACHER WAS WELL PREPARED FOR THE SUBJECT?                                  | 3.00 | 75.00 %  |  |
| WHETHER THE TEACHER CONDUCTS LECTURES REGULARLY?  | 3.00 | 75.00 %  |  |
| WHETHER THE TEACHER ENCOURAGES QUESTIONS FROM STUDENT AND PROVIDES SATISFACTORY ANSWER? | 1.00 | 25.00 %  |  |

Total No Of Students : 1

All Question Average Rating : 2.31

Feedback : TE CIVIL\_2018-19 SEM I

Staff Name : LANGHE KALURAM SUBHASH

Subject : FLUID MECHANICS II

For Section : A

G ). Principal alrao Vikhe Patil

| Questions   | Rating       | Rating %           |
|---|--------------|--------------------|
| CLASS ROOM CONTROL AND DISCIPLINE   | 3.60         | 90.00 %            |
| HOW DOSE THE TEACHER EXPLAIN THE SUBJECT?   |              | 80.75 %            |
| HOW IS CLARITY OF COMMUNICATION AND SPEED OF DELIVERY?                                  |              | 85.00 %            |
| NEATNESS AND CLARITY OF WRITING ON BLACK BOARD  | 3.68         | 92.00 %            |
| WHETHER TEACHER SOLVE OR DISCUSES UNIVERSITY QUESTION PAPER IN CLASSROOM?               |              | 95.25 %            |
| WHETHER THE TEACHER WAS WELL PREPARED FOR THE SUBJECT?                                  | 3.60         | 90.00 %            |
| WHETHER THE TEACHER CONDUCTS LECTURES REGULARLY?  | 3.63         | 90.75 %            |
| WHETHER THE TEACHER ENCOURAGES QUESTIONS FROM STUDENT AND PROVIDES SATISFACTORY ANSWER? | 3.55         | 88.75 %            |
| Feedback : TE CIVIL_2018-19 SEM I For Section : B                                       | 2.52         |                    |
| Questions   | Rating       | Rating %           |
| CLASS ROOM CONTROL AND DISCIPLINE   | 2.50         | 62.50 %            |
| NAME AND THE TOTAL AND THE AND THE AND TOTAL  | 2.50         | 62.50 %            |
| HOW DOSE THE TEACHER EXPLAIN THE SUBJECT?   |              |                    |
| HOW IS CLARITY OF COMMUNICATION AND SPEED OF DELIVERY?                                  | 2.50         | 62.50 %            |
|   | 2.50<br>2.50 | 62.50 %<br>62.50 % |



| WHETHER THE TEACHER WAS WELL PREPARED FOR THE SUBJECT?                                  | 2.50 | 62.50 % |
|---|------|---------|
| WHETHER THE TEACHER CONDUCTS LECTURES REGULARLY?  | 2.50 | 62.50 % |
| WHETHER THE TEACHER ENCOURAGES QUESTIONS FROM STUDENT AND PROVIDES SATISFACTORY ANSWER? | 2.50 | 62.50 % |

#### All Question Average Rating : 3.03

75.78 %

### Staff Name : AHER AMRUT SAHEBRAO

#### Subject : DESIGN OF MACHINE ELEMENTS I For Section : B

Feedback : TE MECH 2018-19 SEM I

16

| CLASS ROOM CONTROL AND DISCIPLINE<br>HOW DOSE THE TEACHER EXPLAIN THE SUBJECT?  |                                      | Rating %   |  |
|---|--------------------------------------|--|--|
| HOW DOSE THE TEACHER EXPLAIN THE SUBJECT?   | 4.00                                 | 100.00 %   |  |
|   | 3.63                                 | 90.75 %  |  |
| HOW IS CLARITY OF COMMUNICATION AND SPEED OF DELIVERY?  | 3.86                                 | 96.50 %  |  |
| NEATNESS AND CLARITY OF WRITING ON BLACK BOARD  | 3.63                                 | 90.75 %  |  |
| WHETHER TEACHER SOLVE OR DISCUSES UNIVERSITY QUESTION PAPER IN CLASSROOM?   | 3.93                                 | 98.25 %  |  |
| WHETHER THE TEACHER WAS WELL PREPARED FOR THE SUBJECT?  | 3.83                                 | 95.75 %  |  |
| WHETHER THE TEACHER CONDUCTS LECTURES REGULARLY?  | 4.00                                 | 100.00 %   |  |
| WHETHER THE TEACHER ENCOURAGES QUESTIONS FROM STUDENT AND PROVIDES SATISFACTORY ANSWER?   | 3.86                                 | 96.50 %  |  |
|   |                                      |  |  |
| Questions   | Rating                               | Rating %   |  |
| Questions CLASS ROOM CONTROL AND DISCIPLINE   | Rating<br>3.81                       | Rating %   |  |
| CLASS ROOM CONTROL AND DISCIPLINE   | 0                                    |  |  |
| CLASS ROOM CONTROL AND DISCIPLINE<br>HOW DOSE THE TEACHER EXPLAIN THE SUBJECT?  | 3.81                                 | 95.25 %  |  |
|   | 3.81<br>4.00                         | 95.25 %<br>100.00 %                                  |  |
| CLASS ROOM CONTROL AND DISCIPLINE<br>HOW DOSE THE TEACHER EXPLAIN THE SUBJECT?<br>HOW IS CLARITY OF COMMUNICATION AND SPEED OF DELIVERY?  | 3.81<br>4.00<br>3.85                 | 95.25 %<br>100.00 %<br>96.25 %<br>98.00 %            |  |
| CLASS ROOM CONTROL AND DISCIPLINE<br>HOW DOSE THE TEACHER EXPLAIN THE SUBJECT?<br>HOW IS CLARITY OF COMMUNICATION AND SPEED OF DELIVERY?<br>NEATNESS AND CLARITY OF WRITING ON BLACK BOARD  | 3.81<br>4.00<br>3.85<br>3.92         | 95.25 %<br>100.00 %<br>96.25 %                       |  |
| CLASS ROOM CONTROL AND DISCIPLINE<br>HOW DOSE THE TEACHER EXPLAIN THE SUBJECT?<br>HOW IS CLARITY OF COMMUNICATION AND SPEED OF DELIVERY?<br>NEATNESS AND CLARITY OF WRITING ON BLACK BOARD<br>WHETHER TEACHER SOLVE OR DISCUSES UNIVERSITY QUESTION PAPER IN CLASSROOM? | 3.81<br>4.00<br>3.85<br>3.92<br>3.86 | 95.25 %<br>100.00 %<br>96.25 %<br>98.00 %<br>96.50 % |  |

#### Total No Of Students : 23

#### All Question Average Rating : 3.87

96.77 %

Page 31 of 33

Staff Name : KHANKE VENUSHREE SURYAKANT

# Subject : GEOTECHNICAL ENGINEERING

Feedback : SE CIVIL\_2018-19\_SEM I

For Section : A

| Questions   |             | Rating | Rating % |
|---|-------------|--------|----------|
| CLASS ROOM CONTROL AND DISCIPLINE   |             | 2.96   | 74.00 %  |
| HOW DOSE THE TEACHER EXPLAIN THE SUBJECT?   |             | 2.71   | 67.75 %  |
| HOW IS CLARITY OF COMMUNICATION AND SPEED OF DELIVERY?                                  |             | 2.94   | 73.50 %  |
| NEATNESS AND CLARITY OF WRITING ON BLACK BOARD  | 12. 1. 37.1 | 2.40   | 60.00 %  |
| WHETHER TEACHER SOLVE OR DISCUSES UNIVERSITY QUESTION PAPER IN CLASSE                   | DOM?        | 3.00   | 75.00 %  |
| WHETHER THE TEACHER WAS WELL PREPARED FOR THE SUBJECT?                                  |             | 3.00   | 75.00 %  |
| WHETHER THE TEACHER CONDUCTS LECTURES REGULARLY?  |             | 3.26   | 81.50 %  |
| WHETHER THE TEACHER ENCOURAGES QUESTIONS FROM STUDENT AND PROVIDES SATISFACTORY ANSWER? |             | 2.93   | 73.25 %  |
| Feedback : TE CIVIL_2018-19 SEM I For Section   | on : A      |        |          |
| Questions   |             | Rating | Rating % |
| CLASS ROOM CONTROL AND DISCIPLINE   |             | 3.30   | 82.50 %  |

| HOW DOSE THE TEACHER EXPLAIN THE SUBJECT?  | 3.00 | 75.00 %* |
|--|------|----------|
| HOW IS CLARITY OF COMMUNICATION AND SPEED OF DELIVERY?                                     | 3.25 | 81.25 %  |
| NEATNESS AND CLARITY OF WRITING ON BLACK BOARD   | 3.37 | 84.25 %  |
| WHETHER TEACHER SOLVE OR DISCUSES UNIVERSITY QUESTION PAPER IN CLASSROOM?                  | 3.33 | 83.25 %  |
| WHETHER THE TEACHER WAS WELL PREPARED FOR THE SUBJECT?                                     | 3.40 | 85.00 %  |
| WHETHER THE TEACHER CONDUCTS LECTURES REGULARLY?   | 3.26 | 81.50 %  |
| WHETHER THE TEACHER ENCOURAGES QUESTIONS FROM STUDENT AND PROVIDES<br>SATISFACTORY ANSWER? | 3.20 | 80.00 %  |

All Question Average Rating : 3.08

77.05 %

### Staff Name : ANARSE KALYANI KAMALAKAR

### Feedback : SE IT\_2018-19\_SEM I

Subject : PROBLEM SOLVING AND OBJECT ORIENTED PROGRAMMING For Section : A

| Questions  |                                      | Rating %  |  |
|--|--------------------------------------|---|--|
| CLASS ROOM CONTROL AND DISCIPLINE  | 3.09                                 | 77.25 %   |  |
| HOW DOSE THE TEACHER EXPLAIN THE SUBJECT?  | 3.20                                 | 80.00 %   |  |
| HOW IS CLARITY OF COMMUNICATION AND SPEED OF DELIVERY?   | 3.14                                 | 78.50 %   |  |
| NEATNESS AND CLARITY OF WRITING ON BLACK BOARD   | 2.88                                 | 72.00 %   |  |
| WHETHER TEACHER SOLVE OR DISCUSES UNIVERSITY QUESTION PAPER IN CLASSROOM?  | 3.12                                 | 78.00 %   |  |
| WHETHER THE TEACHER WAS WELL PREPARED FOR THE SUBJECT?   | 3.26                                 | 81.50 %   |  |
| WHETHER THE TEACHER CONDUCTS LECTURES REGULARLY?   | 3.46                                 | 86.50 %   |  |
| WHETHER THE TEACHER ENCOURAGES QUESTIONS FROM STUDENT AND PROVIDES SATISFACTORY ANSWER?  | 3.04                                 | 76.00 %   |  |
| Feedback : BE IT_2018-19 SEM I For Section : A   |                                      |   |  |
|  | Rating                               | Rating %  |  |
| Feedback : BE IT_2018-19 SEM I     For Section : A       Questions       CLASS ROOM CONTROL AND DISCIPLINE   | Rating<br>3.17                       | <b>Rating %</b><br>79.25 %                          |  |
| Questions  |                                      | 1   |  |
| Questions<br>CLASS ROOM CONTROL AND DISCIPLINE   | 3.17                                 | 79.25 %   |  |
| Questions<br>CLASS ROOM CONTROL AND DISCIPLINE<br>HOW DOSE THE TEACHER EXPLAIN THE SUBJECT?<br>HOW IS CLARITY OF COMMUNICATION AND SPEED OF DELIVERY?  | 3.17<br>3.06                         | 79.25 %<br>76.50 %                                  |  |
| Questions<br>CLASS ROOM CONTROL AND DISCIPLINE<br>HOW DOSE THE TEACHER EXPLAIN THE SUBJECT?<br>HOW IS CLARITY OF COMMUNICATION AND SPEED OF DELIVERY?<br>NEATNESS AND CLARITY OF WRITING ON BLACK BOARD  | 3.17<br>3.06<br>2.97                 | 79.25 %<br>76.50 %<br>74.25 %<br>82.00 %            |  |
| Questions<br>CLASS ROOM CONTROL AND DISCIPLINE<br>HOW DOSE THE TEACHER EXPLAIN THE SUBJECT?<br>HOW IS CLARITY OF COMMUNICATION AND SPEED OF DELIVERY?<br>NEATNESS AND CLARITY OF WRITING ON BLACK BOARD<br>WHETHER TEACHER SOLVE OR DISCUSES UNIVERSITY QUESTION PAPER IN CLASSROOM? | 3.17<br>3.06<br>2.97<br>3.28         | 79.25 %<br>76.50 %<br>74.25 %<br>82.00 %<br>83.75 % |  |
| Questions<br>CLASS ROOM CONTROL AND DISCIPLINE<br>HOW DOSE THE TEACHER EXPLAIN THE SUBJECT?  | 3.17<br>3.06<br>2.97<br>3.28<br>3.35 | 79.25 %<br>76.50 %<br>74.25 %                       |  |

Total No Of Students : 48

All Question Average Rating : 3.21

80.17 %

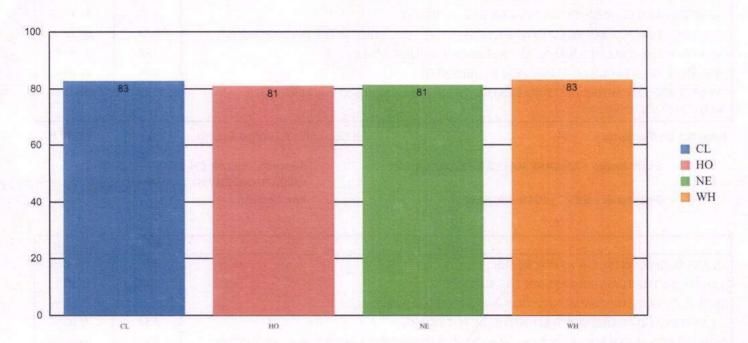
# Staff Name : BORA TUSHAR ASHOK

Feedback : TE MECH\_2018-19 SEM I

Subject : HEAT TRANSFER For Section : A

| Questions   |      | Rating % |  |
|---|------|----------|--|
| CLASS ROOM CONTROL AND DISCIPLINE   | 3.67 | 91.75 %  |  |
| HOW DOSE THE TEACHER EXPLAIN THE SUBJECT?   | 3.71 | 92.75 %  |  |
| HOW IS CLARITY OF COMMUNICATION AND SPEED OF DELIVERY?                                  | 3.14 | 78.50 %  |  |
| NEATNESS AND CLARITY OF WRITING ON BLACK BOARD  | 2.74 | 68.50 %  |  |
| WHETHER TEACHER SOLVE OR DISCUSES UNIVERSITY QUESTION PAPER IN CLASSROOM?               | 2.63 | 65.75 %  |  |
| WHETHER THE TEACHER WAS WELL PREPARED FOR THE SUBJECT?                                  | 3.50 | 87.50 %  |  |
| WHETHER THE TEACHER CONDUCTS LECTURES REGULARLY?  | 3.77 | 94.25 %  |  |
| WHETHER THE TEACHER ENCOURAGES QUESTIONS FROM STUDENT AND PROVIDES SATISFACTORY ANSWER? | 3.60 | 90.00 %  |  |







Dy. Dire tor (Tech.) Dr. Vithalrao Vikhe Patil Foundation Vadgaon Gupta (Vilad Ghat), Ahmednagar

**HOD Sign** 

# R. VITHALRAGNACKINIEERANIG COLLEGE OF

O MIDC, VILAD GHAT, AHMEDNAGAR - 414111

# **Staff Wise Feedback**

Feedback for the year : 2019-2020 Branch : FIRST YR Year : 1ST YR

#### Staff Name : AUTADE PANKAJ BHAUSAHEB

Feedback : FE\_2019-20\_SEM-I

#### Subject : ENGINEERING MECHANICS

For Section : F

| Questions  | Rating | Rating % 83.25 % |  |
|--|--------|------------------|--|
| CLASS ROOM CONTROL AND DISCIPLINE  | 3.33   |                  |  |
| HOW DOSE THE TEACHER EXPLAIN THE SUBJECT?  | 2.95   | 73.75 %          |  |
| HOW IS CLARITY OF COMMUNICATION AND SPEED OF DELIVERY?                                     | 2.80   | 70.00 %          |  |
| NEATNESS AND CLARITY OF WRITING ON BLACK BOARD   | 3.10   | 77.50 %          |  |
| WHETHER TEACHER SOLVE OR DISCUSES UNIVERSITY QUESTION PAPER IN CLASSROOM?                  | 3.32   | 83.00 %          |  |
| WHETHER THE TEACHER WAS WELL PREPARED FOR THE SUBJECT?                                     | 3.09   | 77.25 %          |  |
| WHETHER THE TEACHER CONDUCTS LECTURES REGULARLY?   |        | 85.75 %          |  |
| WHETHER THE TEACHER ENCOURAGES QUESTIONS FROM STUDENT AND PROVIDES<br>SATISFACTORY ANSWER? |        | 76.00 %          |  |

Total No Of Students : 16

# Subject : ENGINEERING MECHANICS

3.13

All Question Average Rating :

For Section : D

## Staff Name : AYAN ASIMKUMAR SENGUPTA Feedback : FE \_REVISED\_SEM\_I\_2019-20

| Questions  | Rating | Rating % |  |
|--|--------|----------|--|
| CLASS ROOM CONTROL AND DISCIPLINE  | 3.15   |          |  |
| HOW DOSE THE TEACHER EXPLAIN THE SUBJECT?  | 3.41   | 85.25 %  |  |
| NEATNESS AND CLARITY OF WRITING ON BLACK BOARD   |        | 89.50 %  |  |
| WHETHER TEACHER SOLVE OR DISCUSES UNIVERSITY QUESTION PAPER IN CLASSROOM?  | 2.98   | 74.50 %  |  |
| WHETHER THE TEACHER WAS WELL PREPARED FOR THE SUBJECT?   | 3.55   | 88.75 %  |  |
| WHETHER THE TEACHER CONDUCTS LECTURES REGULARLY?   |        | 93.00 %  |  |
| WHETHER THE TEACHER CONDUCTS LECTURES REGULARLY?<br>WHETHER THE TEACHER ENCOURAGES QUESTIONS FROM STUDENT AND PROVIDES<br>SATISFACTORY ANSWER? |        | 78.75 %  |  |

Total No Of Students : 30

All Question Average Rating : 3.36

84.07 %

78.31 %

Staff Name : BHANDARI PIYUSH KHUSHALCHAND

Feedback : FE\_2019-20\_SEM-I

Subject : ENGINEERING MECHANICS

For Section : B

| Questions   |      | Rating % |  |
|---|------|----------|--|
| CLASS ROOM CONTROL AND DISCIPLINE   | 3.14 | 78.50 %  |  |
| HOW DOSE THE TEACHER EXPLAIN THE SUBJECT?   | 3.18 | 79.50 %  |  |
| HOW IS CLARITY OF COMMUNICATION AND SPEED OF DELIVERY?                                  | 3.04 | 76.00 %  |  |
| NEATNESS AND CLARITY OF WRITING ON BLACK BOARD  | 3.48 | 87.00 %  |  |
| WHETHER TEACHER SOLVE OR DISCUSES UNIVERSITY QUESTION PAPER IN CLASSROOM?               | 3.50 | 87.50 %  |  |
| WHETHER THE TEACHER WAS WELL PREPARED FOR THE SUBJECT?                                  | 3.57 | 89.25 %  |  |
| WHETHER THE TEACHER CONDUCTS LECTURES REGULARLY?  | 3.57 | 89.25 %  |  |
| WHETHER THE TEACHER ENCOURAGES QUESTIONS FROM STUDENT AND PROVIDES SATISFACTORY ANSWER? | 2.70 | 67.50 %  |  |
|   | 1    |          |  |

Total No Of Students : 24

# All Question Average Rating : 3.27

Subject : STRENGTH OF MATERIALS

81.81 %

Staff Name : KALE KISHOR BHASKAR



#### Feedback : SE\_MECH\_2019-20\_SEM-I

| Questions   | Rating | Rating % |  |
|---|--------|----------|--|
| CLASS ROOM CONTROL AND DISCIPLINE   | 2.89   |          |  |
| HOW DOSE THE TEACHER EXPLAIN THE SUBJECT?   | 2.29   | 57.25 %  |  |
| HOW IS CLARITY OF COMMUNICATION AND SPEED OF DELIVERY?                                  | 2.56   | 64.00 %  |  |
| NEATNESS AND CLARITY OF WRITING ON BLACK BOARD  | 2.72   | 68.00 %  |  |
| WHETHER TEACHER SOLVE OR DISCUSES UNIVERSITY QUESTION PAPER IN CLASSROOM?               | 2.58   | 64.50 %  |  |
| WHETHER THE TEACHER WAS WELL PREPARED FOR THE SUBJECT?                                  | 2.46   | 61.50 %  |  |
| WHETHER THE TEACHER CONDUCTS LECTURES REGULARLY?  |        | 90.00 %  |  |
| WHETHER THE TEACHER ENCOURAGES QUESTIONS FROM STUDENT AND PROVIDES SATISFACTORY ANSWER? | 2.36   | 59.00 %  |  |

#### Total No Of Students : 22

# All Question Average Rating : 2.68

Subject : TURBO MACHINES

67.06 %

# Feedback : TE\_MECH\_2019-20\_SEM-I

Staff Name : NAVTHAR RAVINDRA RAMBHAU

### For Section : A

Rating Rating % Questions 3.78 94.50 % CLASS ROOM CONTROL AND DISCIPLINE 3.71 92.75 % HOW DOSE THE TEACHER EXPLAIN THE SUBJECT? 3.57 89.25 % HOW IS CLARITY OF COMMUNICATION AND SPEED OF DELIVERY? NEATNESS AND CLARITY OF WRITING ON BLACK BOARD 3.45 86.25 % 3.48 87.00 % WHETHER TEACHER SOLVE OR DISCUSES UNIVERSITY QUESTION PAPER IN CLASSROOM? 91.00 % 3.64 WHETHER THE TEACHER WAS WELL PREPARED FOR THE SUBJECT? 3.55 88.75 % WHETHER THE TEACHER CONDUCTS LECTURES REGULARLY? 3.67 91.75 % WHETHER THE TEACHER ENCOURAGES QUESTIONS FROM STUDENT AND PROVIDES SATISFACTORY ANSWER?

Total No Of Students : 25

#### All Question Average Rating :

90.16 %

# Staff Name : NARWADE PRASHANT ANNASAHEB

Subject : DYNAMICS OF MACHINERY For Section : A

3.61

| Feedback : BE_ | MECH_ | 2019-20_ | SEM-I |
|----------------|-------|----------|-------|
|----------------|-------|----------|-------|

| Questions  |      | Rating % |  |
|--|------|----------|--|
| CLASS ROOM CONTROL AND DISCIPLINE  | 4.00 | 100.00 % |  |
| HOW DOSE THE TEACHER EXPLAIN THE SUBJECT?  |      | 100.00 % |  |
| HOW IS CLARITY OF COMMUNICATION AND SPEED OF DELIVERY?   | 4.00 | 100.00 % |  |
| NEATNESS AND CLARITY OF WRITING ON BLACK BOARD   | 4.00 | 100.00 % |  |
| WHETHER TEACHER SOLVE OR DISCUSES UNIVERSITY QUESTION PAPER IN CLASSROOM?  | 4.00 | 100.00 % |  |
| WHETHER THE TEACHER WAS WELL PREPARED FOR THE SUBJECT?   | 4.00 | 100.00 % |  |
| WHETHER THE TEACHER CONDUCTS LECTURES REGULARLY?   |      | 100.00 % |  |
| WHETHER THE TEACHER CONDUCTS LECTURES REGULARLY?<br>WHETHER THE TEACHER ENCOURAGES QUESTIONS FROM STUDENT AND PROVIDES<br>SATISFACTORY ANSWER? |      | 100.00 % |  |

Total No Of Students :

#### All Question Average Rating : 4.00

100.00 %

Staff Name : SHAH CHANDANA RAMESHCHANDRA

Feedback : TE\_MECH\_2019-20\_SEM-I

4

#### Subject : DESIGN OF MACHINE ELEMENTS I For Section : C

QuestionsRatingCLASS ROOM CONTROL AND DISCIPLINE3.3383.25 %HOW DOSE THE TEACHER EXPLAIN THE SUBJECT?3.0075.00 %HOW IS CLARITY OF COMMUNICATION AND SPEED OF DELIVERY?3.2380.75 %



| NEATNESS AND CLARITY OF WRITING ON BLACK BOARD   | 3.55 | 88.75 % |
|--|------|---------|
| WHETHER TEACHER SOLVE OR DISCUSES UNIVERSITY QUESTION PAPER IN CLASSROOM?                  | 3.17 | 79.25 % |
| WHETHER THE TEACHER WAS WELL PREPARED FOR THE SUBJECT?                                     | 2.92 | 73.00 % |
| WHETHER THE TEACHER CONDUCTS LECTURES REGULARLY?   | 3.33 | 83.25 % |
| WHETHER THE TEACHER ENCOURAGES QUESTIONS FROM STUDENT AND PROVIDES<br>SATISFACTORY ANSWER? | 2.92 | 73.00 % |

All Question Average Rating : 3.18

79.53 %

Staff Name : TAGAD BHARAT TRIMBAK Feedback : SE\_MECH\_2019-20\_SEM-I Subject : THERMODYNAMICS

For Section : A

| Questions   | Rating | Rating % |
|---|--------|----------|
| CLASS ROOM CONTROL AND DISCIPLINE   | 3.57   | 89.25 %  |
| HOW DOSE THE TEACHER EXPLAIN THE SUBJECT?   | 3.21   | 80.25 %  |
| HOW IS CLARITY OF COMMUNICATION AND SPEED OF DELIVERY?                                  | 3.40   | 85.00 %  |
| NEATNESS AND CLARITY OF WRITING ON BLACK BOARD  | 3.76   | 94.00 %  |
| WHETHER TEACHER SOLVE OR DISCUSES UNIVERSITY QUESTION PAPER IN CLASSROOM?               | 3.65   | 91.25 %  |
| WHETHER THE TEACHER WAS WELL PREPARED FOR THE SUBJECT?                                  | 3.69   | 92.25 %  |
| WHETHER THE TEACHER CONDUCTS LECTURES REGULARLY?  | 3.76   | 94.00 %  |
| WHETHER THE TEACHER ENCOURAGES QUESTIONS FROM STUDENT AND PROVIDES SATISFACTORY ANSWER? | 3.28   | 82.00 %  |

Total No Of Students : 22

## All Question Average Rating : 3.54

88.50 %

#### Staff Name : THANGE DATTATRAY BHASKAR

#### Subject : SYSTEM IN MECHANICAL ENGG For Section : E

Feedback : FE\_2019-20\_SEM-I

| Questions  | Rating       | Rating %                      |
|--|--------------|-------------------------------|
| CLASS ROOM CONTROL AND DISCIPLINE  | 2.41         | 60.25 %                       |
| HOW DOSE THE TEACHER EXPLAIN THE SUBJECT?  | 2.67         | 66.75 %                       |
| HOW IS CLARITY OF COMMUNICATION AND SPEED OF DELIVERY?   | 2.67         | 66.75 %                       |
| NEATNESS AND CLARITY OF WRITING ON BLACK BOARD   | 2.46         | 61.50 %                       |
| WHETHER TEACHER SOLVE OR DISCUSES UNIVERSITY QUESTION PAPER IN CLASSROOM?  | 2.65         | 66.25 %                       |
| WHETHER THE TEACHER WAS WELL PREPARED FOR THE SUBJECT?   | 2.59         | 64.75 %                       |
| WHETHER THE TEACHER CONDUCTS LECTURES REGULARLY?   | 3.00         | 75.00 %                       |
| WHETHER THE TEACHER ENCOURAGES QUESTIONS FROM STUDENT AND PROVIDES SATISFACTORY ANSWER?  | 2.00         | 50.00 %                       |
| Questions  | Rating       | Rating %                      |
| CLASS ROOM CONTROL AND DISCIPLINE  | 3.24         | 81.00 %                       |
| HOW DOSE THE TEACHER EXPLAIN THE SUBJECT?  | 3.30         |                               |
| now bose the teacher extent the subject:   |              | 82.50 %                       |
|  | 3.41         | 82.50 %<br>85.25 %            |
| HOW IS CLARITY OF COMMUNICATION AND SPEED OF DELIVERY?   | 3.41<br>3.61 |                               |
| HOW IS CLARITY OF COMMUNICATION AND SPEED OF DELIVERY?<br>NEATNESS AND CLARITY OF WRITING ON BLACK BOARD   | Ga costili   | 85.25 %                       |
| HOW IS CLARITY OF COMMUNICATION AND SPEED OF DELIVERY?<br>NEATNESS AND CLARITY OF WRITING ON BLACK BOARD<br>WHETHER TEACHER SOLVE OR DISCUSES UNIVERSITY QUESTION PAPER IN CLASSROOM?  | 3.61         | 85.25 %<br>90.25 %            |
| HOW DOSE THE TEACHER EARLAIN THE SUBJECT?<br>HOW IS CLARITY OF COMMUNICATION AND SPEED OF DELIVERY?<br>NEATNESS AND CLARITY OF WRITING ON BLACK BOARD<br>WHETHER TEACHER SOLVE OR DISCUSES UNIVERSITY QUESTION PAPER IN CLASSROOM?<br>WHETHER THE TEACHER WAS WELL PREPARED FOR THE SUBJECT?<br>WHETHER THE TEACHER CONDUCTS LECTURES REGULARLY? | 3.61<br>3.54 | 85.25 %<br>90.25 %<br>88.50 % |

Total No Of Students : 25

All Question Average Rating :

74.98 %

Staff Name : WAGHMARE RAJESH SATISH

## Subject : HEAT TRANSFER



ACAD-R-14 Rev-00 Date-15/06/2017 Page 3 of 28

3.00

#### Feedback : TE\_MECH\_2019-20\_SEM-I

| Questions   | Rating | Rating % |
|---|--------|----------|
| CLASS ROOM CONTROL AND DISCIPLINE   | 3.50   | 87.50 %  |
| HOW DOSE THE TEACHER EXPLAIN THE SUBJECT?   | 3.52   | 88.00 %  |
| HOW IS CLARITY OF COMMUNICATION AND SPEED OF DELIVERY?                                  | 3.26   | 81.50 %  |
| NEATNESS AND CLARITY OF WRITING ON BLACK BOARD  | 3.24   | 81.00 %  |
| WHETHER TEACHER SOLVE OR DISCUSES UNIVERSITY QUESTION PAPER IN CLASSROOM?               | 3.55   | 88.75 %  |
| WHETHER THE TEACHER WAS WELL PREPARED FOR THE SUBJECT?                                  | 3.42   | 85.50 %  |
| WHETHER THE TEACHER CONDUCTS LECTURES REGULARLY?  | 3.52   | 88.00 %  |
| WHETHER THE TEACHER ENCOURAGES QUESTIONS FROM STUDENT AND PROVIDES SATISFACTORY ANSWER? | 3.45   | 86.25 %  |

#### 25 **Total No Of Students :**

#### All Question Average Rating : 3.43

85.81 %

# Staff Name : NANNAWARE DATTATRAY KARBHARI

Subject : MATERIAL SCIENCE

Feedback : SE\_MECH\_2019-20\_SEM-I

For Section : A

| Questions   | Rating                               | Rating %  |
|---|--------------------------------------|---|
| CLASS ROOM CONTROL AND DISCIPLINE   | 3.25                                 | 81.25 %   |
| HOW DOSE THE TEACHER EXPLAIN THE SUBJECT?   | 2.86                                 | 71.50 %   |
| HOW IS CLARITY OF COMMUNICATION AND SPEED OF DELIVERY?  | 3.08                                 | 77.00 %   |
| NEATNESS AND CLARITY OF WRITING ON BLACK BOARD  | 3.21                                 | 80.25 %   |
| WHETHER TEACHER SOLVE OR DISCUSES UNIVERSITY QUESTION PAPER IN CLASSROOM?   | 2.77                                 | 69.25 %   |
| WHETHER THE TEACHER WAS WELL PREPARED FOR THE SUBJECT?  | 3.23                                 | 80.75 %   |
| WHETHER THE TEACHER CONDUCTS LECTURES REGULARLY?  | 3.72                                 | 93.00 %   |
| WHETHER THE TEACHER ENCOURAGES QUESTIONS FROM STUDENT AND PROVIDES  | 2.72                                 | 68.00 %   |
| SATISFACTORY ANSWER? Feedback : TE_MECH_2019-20_SEM-I For Section : B   |                                      |   |
|   | Rating                               | Rating %  |
| Feedback : TE_MECH_2019-20_SEM-I     For Section : B       Questions  | Rating<br>3.34                       | in the second                                       |
| Feedback : TE_MECH_2019-20_SEM-I For Section : B  |                                      | 83.50 %   |
| Feedback : TE_MECH_2019-20_SEM-I     For Section : B       Questions       CLASS ROOM CONTROL AND DISCIPLINE  | 3.34                                 | Rating %<br>83.50 %<br>81.75 %<br>87.00 %           |
| Feedback : TE_MECH_2019-20_SEM-I       For Section : B         Questions       CLASS ROOM CONTROL AND DISCIPLINE         HOW DOSE THE TEACHER EXPLAIN THE SUBJECT?       Explain the subject is the | 3.34<br>3.27                         | 83.50 %<br>81.75 %                                  |
| Feedback : TE_MECH_2019-20_SEM-I       For Section : B         Questions       Class Room Control and Discipline         HOW DOSE THE TEACHER EXPLAIN THE SUBJECT?       HOW IS CLARITY OF COMMUNICATION AND SPEED OF DELIVERY?   | 3.34<br>3.27<br>3.48                 | 83.50 %<br>81.75 %<br>87.00 %<br>84.00 %            |
| Feedback : TE_MECH_2019-20_SEM-I       For Section : B         Questions         Questions         CLASS ROOM CONTROL AND DISCIPLINE         HOW DOSE THE TEACHER EXPLAIN THE SUBJECT?         HOW IS CLARITY OF COMMUNICATION AND SPEED OF DELIVERY?         NEATNESS AND CLARITY OF WRITING ON BLACK BOARD  | 3.34<br>3.27<br>3.48<br>3.36         | 83.50 %<br>81.75 %<br>87.00 %                       |
| Feedback : TE_MECH_2019-20_SEM-I       For Section : B         Questions       Questions         CLASS ROOM CONTROL AND DISCIPLINE       HOW DOSE THE TEACHER EXPLAIN THE SUBJECT?         HOW IS CLARITY OF COMMUNICATION AND SPEED OF DELIVERY?       NEATNESS AND CLARITY OF WRITING ON BLACK BOARD         WHETHER TEACHER SOLVE OR DISCUSES UNIVERSITY QUESTION PAPER IN CLASSROOM?  | 3.34<br>3.27<br>3.48<br>3.36<br>3.54 | 83.50 %<br>81.75 %<br>87.00 %<br>84.00 %<br>88.50 % |

Total No Of Students : 25

#### All Question Average Rating : 3.27

81.67 %

# Staff Name : KOTAKAR SANDEEP GULABRAO

Subject : THERORY ON MACHINE -II

Feedback : TE\_MECH\_2019-20\_SEM-I

For Section : B

| Questions   | Rating | Rating % |
|---|--------|----------|
| CLASS ROOM CONTROL AND DISCIPLINE   | 2.79   | 69.75 %  |
| HOW DOSE THE TEACHER EXPLAIN THE SUBJECT?                                 | 2.50   | 62.50 %  |
| HOW IS CLARITY OF COMMUNICATION AND SPEED OF DELIVERY?                    | 2.79   | 69.75 %  |
| NEATNESS AND CLARITY OF WRITING ON BLACK BOARD                            | 2.71   | 67.75 %  |
| WHETHER TEACHER SOLVE OR DISCUSES UNIVERSITY QUESTION PAPER IN CLASSROOM? | 2.96   | 74.00 %  |
| WHETHER THE TEACHER WAS WELL PREPARED FOR THE SUBJECT?                    | 2.88   | 72.00 %  |
|   |        |          |



| WHETHER THE TEACHER CONDUCTS LECTURES REGULARLY?  | 3.41 | 85.25 % |
|---|------|---------|
| WHETHER THE TEACHER ENCOURAGES QUESTIONS FROM STUDENT AND PROVIDES SATISFACTORY ANSWER? | 2.69 | 67.25 % |

#### All Question Average Rating : 2.84

71.03 %

Staff Name : CHOPADE MRINALINI SANDEEP

#### Subject : MANUFACTURING PROCESSES-I For Section : A

Feedback : SE\_MECH\_2019-20\_SEM-I

| Questions  | Rating                               | Rating %  |
|--|--------------------------------------|---|
| CLASS ROOM CONTROL AND DISCIPLINE  | 2.86                                 | 71.50 %   |
| HOW DOSE THE TEACHER EXPLAIN THE SUBJECT?  | 2.64                                 | 66.00 %   |
| HOW IS CLARITY OF COMMUNICATION AND SPEED OF DELIVERY?   | 3.16                                 | 79.00 %   |
| NEATNESS AND CLARITY OF WRITING ON BLACK BOARD   | 3.21                                 | 80.25 %   |
| WHETHER TEACHER SOLVE OR DISCUSES UNIVERSITY QUESTION PAPER IN CLASSROOM?  | 2.58                                 | 64.50 %   |
| WHETHER THE TEACHER WAS WELL PREPARED FOR THE SUBJECT?   | 3.12                                 | 78.00 %   |
| WHETHER THE TEACHER CONDUCTS LECTURES REGULARLY?   | 3.68                                 | 92.00 %   |
| WHETHER THE TEACHER ENCOURAGES QUESTIONS FROM STUDENT AND PROVIDES   | 2.61                                 | 65.25 %   |
| SATISFACTORY ANSWER?<br>Feedback : TE_MECH_2019-20_SEM-I For Section : A   |                                      |   |
|  | Rating                               | Rating %  |
| Feedback : TE_MECH_2019-20_SEM-I For Section : A   | Rating<br>3.25                       | Rating %<br>81.25 %                                 |
| Feedback : TE_MECH_2019-20_SEM-I For Section : A Questions   |                                      | 1   |
| Feedback : TE_MECH_2019-20_SEM-I     For Section : A       Questions       CLASS ROOM CONTROL AND DISCIPLINE   | 3.25                                 | 81.25 %   |
| Feedback : TE_MECH_2019-20_SEM-I       For Section : A         Questions       Class ROOM CONTROL AND DISCIPLINE         HOW DOSE THE TEACHER EXPLAIN THE SUBJECT?       For Section : A   | 3.25<br>3.23                         | 81.25 %<br>80.75 %<br>69.50 %                       |
| Feedback : TE_MECH_2019-20_SEM-I       For Section : A         Questions       CLASS ROOM CONTROL AND DISCIPLINE         HOW DOSE THE TEACHER EXPLAIN THE SUBJECT?       HOW IS CLARITY OF COMMUNICATION AND SPEED OF DELIVERY?  | 3.25<br>3.23<br>2.78                 | 81.25 %<br>80.75 %                                  |
| Feedback : TE_MECH_2019-20_SEM-I       For Section : A         Questions         CLASS ROOM CONTROL AND DISCIPLINE         HOW DOSE THE TEACHER EXPLAIN THE SUBJECT?         HOW IS CLARITY OF COMMUNICATION AND SPEED OF DELIVERY?         NEATNESS AND CLARITY OF WRITING ON BLACK BOARD | 3.25<br>3.23<br>2.78<br>3.00         | 81.25 %<br>80.75 %<br>69.50 %<br>75.00 %            |
| Feedback : TE_MECH_2019-20_SEM-I       For Section : A         Questions   | 3.25<br>3.23<br>2.78<br>3.00<br>2.85 | 81.25 %<br>80.75 %<br>69.50 %<br>75.00 %<br>71.25 % |

Total No Of Students : 25

All Question Average Rating : 3.04

75.89 %

# Staff Name : RASAL PRASAD PRAMOD

Subject : FINITE ELEMENT ANALYSIS

Feedback : BE\_MECH\_2019-20\_SEM-I

For Section : A

| Questions   | Rating | Rating % |
|---|--------|----------|
| CLASS ROOM CONTROL AND DISCIPLINE   | 3.75   | 93.75 %  |
| HOW DOSE THE TEACHER EXPLAIN THE SUBJECT?   | 3.25   | 81.25 %  |
| HOW IS CLARITY OF COMMUNICATION AND SPEED OF DELIVERY?                                  | 3.00   | 75.00 %  |
| NEATNESS AND CLARITY OF WRITING ON BLACK BOARD  | 3.75   | 93.75 %  |
| WHETHER TEACHER SOLVE OR DISCUSES UNIVERSITY QUESTION PAPER IN CLASSROOM?               | 3.25   | 81.25 %  |
| WHETHER THE TEACHER WAS WELL PREPARED FOR THE SUBJECT?                                  | 3.25   | 81.25 %  |
| WHETHER THE TEACHER CONDUCTS LECTURES REGULARLY?  | 3.75   | 93.75 %  |
| WHETHER THE TEACHER ENCOURAGES QUESTIONS FROM STUDENT AND PROVIDES SATISFACTORY ANSWER? | 3.50   | 87.50 %  |

### Total No Of Students : 4

All Question Average Rating : 3.44

85.94 %

# Staff Name : SURYAVANSHI ANIL VASUDEV Feedback : TE\_MECH\_2019-20\_SEM-I

Subject : THERORY ON MACHINE -II

For Section : C

Questions

SEGELICON

ACAD-R-14 Rev-00 Date-15/06/2017

Rating

Rating %

| Fotal No Of Students : 12 All Question Average Rating :                                 | 3.90 | 97.44 %  |
|---|------|----------|
| WHETHER THE TEACHER ENCOURAGES QUESTIONS FROM STUDENT AND PROVIDES SATISFACTORY ANSWER? | 3.83 | 95.75 %  |
| WHETHER THE TEACHER CONDUCTS LECTURES REGULARLY?  | 4.00 | 100.00 % |
| WHETHER THE TEACHER WAS WELL PREPARED FOR THE SUBJECT?                                  | 4.00 | 100.00 % |
| WHETHER TEACHER SOLVE OR DISCUSES UNIVERSITY QUESTION PAPER IN CLASSROOM?               | 3.83 | 95.75 %  |
| NEATNESS AND CLARITY OF WRITING ON BLACK BOARD  | 4.00 | 100.00 % |
| HOW IS CLARITY OF COMMUNICATION AND SPEED OF DELIVERY?                                  | 3.77 | 94.25 %  |
| HOW DOSE THE TEACHER EXPLAIN THE SUBJECT?   | 3.83 | 95.75 %  |
| CLASS ROOM CONTROL AND DISCIPLINE   | 3.92 | 98.00 %  |

All Question Average Rating : 3.90

97.44 %

## Staff Name : KHARDE SUNIL BABASAHEB Feedback : TE\_MECH\_2019-20\_SEM-I

### Subject : HEAT TRANSFER For Section : C

| Questions  | Rating | Rating % |
|--|--------|----------|
| CLASS ROOM CONTROL AND DISCIPLINE  | 3.92   | 98.00 %  |
| HOW DOSE THE TEACHER EXPLAIN THE SUBJECT?  | 3.67   | 91.75 %  |
| HOW IS CLARITY OF COMMUNICATION AND SPEED OF DELIVERY?                                     | 3.92   | 98.00 %  |
| NEATNESS AND CLARITY OF WRITING ON BLACK BOARD   | 4.00   | 100.00 % |
| WHETHER TEACHER SOLVE OR DISCUSES UNIVERSITY QUESTION PAPER IN CLASSROOM?                  | 3.67   | 91.75 %  |
| WHETHER THE TEACHER WAS WELL PREPARED FOR THE SUBJECT?                                     | 3.83   | 95.75 %  |
| WHETHER THE TEACHER CONDUCTS LECTURES REGULARLY?   | 4.00   | 100.00 % |
| WHETHER THE TEACHER ENCOURAGES QUESTIONS FROM STUDENT AND PROVIDES<br>SATISFACTORY ANSWER? | 3.67   | 91.75 %  |

12 Total No Of Students :

#### All Question Average Rating : 3.84

95.88 %

Staff Name : TAMBE SUPRIYA RAVINDRA

Subject : COMPUTER AIDED MACHINE DRAWING For Section : A

Feedback : SE\_MECH\_2019-20\_SEM-I

Rating Rating % Questions 3.07 76.75 % CLASS ROOM CONTROL AND DISCIPLINE HOW DOSE THE TEACHER EXPLAIN THE SUBJECT? 2.82 70.50 % HOW IS CLARITY OF COMMUNICATION AND SPEED OF DELIVERY? 3.24 81.00 % 3.17 79.25 % NEATNESS AND CLARITY OF WRITING ON BLACK BOARD 3.08 77.00 % WHETHER TEACHER SOLVE OR DISCUSES UNIVERSITY QUESTION PAPER IN CLASSROOM? 3.19 79.75 % WHETHER THE TEACHER WAS WELL PREPARED FOR THE SUBJECT? 3.72 93.00 % WHETHER THE TEACHER CONDUCTS LECTURES REGULARLY? 72.25 % WHETHER THE TEACHER ENCOURAGES QUESTIONS FROM STUDENT AND PROVIDES 2.89 SATISFACTORY ANSWER? Feedback : TE\_MECH\_2019-20\_SEM-I For Section : A Rating Questions Rating % CLASS ROOM CONTROL AND DISCIPLINE 3 13 70 25 0/

| 2-E 0-D   |      |          |
|---|------|----------|
| WHETHER THE TEACHER ENCOURAGES QUESTIONS FROM STUDENT AND PROVIDES SATISFACTORY ANSWER? | 2.88 | 72.00 %  |
| WHETHER THE TEACHER CONDUCTS LECTURES REGULARLY?  | 3.27 | 81.75 %  |
| WHETHER THE TEACHER WAS WELL PREPARED FOR THE SUBJECT?                                  | 3.12 | 78.00 %  |
| WHETHER TEACHER SOLVE OR DISCUSES UNIVERSITY QUESTION PAPER IN CLASSROOM?               | 2.85 | 71.25 %  |
| NEATNESS AND CLARITY OF WRITING ON BLACK BOARD  | 3.05 | 76.25 %  |
| HOW IS CLARITY OF COMMUNICATION AND SPEED OF DELIVERY?                                  | 2.65 | 66.25 %  |
| HOW DOSE THE TEACHER EXPLAIN THE SUBJECT?   | 3.16 | 79.00 %  |
| CEASS ROOM CONTROL AND DISCIPLINE   | 2+10 | 10.00 /0 |



All Question Average Rating : 3.08

77.02 %

## Staff Name : KADAM KAVERI SOMNATH

Subject : TURBO MACHINES

Feedback : TE\_MECH\_2019-20\_SEM-I

For Section : C

| Questions   | Rating | Rating % |
|---|--------|----------|
| CLASS ROOM CONTROL AND DISCIPLINE   | 3.83   | 95.75 %  |
| HOW DOSE THE TEACHER EXPLAIN THE SUBJECT?   | 3.50   | 87.50 %  |
| HOW IS CLARITY OF COMMUNICATION AND SPEED OF DELIVERY?                                  | 3.69   | 92.25 %  |
| NEATNESS AND CLARITY OF WRITING ON BLACK BOARD  | 3.82   | 95.50 %  |
| WHETHER TEACHER SOLVE OR DISCUSES UNIVERSITY QUESTION PAPER IN CLASSROOM?               | 3.83   | 95.75 %  |
| WHETHER THE TEACHER WAS WELL PREPARED FOR THE SUBJECT?                                  | 3.83   | 95.75 %  |
| WHETHER THE TEACHER CONDUCTS LECTURES REGULARLY?  | 3.50   | 87.50 %  |
| WHETHER THE TEACHER ENCOURAGES QUESTIONS FROM STUDENT AND PROVIDES SATISFACTORY ANSWER? | 3.58   | 89.50 %  |

#### Total No Of Students : 12

#### All Question Average Rating : 3.70

For Section : A

ENGG

Subject : SYSTEM IN MECHANICAL

92.44 %

Staff Name : KADU MANOJKUMAR ANNASAHEB

#### Feedback : FE \_REVISED\_SEM\_I\_2019-20

Questions Rating Rating % 3.68 CLASS ROOM CONTROL AND DISCIPLINE 92.00 % HOW DOSE THE TEACHER EXPLAIN THE SUBJECT? 3.42 85.50 % NEATNESS AND CLARITY OF WRITING ON BLACK BOARD 3.59 89.75 % WHETHER TEACHER SOLVE OR DISCUSES UNIVERSITY OUESTION PAPER IN CLASSROOM? 3.52 88.00 % 94.00 % WHETHER THE TEACHER WAS WELL PREPARED FOR THE SUBJECT? 3.76 WHETHER THE TEACHER CONDUCTS LECTURES REGULARLY? 3.86 96.50 % WHETHER THE TEACHER ENCOURAGES QUESTIONS FROM STUDENT AND PROVIDES 86.50 % 3.46 SATISFACTORY ANSWER? Feedback : TE\_MECH\_2019-20\_SEM-I For Section : B Rating Ouestions Rating % CLASS ROOM CONTROL AND DISCIPLINE 3.07 76.75 % HOW DOSE THE TEACHER EXPLAIN THE SUBJECT? 3.30 82.50 % HOW IS CLARITY OF COMMUNICATION AND SPEED OF DELIVERY? 3.45 86.25 % 79.50 % NEATNESS AND CLARITY OF WRITING ON BLACK BOARD 3.18 WHETHER TEACHER SOLVE OR DISCUSES UNIVERSITY QUESTION PAPER IN CLASSROOM? 3.35 83.75 % WHETHER THE TEACHER WAS WELL PREPARED FOR THE SUBJECT? 3.77 94.25 % WHETHER THE TEACHER CONDUCTS LECTURES REGULARLY? 3.59 89.75 % WHETHER THE TEACHER ENCOURAGES QUESTIONS FROM STUDENT AND PROVIDES 3.62 90.50 % SATISFACTORY ANSWER?

#### Total No Of Students : 35

All Question Average Rating :

87.70 %

Staff Name : PATHARE YOGESH SANJAY

### Subject : METROLOGY AND QUALITY CONTROL

3.51

Feedback : TE\_MECH\_2019-20\_SEM-I

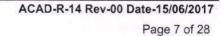
For Section : C

Dincipal Ilrao Vikhe Patil

| Questions  | Rating | Rating % |
|--|--------|----------|
| CLASS ROOM CONTROL AND DISCIPLINE                      | 3.42   | 85.50 %  |
| HOW DOSE THE TEACHER EXPLAIN THE SUBJECT?              | 2.83   | 70.75 %  |
| HOW IS CLARITY OF COMMUNICATION AND SPEED OF DELIVERY? | 3.08   | 77.00 %  |







| NEATNESS AND CLARITY OF WRITING ON BLACK BOARD  | 3.45 | 86.25 % |
|---|------|---------|
| WHETHER TEACHER SOLVE OR DISCUSES UNIVERSITY QUESTION PAPER IN CLASSROOM?               | 2.92 | 73.00 % |
| WHETHER THE TEACHER WAS WELL PREPARED FOR THE SUBJECT?                                  | 3.00 | 75.00 % |
| WHETHER THE TEACHER CONDUCTS LECTURES REGULARLY?  | 3.42 | 85.50 % |
| WHETHER THE TEACHER ENCOURAGES QUESTIONS FROM STUDENT AND PROVIDES SATISFACTORY ANSWER? | 2.75 | 68.75 % |

#### All Question Average Rating : 3.11 77.72 %

Staff Name : KADU SANDIP KISHOR

Subject : SYSTEM IN MECHANICAL ENGG For Section : D

Feedback : FE \_REVISED\_SEM\_I\_2019-20

| Questions   | Rating | Rating % |
|---|--------|----------|
| CLASS ROOM CONTROL AND DISCIPLINE   | 3.47   | 86.75 %  |
| HOW DOSE THE TEACHER EXPLAIN THE SUBJECT?   | 3.35   | 83.75 %  |
| NEATNESS AND CLARITY OF WRITING ON BLACK BOARD  | 3.28   | 82.00 %  |
| WHETHER TEACHER SOLVE OR DISCUSES UNIVERSITY QUESTION PAPER IN CLASSROOM?               | 3.00   | 75.00 %  |
| WHETHER THE TEACHER WAS WELL PREPARED FOR THE SUBJECT?                                  | 3.48   | 87.00 %  |
| WHETHER THE TEACHER CONDUCTS LECTURES REGULARLY?  | 3.72   | 93.00 %  |
| WHETHER THE TEACHER ENCOURAGES QUESTIONS FROM STUDENT AND PROVIDES SATISFACTORY ANSWER? | 3.23   | 80.75 %  |

Total No Of Students : 30

#### All Question Average Rating :

ENGG

For Section : C

84.04 %

3.36

Subject : SYSTEM IN MECHANICAL

#### Staff Name : KHEMNER VIJAYKUMAR HAUSHABAPU

#### Feedback : FE \_REVISED\_SEM\_I\_2019-20

| Questions   | Rating | Rating % |
|---|--------|----------|
| CLASS ROOM CONTROL AND DISCIPLINE   | 3.64   | 91.00 %  |
| HOW DOSE THE TEACHER EXPLAIN THE SUBJECT?   | 3.70   | 92.50 %  |
| NEATNESS AND CLARITY OF WRITING ON BLACK BOARD  | 3.52   | 88.00 %  |
| WHETHER TEACHER SOLVE OR DISCUSES UNIVERSITY QUESTION PAPER IN CLASSROOM?               | 3.57   | 89.25 %  |
| WHETHER THE TEACHER WAS WELL PREPARED FOR THE SUBJECT?                                  | 3.59   | 89.75 %  |
| WHETHER THE TEACHER CONDUCTS LECTURES REGULARLY?  | 3.75   | 93.75 %  |
| WHETHER THE TEACHER ENCOURAGES QUESTIONS FROM STUDENT AND PROVIDES SATISFACTORY ANSWER? | 3.43   | 85.75 %  |

Total No Of Students : 25

All Question Average Rating : 3.60

90.00 %

## Staff Name : MAGAR SATYAWATI SHARADKUMAR

Feedback : SE\_ETC\_2019-20\_SEM-I

Subject : DIGITAL CIRCUITS

For Section : A

| Questions   | Rating | Rating % |
|---|--------|----------|
| CLASS ROOM CONTROL AND DISCIPLINE   | 3.63   | 90.75 %  |
| HOW DOSE THE TEACHER EXPLAIN THE SUBJECT?   | 3.53   | 88.25 %  |
| HOW IS CLARITY OF COMMUNICATION AND SPEED OF DELIVERY?                                  | 3.32   | 83.00 %  |
| NEATNESS AND CLARITY OF WRITING ON BLACK BOARD  | 3.29   | 82.25 %  |
| WHETHER TEACHER SOLVE OR DISCUSES UNIVERSITY QUESTION PAPER IN CLASSROOM?               | 3.50   | 87.50 %  |
| WHETHER THE TEACHER WAS WELL PREPARED FOR THE SUBJECT?                                  | 3.38   | 84.50 %  |
| WHETHER THE TEACHER CONDUCTS LECTURES REGULARLY?  | 3.69   | 92.25 %  |
| WHETHER THE TEACHER ENCOURAGES QUESTIONS FROM STUDENT AND PROVIDES SATISFACTORY ANSWER? | 3.32   | 83.00 %  |

Total No Of Students : 21



All Question Average Rating : 3.46

21.2

ACAD-R-14 Rev-00 Date-15/06/2017

86.44 %

## Staff Name : PATIL ANITA KESHAV

#### Feedback : BE\_ETC\_2019-20\_SEM-I

Subject : MICROWAVE ENGINEERING

For Section : A

| Questions   | Rating | Rating % |
|---|--------|----------|
| CLASS ROOM CONTROL AND DISCIPLINE   | 3.00   | 75.00 %  |
| HOW DOSE THE TEACHER EXPLAIN THE SUBJECT?   | 2.40   | 60.00 %  |
| HOW IS CLARITY OF COMMUNICATION AND SPEED OF DELIVERY?                                  | 2.63   | 65.75 %  |
| NEATNESS AND CLARITY OF WRITING ON BLACK BOARD  | 2.44   | 61.00 %  |
| WHETHER TEACHER SOLVE OR DISCUSES UNIVERSITY QUESTION PAPER IN CLASSROOM?               | 2.89   | 72.25 %  |
| WHETHER THE TEACHER WAS WELL PREPARED FOR THE SUBJECT?                                  | 2.00   | 50.00 %  |
| WHETHER THE TEACHER CONDUCTS LECTURES REGULARLY?  | 3.38   | 84.50 %  |
| WHETHER THE TEACHER ENCOURAGES QUESTIONS FROM STUDENT AND PROVIDES SATISFACTORY ANSWER? | 2.56   | 64.00 %  |

#### Total No Of Students : 8

#### All Question Average Rating : 2.66 66.56 %

Staff Name : KALE VAISHNAW GORAKHNATH

#### Subject : ELECTROMAGNETIC FIELD THEORY

Feedback : TE\_ETC\_2019-20\_SEM-I

For Section : A

| Questions   | Rating | Rating % |
|---|--------|----------|
| CLASS ROOM CONTROL AND DISCIPLINE   | 4.00   | 100.00 % |
| HOW DOSE THE TEACHER EXPLAIN THE SUBJECT?   | 3.50   | 87.50 %  |
| HOW IS CLARITY OF COMMUNICATION AND SPEED OF DELIVERY?                                  | 3.50   | 87.50 %  |
| NEATNESS AND CLARITY OF WRITING ON BLACK BOARD  | 3.00   | 75.00 %  |
| WHETHER TEACHER SOLVE OR DISCUSES UNIVERSITY QUESTION PAPER IN CLASSROOM?               | 3.50   | 87.50 %  |
| WHETHER THE TEACHER WAS WELL PREPARED FOR THE SUBJECT?                                  | 3.50   | 87.50 %  |
| WHETHER THE TEACHER CONDUCTS LECTURES REGULARLY?  | 4.00   | 100.00 % |
| WHETHER THE TEACHER ENCOURAGES QUESTIONS FROM STUDENT AND PROVIDES SATISFACTORY ANSWER? | 3.50   | 87.50 %  |

Total No Of Students :

All Question Average Rating : 3.56

89.06 %

# Staff Name : DESHPANDE NILKANTH MUKUND Feedback : FE\_2019-20\_SEM-I

2

Subject : ENGG GRAPHICS For Section : B

| Questions   | Rating | Rating % |
|---|--------|----------|
| CLASS ROOM CONTROL AND DISCIPLINE   | 3.25   | 81.25 %  |
| CLASS ROOM CONTROL AND DISCIPLINE   | 3.25   | 81.25 %  |
| HOW DOSE THE TEACHER EXPLAIN THE SUBJECT?   | 3.14   | 78.50 %  |
| HOW DOSE THE TEACHER EXPLAIN THE SUBJECT?   | 3.14   | 78.50 %  |
| HOW IS CLARITY OF COMMUNICATION AND SPEED OF DELIVERY?                                  | 3.07   | 76.75 %  |
| HOW IS CLARITY OF COMMUNICATION AND SPEED OF DELIVERY?                                  | 3,07   | 76.75 %  |
| NEATNESS AND CLARITY OF WRITING ON BLACK BOARD  | 2.81   | 70.25 %  |
| NEATNESS AND CLARITY OF WRITING ON BLACK BOARD  | 2.81   | 70.25 %  |
| WHETHER TEACHER SOLVE OR DISCUSES UNIVERSITY QUESTION PAPER IN CLASSROOM?               | 2.75   | 68.75 %  |
| WHETHER TEACHER SOLVE OR DISCUSES UNIVERSITY QUESTION PAPER IN CLASSROOM?               | 2.75   | 68.75 %  |
| WHETHER THE TEACHER WAS WELL PREPARED FOR THE SUBJECT?                                  | 3.32   | 83.00 %  |
| WHETHER THE TEACHER WAS WELL PREPARED FOR THE SUBJECT?                                  | 3.32   | 83.00 %  |
| WHETHER THE TEACHER CONDUCTS LECTURES REGULARLY?  | 3.27   | 81.75 %  |
| WHETHER THE TEACHER CONDUCTS LECTURES REGULARLY?  | 3.27   | 81.75 %  |
| WHETHER THE TEACHER ENCOURAGES QUESTIONS FROM STUDENT AND PROVIDES SATISFACTORY ANSWER? | 2.79   | 69.75 %  |
| 605 DA  |        |          |



| WHETHER THE TEACHER ENCOURAGES QUESTIONS FROM STUDENT AND PROVIDES | 2.79 |
|--|------|
| SATISFACTORY ANSWER?   |      |

#### All Question Average Rating :

76.25 %

69.75 %

### Staff Name : BOTKAR JOYTI PRAKASH

#### Feedback : FE \_REVISED\_SEM\_I\_2019-20

Subject : BASIC ELECTRONICS ENGINEERING For Section : D

3.05

| Rating | Rating %                                     |
|--------|--|
| 3.06   | 76.50 %                                      |
| 2.94   | 73.50 %                                      |
| 2.92   | 73.00 %                                      |
| 2.88   | 72.00 %                                      |
| 3.24   | 81.00 %                                      |
| 3.75   | 93.75 %                                      |
| 3.05   | 76.25 %                                      |
|        | 3.06<br>2.94<br>2.92<br>2.88<br>3.24<br>3.75 |

Total No Of Students : 30

#### All Question Average Rating : 3.12

Subject : DATABASE MANAGEMENT

78.00 %

#### Staff Name : BHALERAO POURNIMA PRABHAKAR

Feedback : TE\_ETC\_2019-20\_SEM-I

For Section : A

| Questions   | Rating | Rating % |
|---|--------|----------|
| CLASS ROOM CONTROL AND DISCIPLINE   | 4.00   | 100.00 % |
| HOW DOSE THE TEACHER EXPLAIN THE SUBJECT?   | 4.00   | 100.00 % |
| HOW IS CLARITY OF COMMUNICATION AND SPEED OF DELIVERY?                                  | 4.00   | 100.00 % |
| NEATNESS AND CLARITY OF WRITING ON BLACK BOARD  | 4.00   | 100.00 % |
| WHETHER TEACHER SOLVE OR DISCUSES UNIVERSITY QUESTION PAPER IN CLASSROOM?               | 4.00   | 100.00 % |
| WHETHER THE TEACHER WAS WELL PREPARED FOR THE SUBJECT?                                  | 4.00   | 100.00 % |
| WHETHER THE TEACHER CONDUCTS LECTURES REGULARLY?  | 4.00   | 100.00 % |
| WHETHER THE TEACHER ENCOURAGES QUESTIONS FROM STUDENT AND PROVIDES SATISFACTORY ANSWER? | 4.00   | 100.00 % |

Total No Of Students : 2

#### All Question Average Rating : 4.00

100.00 %

#### Staff Name : LANDGE AMOL RAMDAS

Subject : VLSI DESIGN AND TECHNOLOGY For Section : A

Feedback : BE\_ETC\_2019-20\_SEM-I

Rating Questions Rating % 2.75 68.75 % CLASS ROOM CONTROL AND DISCIPLINE HOW DOSE THE TEACHER EXPLAIN THE SUBJECT? 3.10 77.50 % 2.75 68.75 % HOW IS CLARITY OF COMMUNICATION AND SPEED OF DELIVERY? NEATNESS AND CLARITY OF WRITING ON BLACK BOARD 2.44 61.00 % WHETHER TEACHER SOLVE OR DISCUSES UNIVERSITY QUESTION PAPER IN CLASSROOM? 3.22 80.50 % 2.50 62.50 % WHETHER THE TEACHER WAS WELL PREPARED FOR THE SUBJECT? 81.25 % 3.25 WHETHER THE TEACHER CONDUCTS LECTURES REGULARLY? 66.75 % WHETHER THE TEACHER ENCOURAGES QUESTIONS FROM STUDENT AND PROVIDES 2.67 SATISFACTORY ANSWER?

Total No Of Students : 8

#### All Question Average Rating : 2.84

70.88 %

### Staff Name : UDAWANT SANDIP RAJENDRA



ACAD-R-14 Rev-00 Date-15/06/2017 Page 10 of 28

#### Feedback : FE\_2019-20\_SEM-I

| Questions   | Rating | Rating % |
|---|--------|----------|
| CLASS ROOM CONTROL AND DISCIPLINE   | 3.38   | 84.50 %  |
| HOW DOSE THE TEACHER EXPLAIN THE SUBJECT?   | 3.36   | 84.00 %  |
| HOW IS CLARITY OF COMMUNICATION AND SPEED OF DELIVERY?                                  | 3.25   | 81.25 %  |
| NEATNESS AND CLARITY OF WRITING ON BLACK BOARD  | 3.35   | 83.75 %  |
| WHETHER TEACHER SOLVE OR DISCUSES UNIVERSITY QUESTION PAPER IN CLASSROOM?               | 3.50   | 87.50 %  |
| WHETHER THE TEACHER WAS WELL PREPARED FOR THE SUBJECT?                                  | 3.50   | 87.50 %  |
| WHETHER THE TEACHER CONDUCTS LECTURES REGULARLY?  | 3.24   | 81.00 %  |
| WHETHER THE TEACHER ENCOURAGES QUESTIONS FROM STUDENT AND PROVIDES SATISFACTORY ANSWER? | 3.52   | 88.00 %  |

#### Total No Of Students : 16

#### All Question Average Rating : 3.39

84.69 %

## Staff Name : DHAWALE VAISHALI ASHOK Feedback : SE\_ETC\_2019-20\_SEM-I

Subject : DIGITAL ELECTRONICS For Section : A

| Questions   | Rating | Rating % |
|---|--------|----------|
| CLASS ROOM CONTROL AND DISCIPLINE   | 3.67   | 91.75 %  |
| HOW DOSE THE TEACHER EXPLAIN THE SUBJECT?   | 3.47   | 86.75 %  |
| HOW IS CLARITY OF COMMUNICATION AND SPEED OF DELIVERY?                                  | 3.54   | 88.50 %  |
| NEATNESS AND CLARITY OF WRITING ON BLACK BOARD  | 3.68   | 92.00 %  |
| WHETHER TEACHER SOLVE OR DISCUSES UNIVERSITY QUESTION PAPER IN CLASSROOM?               | 3.57   | 89.25 %  |
| WHETHER THE TEACHER WAS WELL PREPARED FOR THE SUBJECT?                                  | 3.50   | 87.50 %  |
| WHETHER THE TEACHER CONDUCTS LECTURES REGULARLY?  | 3.72   | 93.00 %  |
| WHETHER THE TEACHER ENCOURAGES QUESTIONS FROM STUDENT AND PROVIDES SATISFACTORY ANSWER? | 3.38   | 84.50 %  |

Total No Of Students : 21

#### All Question Average Rating :

89.16 %

3.57

# Staff Name : VARPE PRASHANT BHIKAJI Feedback : TE\_ETC\_2019-20\_SEM-I

Subject : ELECTIVE-I

For Section : A

| Questions   | Rating | Rating % |
|---|--------|----------|
| CLASS ROOM CONTROL AND DISCIPLINE   | 4.00   | 100.00 % |
| HOW DOSE THE TEACHER EXPLAIN THE SUBJECT?   | 4.00   | 100.00 % |
| HOW IS CLARITY OF COMMUNICATION AND SPEED OF DELIVERY?                                  | 4.00   | 100.00 % |
| NEATNESS AND CLARITY OF WRITING ON BLACK BOARD  | 4.00   | 100.00 % |
| WHETHER TEACHER SOLVE OR DISCUSES UNIVERSITY QUESTION PAPER IN CLASSROOM?               | 4.00   | 100.00 % |
| WHETHER THE TEACHER WAS WELL PREPARED FOR THE SUBJECT?                                  | 4.00   | 100.00 % |
| WHETHER THE TEACHER CONDUCTS LECTURES REGULARLY?  | 4.00   | 100.00 % |
| WHETHER THE TEACHER ENCOURAGES QUESTIONS FROM STUDENT AND PROVIDES SATISFACTORY ANSWER? | 4.00   | 100.00 % |

Total No Of Students :

# All Question Average Rating : 4.00

# Subject : ELECTRONIC CIRCUITS

Feedback : SE\_ETC\_2019-20\_SEM-I

Staff Name : WAMANE SANGITA JAGANNATH

2

For Section : A

| Questions  | Rating | Rating % |
|--|--------|----------|
| CLASS ROOM CONTROL AND DISCIPLINE                      | 3.60   | 90.00 %  |
| HOW DOSE THE TEACHER EXPLAIN THE SUBJECT?              | 3.67   | 91.75 %  |
| HOW IS CLARITY OF COMMUNICATION AND SPEED OF DELIVERY? | 3.46   | 86.50 %  |
|  |        |          |



100.00 %

| NEATNESS AND CLARITY OF WRITING ON BLACK BOARD   | 3.68 | 92.00 % |
|--|------|---------|
| WHETHER TEACHER SOLVE OR DISCUSES UNIVERSITY QUESTION PAPER IN CLASSROOM?                  | 3.57 | 89.25 % |
| WHETHER THE TEACHER WAS WELL PREPARED FOR THE SUBJECT?                                     | 3.56 | 89.00 % |
| WHETHER THE TEACHER CONDUCTS LECTURES REGULARLY?   | 3.79 | 94.75 % |
| WHETHER THE TEACHER ENCOURAGES QUESTIONS FROM STUDENT AND PROVIDES<br>SATISFACTORY ANSWER? | 3.32 | 83.00 % |

All Question Average Rating : 3.58

89.53 %

Staff Name : BHARADI SNEHAL GOPINATH

Subject : ELECTIVE-I

Feedback : TE ETC 2019-20 SEM-I

For Section : A

| Questions   | Rating | Rating % |
|---|--------|----------|
| CLASS ROOM CONTROL AND DISCIPLINE   | 3.00   | 75.00 %  |
| HOW DOSE THE TEACHER EXPLAIN THE SUBJECT?   | 3.50   | 87.50 %  |
| HOW IS CLARITY OF COMMUNICATION AND SPEED OF DELIVERY?                                  | 2.50   | 62.50 %  |
| NEATNESS AND CLARITY OF WRITING ON BLACK BOARD  | 3.50   | 87.50 %  |
| WHETHER TEACHER SOLVE OR DISCUSES UNIVERSITY QUESTION PAPER IN CLASSROOM?               | 3.00   | 75.00 %  |
| WHETHER THE TEACHER WAS WELL PREPARED FOR THE SUBJECT?                                  | 3.50   | 87.50 %  |
| WHETHER THE TEACHER CONDUCTS LECTURES REGULARLY?  | 4.00   | 100.00 % |
| WHETHER THE TEACHER ENCOURAGES QUESTIONS FROM STUDENT AND PROVIDES SATISFACTORY ANSWER? | 3.50   | 87.50 %  |
| Fotal No Of Students : 2 All Question Average Rating                                    | : 3.31 | 82.81 %  |

# Subject : DATA STRUCTURES

Feedback : SE\_ETC\_2019-20\_SEM-I

Staff Name : VIIKHE ANIKET UTTAMRAO

For Section : A

| Questions   | Rating | Rating % |
|---|--------|----------|
| CLASS ROOM CONTROL AND DISCIPLINE   | 3.63   | 90.75 %  |
| HOW DOSE THE TEACHER EXPLAIN THE SUBJECT?   | 3.50   | 87.50 %  |
| HOW IS CLARITY OF COMMUNICATION AND SPEED OF DELIVERY?                                  | 3.43   | 85.75 %  |
| NEATNESS AND CLARITY OF WRITING ON BLACK BOARD  | 3.68   | 92.00 %  |
| WHETHER TEACHER SOLVE OR DISCUSES UNIVERSITY QUESTION PAPER IN CLASSROOM?               | 3.32   | 83.00 %  |
| WHETHER THE TEACHER WAS WELL PREPARED FOR THE SUBJECT?                                  | 3.50   | 87.50 %  |
| WHETHER THE TEACHER CONDUCTS LECTURES REGULARLY?  | 3.76   | 94.00 %  |
| WHETHER THE TEACHER ENCOURAGES QUESTIONS FROM STUDENT AND PROVIDES SATISFACTORY ANSWER? | 3.35   | 83.75 %  |

Total No Of Students : 21 All Question Average Rating : 3.52

88.03 %

Staff Name : KAPARE APARANA SURESH Feedback : TE\_ETC\_2019-20\_SEM-I

Subject : MICRO CONTROLLER For Section : A

| Questions   | Rating | Rating % |
|---|--------|----------|
| CLASS ROOM CONTROL AND DISCIPLINE   | 4.00   | 100.00 % |
| HOW DOSE THE TEACHER EXPLAIN THE SUBJECT?   | 4.00   | 100.00 % |
| HOW IS CLARITY OF COMMUNICATION AND SPEED OF DELIVERY?                                  | 4.00   | 100.00 % |
| NEATNESS AND CLARITY OF WRITING ON BLACK BOARD  | 4.00   | 100.00 % |
| WHETHER TEACHER SOLVE OR DISCUSES UNIVERSITY QUESTION PAPER IN CLASSROOM?               | 4.00   | 100.00 % |
| WHETHER THE TEACHER WAS WELL PREPARED FOR THE SUBJECT?                                  | 4.00   | 100.00 % |
| WHETHER THE TEACHER CONDUCTS LECTURES REGULARLY?  | 4.00   | 100.00 % |
| WHETHER THE TEACHER ENCOURAGES QUESTIONS FROM STUDENT AND PROVIDES SATISFACTORY ANSWER? | 3.50   | 87.50 %  |



#### All Question Average Rating : 3.94 98.44 %

### Staff Name : NAGARE SARUBAI LAHANU

#### Subject : ELECTRONICS SYSTEM DESIGN For Section : A

Feedback : TE\_ETC\_2019-20\_SEM-I

| Questions   | Rating | Rating % |
|---|--------|----------|
| CLASS ROOM CONTROL AND DISCIPLINE   | 3.00   | 75.00 %  |
| HOW DOSE THE TEACHER EXPLAIN THE SUBJECT?   | 3.50   | 87.50 %  |
| HOW IS CLARITY OF COMMUNICATION AND SPEED OF DELIVERY?                                  | 3.00   | 75.00 %  |
| NEATNESS AND CLARITY OF WRITING ON BLACK BOARD  | 3.50   | 87.50 %  |
| WHETHER TEACHER SOLVE OR DISCUSES UNIVERSITY QUESTION PAPER IN CLASSROOM?               | 3.00   | 75.00 %  |
| WHETHER THE TEACHER WAS WELL PREPARED FOR THE SUBJECT?                                  | 3.00   | 75.00 %  |
| WHETHER THE TEACHER CONDUCTS LECTURES REGULARLY?  | 4.00   | 100.00 % |
| WHETHER THE TEACHER ENCOURAGES QUESTIONS FROM STUDENT AND PROVIDES SATISFACTORY ANSWER? | 2.50   | 62.50 %  |

#### Total No Of Students :

#### All Question Average Rating : 3.19

79.69 %

#### Staff Name : JOSHI SANJAY BHASKARRAO

2

#### Subject : PLC AND SCADA APPLICATIONS For Section : A

Feedback : BE\_ELECTRICAL\_2019-20\_SEM-I

| Questions   | Rating | Rating % |
|---|--------|----------|
| CLASS ROOM CONTROL AND DISCIPLINE   | 3.32   | 83.00 %  |
| HOW DOSE THE TEACHER EXPLAIN THE SUBJECT?   | 3.05   | 76.25 %  |
| HOW IS CLARITY OF COMMUNICATION AND SPEED OF DELIVERY?                                  | 3.12   | 78.00 %  |
| NEATNESS AND CLARITY OF WRITING ON BLACK BOARD  | 3.40   | 85.00 %  |
| WHETHER TEACHER SOLVE OR DISCUSES UNIVERSITY QUESTION PAPER IN CLASSROOM?               | 2.94   | 73.50 %  |
| WHETHER THE TEACHER WAS WELL PREPARED FOR THE SUBJECT?                                  | 3.31   | 82.75 %  |
| WHETHER THE TEACHER CONDUCTS LECTURES REGULARLY?  | 3.47   | 86.75 %  |
| WHETHER THE TEACHER ENCOURAGES QUESTIONS FROM STUDENT AND PROVIDES SATISFACTORY ANSWER? | 3.09   | 77.25 %  |

#### Total No Of Students : 30

#### All Question Average Rating : 3.21

80.31 %

#### Staff Name : MANDHARE SUNIL SHIVAJIRAO

Subject : INDUSTRIAL AND TECHNOLOGY MANAGEMENT For Section : A

Feedback : TE\_ELECTRICAL\_2019-20\_SEM-I

| Questions   | Rating | Rating % |
|---|--------|----------|
| CLASS ROOM CONTROL AND DISCIPLINE   | 3.32   | 83.00 %  |
| HOW DOSE THE TEACHER EXPLAIN THE SUBJECT?   | 3.37   | 84.25 %  |
| HOW IS CLARITY OF COMMUNICATION AND SPEED OF DELIVERY?                                  | 3.38   | 84.50 %  |
| NEATNESS AND CLARITY OF WRITING ON BLACK BOARD  | 3.64   | 91.00 %  |
| WHETHER TEACHER SOLVE OR DISCUSES UNIVERSITY QUESTION PAPER IN CLASSROOM?               | 3.41   | 85.25 %  |
| WHETHER THE TEACHER WAS WELL PREPARED FOR THE SUBJECT?                                  | 3.54   | 88.50 %  |
| WHETHER THE TEACHER CONDUCTS LECTURES REGULARLY?  | 3.55   | 88.75 %  |
| WHETHER THE TEACHER ENCOURAGES QUESTIONS FROM STUDENT AND PROVIDES SATISFACTORY ANSWER? | 3.64   | 91.00 %  |

#### Total No Of Students : 36

### All Question Average Rating : 3.48

87.03 %

#### Staff Name : MARKAD SATISH ASHOKRAO



#### Feedback : SE\_ELECTRICAL\_2019-20\_SEM-I

| Questions  | Rating                               | Rating %  |
|--|--------------------------------------|---|
| CLASS ROOM CONTROL AND DISCIPLINE  | 3.30                                 | 82.50 %   |
| HOW DOSE THE TEACHER EXPLAIN THE SUBJECT?  | 3.12                                 | 78.00 %   |
| HOW IS CLARITY OF COMMUNICATION AND SPEED OF DELIVERY?   | 3.11                                 | 77.75 %   |
| NEATNESS AND CLARITY OF WRITING ON BLACK BOARD   | 3.29                                 | 82.25 %   |
| WHETHER TEACHER SOLVE OR DISCUSES UNIVERSITY QUESTION PAPER IN CLASSROOM?  | 3.06                                 | 76.50 %   |
| WHETHER THE TEACHER WAS WELL PREPARED FOR THE SUBJECT?   | 3.44                                 | 86.00 %   |
| WHETHER THE TEACHER CONDUCTS LECTURES REGULARLY?   | 3.66                                 | 91.50 %   |
| WHETHER THE TEACHER ENCOURAGES QUESTIONS FROM STUDENT AND PROVIDES<br>SATISFACTORY ANSWER?   | 3.04                                 | 76.00 %   |
| Feedback : BE_ELECTRICAL_2019-20_SEM-I For Section : A   |                                      |   |
| Feedback : BE_ELECTRICAL_2019-20_SEM-I For Section : A Questions   | Rating                               | Rating %  |
|  | Rating<br>3.18                       | Rating %  |
| Questions<br>CLASS ROOM CONTROL AND DISCIPLINE   |                                      |   |
| Questions<br>CLASS ROOM CONTROL AND DISCIPLINE<br>HOW DOSE THE TEACHER EXPLAIN THE SUBJECT?  | 3.18                                 | 79.50 %   |
| Questions<br>CLASS ROOM CONTROL AND DISCIPLINE<br>HOW DOSE THE TEACHER EXPLAIN THE SUBJECT?<br>HOW IS CLARITY OF COMMUNICATION AND SPEED OF DELIVERY?  | 3.18<br>2.76                         | 79.50 %<br>69.00 %                                  |
| Questions  | 3.18<br>2.76<br>2.94                 | 79.50 %<br>69.00 %<br>73.50 %<br>80.00 %            |
| Questions<br>CLASS ROOM CONTROL AND DISCIPLINE<br>HOW DOSE THE TEACHER EXPLAIN THE SUBJECT?<br>HOW IS CLARITY OF COMMUNICATION AND SPEED OF DELIVERY?<br>NEATNESS AND CLARITY OF WRITING ON BLACK BOARD  | 3.18<br>2.76<br>2.94<br>3.20         | 79.50 %<br>69.00 %<br>73.50 %                       |
| Questions<br>CLASS ROOM CONTROL AND DISCIPLINE<br>HOW DOSE THE TEACHER EXPLAIN THE SUBJECT?<br>HOW IS CLARITY OF COMMUNICATION AND SPEED OF DELIVERY?<br>NEATNESS AND CLARITY OF WRITING ON BLACK BOARD<br>WHETHER TEACHER SOLVE OR DISCUSES UNIVERSITY QUESTION PAPER IN CLASSROOM? | 3.18<br>2.76<br>2.94<br>3.20<br>3.06 | 79.50 %<br>69.00 %<br>73.50 %<br>80.00 %<br>76.50 % |

Total No Of Students : 43 All Question Average Rating : 3.17

79.20 %

Staff Name : SHEIKH SAMSHER KADIR

Subject : MATERIAL SCIENCE

Feedback : SE\_ELECTRICAL\_2019-20\_SEM-I

For Section : A

| Questions   | Rating | Rating % |
|---|--------|----------|
| CLASS ROOM CONTROL AND DISCIPLINE   | 3.02   | 75.50 %  |
| HOW DOSE THE TEACHER EXPLAIN THE SUBJECT?   | 3.16   | 79.00 %  |
| HOW IS CLARITY OF COMMUNICATION AND SPEED OF DELIVERY?                                  | 3.04   | 76.00 %  |
| NEATNESS AND CLARITY OF WRITING ON BLACK BOARD  | 3.02   | 75.50 %  |
| WHETHER TEACHER SOLVE OR DISCUSES UNIVERSITY QUESTION PAPER IN CLASSROOM?               | 2.98   | 74.50 %  |
| WHETHER THE TEACHER WAS WELL PREPARED FOR THE SUBJECT?                                  | 3.33   | 83.25 %  |
| WHETHER THE TEACHER CONDUCTS LECTURES REGULARLY?  | 3.49   | 87.25 %  |
| WHETHER THE TEACHER ENCOURAGES QUESTIONS FROM STUDENT AND PROVIDES SATISFACTORY ANSWER? | 3.06   | 76.50 %  |

Total No Of Students : 43

### All Question Average Rating : 3.14

78.44 %

Staff Name : NERKAR MADHAVI HARISH Fe

Subject : CONTROL SYSTEM II For Section : A

| eedback : | BE_ | ELECTRICAL_ | 2019-20 | SEM-I |
|-----------|-----|-------------|---------|-------|

| Questions   | Rating | Rating % |
|---|--------|----------|
| CLASS ROOM CONTROL AND DISCIPLINE   | 3.38   | 84.50 %  |
| HOW DOSE THE TEACHER EXPLAIN THE SUBJECT?                                 | 2.89   | 72.25 %  |
| HOW IS CLARITY OF COMMUNICATION AND SPEED OF DELIVERY?                    | 3.00   | 75.00 %  |
| NEATNESS AND CLARITY OF WRITING ON BLACK BOARD                            | 3.23   | 80.75 %  |
| WHETHER TEACHER SOLVE OR DISCUSES UNIVERSITY QUESTION PAPER IN CLASSROOM? | 3.09   | 77.25 %  |
| WHETHER THE TEACHER WAS WELL PREPARED FOR THE SUBJECT?                    | 3.31   | 82.75 %  |



| WHETHER THE TEACHER CONDUCTS LECTURES REGULARLY?  | 3.47 | 86.75 % |
|---|------|---------|
| WHETHER THE TEACHER ENCOURAGES QUESTIONS FROM STUDENT AND PROVIDES SATISFACTORY ANSWER? | 3.06 | 76.50 % |

#### 79.47 % All Question Average Rating : 3.18

#### Staff Name : VIDHATE KALPANA DEEPAK

#### Subject : ELECTRICAL INSTALLATION MAINTENANCE AND TESTING For Section : A

Feedback : TE\_ELECTRICAL\_2019-20\_SEM-I

| Rating | Rating %   |
|--------|--|
| 3.29   | 82.25 %  |
| 3.19   | 79.75 %  |
| 3.38   | 84.50 %  |
| 3.49   | 87.25 %  |
| 3.15   | 78.75 %  |
| 3.41   | 85.25 %  |
| 3.47   | 86.75 %  |
| 3.49   | 87.25 %  |
|        | 3.29<br>3.19<br>3.38<br>3.49<br>3.15<br>3.41<br>3.47 |

Total No Of Students : 36

#### All Question Average Rating : 3.36

83.97 %

#### Staff Name : WAKALE RAJU ARJUNRAO

#### Feedback : FE \_REVISED\_SEM\_I\_2019-20

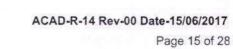
### Subject : BASIC ELECTRICAL ENGINEERING For Section : A

| Questions   | Rating        | Rating % |
|---|---------------|----------|
| CLASS ROOM CONTROL AND DISCIPLINE   | 3.58          | 89.50 %  |
| HOW DOSE THE TEACHER EXPLAIN THE SUBJECT?   | 3.47          | 86.75 %  |
| NEATNESS AND CLARITY OF WRITING ON BLACK BOARD  | 3.54          | 88.50 %  |
| WHETHER TEACHER SOLVE OR DISCUSES UNIVERSITY QUESTION PAPER IN CLASSROOM?               | 3.69          | 92.25 %  |
| WHETHER THE TEACHER WAS WELL PREPARED FOR THE SUBJECT?                                  | 3.62          | 90.50 %  |
| WHETHER THE TEACHER CONDUCTS LECTURES REGULARLY?  | 3.76          | 94.00 %  |
| WHETHER THE TEACHER ENCOURAGES QUESTIONS FROM STUDENT AND PROVIDES SATISFACTORY ANSWER? | 3.52          | 88.00 %  |
| Feedback : FE_2019-20_SEM-I For Section : E   |               |          |
|   | National data |          |
| Questions   | Rating        | Rating % |
| CLASS ROOM CONTROL AND DISCIPLINE   | 2.82          | 70.50 %  |
| HOW DOSE THE TEACHER EXPLAIN THE SUBJECT?   | 3.27          | 81.75 %  |
| HOW IS CLARITY OF COMMUNICATION AND SPEED OF DELIVERY?                                  | 3.33          | 83.25 %  |
| NEATNESS AND CLARITY OF WRITING ON BLACK BOARD  | 2.54          | 63.50 %  |
| WHETHER TEACHER SOLVE OR DISCUSES UNIVERSITY QUESTION PAPER IN CLASSROOM?               | 3.35          | 83.75 %  |
| WHETHER THE TEACHER WAS WELL PREPARED FOR THE SUBJECT?                                  | 3.47          | 86.75 %  |
| WHETHER THE TEACHER CONDUCTS LECTURES REGULARLY?  | 3.06          | 76.50 %  |
| WHETHER THE TEACHER ENCOURAGES QUESTIONS FROM STUDENT AND PROVIDES SATISFACTORY ANSWER? | 2.89          | 72.25 %  |
| SATISFACTORY ANSWER? Total No Of Students : 35 All Question Average Rating              | : 3.33        | 83.1     |

#### Staff Name : SHIRSATH GANESH KAILASH

#### Subject : ADVANCE MICROCONTROLLER AND ITS APPLICATION





#### Feedback : TE\_ELECTRICAL\_2019-20\_SEM-I

| Questions   | Rating | Rating % |
|---|--------|----------|
| CLASS ROOM CONTROL AND DISCIPLINE   | 3.32   | 83.00 %  |
| HOW DOSE THE TEACHER EXPLAIN THE SUBJECT?   | 3.07   | 76.75 %  |
| HOW IS CLARITY OF COMMUNICATION AND SPEED OF DELIVERY?                                  | 3.44   | 86.00 %  |
| NEATNESS AND CLARITY OF WRITING ON BLACK BOARD  | 3.36   | 84.00 %  |
| WHETHER TEACHER SOLVE OR DISCUSES UNIVERSITY QUESTION PAPER IN CLASSROOM?               | 3.24   | 81.00 %  |
| WHETHER THE TEACHER WAS WELL PREPARED FOR THE SUBJECT?                                  | 3.49   | 87.25 %  |
| WHETHER THE TEACHER CONDUCTS LECTURES REGULARLY?  | 3.47   | 86.75 %  |
| WHETHER THE TEACHER ENCOURAGES QUESTIONS FROM STUDENT AND PROVIDES SATISFACTORY ANSWER? | 3.49   | 87.25 %  |

#### **Total No Of Students :** 36

# Staff Name : AWAZE SNEHA KULDEEP

# All Question Average Rating :

84.00 %

# Feedback : SE\_ELECTRICAL\_2019-20\_SEM-I

#### Subject : ANALOG AND DIGITAL ELECTRONICS For Section : A

3.36

| Questions   | Rating | Rating % |
|---|--------|----------|
| CLASS ROOM CONTROL AND DISCIPLINE   | 3.47   | 86.75 %  |
| HOW DOSE THE TEACHER EXPLAIN THE SUBJECT?   | 3.35   | 83.75 %  |
| HOW IS CLARITY OF COMMUNICATION AND SPEED OF DELIVERY?                                  | 3.20   | 80.00 %  |
| NEATNESS AND CLARITY OF WRITING ON BLACK BOARD  | 3.56   | 89.00 %  |
| WHETHER TEACHER SOLVE OR DISCUSES UNIVERSITY QUESTION PAPER IN CLASSROOM?               | 3.16   | 79.00 %  |
| WHETHER THE TEACHER WAS WELL PREPARED FOR THE SUBJECT?                                  | 3.40   | 85.00 %  |
| WHETHER THE TEACHER CONDUCTS LECTURES REGULARLY?  | 3.57   | 89.25 %  |
| WHETHER THE TEACHER ENCOURAGES QUESTIONS FROM STUDENT AND PROVIDES SATISFACTORY ANSWER? | 3.14   | 78.50 %  |
| Total No Of Students : 43 All Question Average Rating                                   | : 3.36 | 83.91 %  |

43 **Total No Of Students :** 

All Question Average Rating :

## Staff Name : WANKHADE AMIT PANJABRAO Feedback : TE\_ELECTRICAL\_2019-20\_SEM-I

Subject : POWER ELECTRONICS For Section : A

| Questions   | Rating | Rating % |
|---|--------|----------|
| CLASS ROOM CONTROL AND DISCIPLINE   | 3.29   | 82.25 %  |
| HOW DOSE THE TEACHER EXPLAIN THE SUBJECT?   | 3.14   | 78.50 %  |
| HOW IS CLARITY OF COMMUNICATION AND SPEED OF DELIVERY?                                  | 3.46   | 86.50 %  |
| NEATNESS AND CLARITY OF WRITING ON BLACK BOARD  | 3.49   | 87.25 %  |
| WHETHER TEACHER SOLVE OR DISCUSES UNIVERSITY QUESTION PAPER IN CLASSROOM?               | 3.41   | 85.25 %  |
| WHETHER THE TEACHER WAS WELL PREPARED FOR THE SUBJECT?                                  | 3.35   | 83.75 %  |
| WHETHER THE TEACHER CONDUCTS LECTURES REGULARLY?  | 3.50   | 87.50 %  |
| WHETHER THE TEACHER ENCOURAGES QUESTIONS FROM STUDENT AND PROVIDES SATISFACTORY ANSWER? | 3.64   | 91.00 %  |

36 Total No Of Students :

### Staff Name : MURADE GANESH BABASAHEB

### Subject : POWER SYSTEM OPERATION AND CONTROL For Section : A

All Question Average Rating : 3.41

Feedback : BE\_ELECTRICAL\_2019-20\_SEM-I

Rating Rating % Questions 3.38 84.50 % CLASS ROOM CONTROL AND DISCIPLINE 2.86 71.50 % HOW DOSE THE TEACHER EXPLAIN THE SUBJECT?



85.25 %

| 3.06 | 76.50 %                      |
|------|------------------------------|
| 3.15 | 78.75 %                      |
| 2.84 | 71.00 %                      |
| 3.13 | 78.25 %                      |
| 3.25 | 81.25 %                      |
| 2.91 | 72.75 %                      |
|      | 3.15<br>2.84<br>3.13<br>3.25 |

#### All Question Average Rating : 3.07

76.81 %

Staff Name : RAUT PRIYANKA UDAY

Feedback : FE \_REVISED\_SEM\_I\_2019-20

#### Subject : BASIC ELECTRICAL ENGINEERING For Section : C

| Questions  | Rating                               | Rating %  |
|--|--------------------------------------|---|
| CLASS ROOM CONTROL AND DISCIPLINE  | 3.75                                 | 93.75 %   |
| HOW DOSE THE TEACHER EXPLAIN THE SUBJECT?  | 3.85                                 | 96.25 %   |
| NEATNESS AND CLARITY OF WRITING ON BLACK BOARD   | 3.89                                 | 97.25 %   |
| WHETHER TEACHER SOLVE OR DISCUSES UNIVERSITY QUESTION PAPER IN CLASSROOM?  | 3.53                                 | 88.25 %   |
| WHETHER THE TEACHER WAS WELL PREPARED FOR THE SUBJECT?   | 3.76                                 | 94.00 %   |
| WHETHER THE TEACHER CONDUCTS LECTURES REGULARLY?   | 3.82                                 | 95.50 %   |
| WHETHER THE TEACHER ENCOURAGES QUESTIONS FROM STUDENT AND PROVIDES   | 3.57                                 | 89.25 %   |
| SATISFACTORY ANSWER?<br>Feedback : TE_ELECTRICAL_2019-20_SEM-I For Section : A   |                                      |   |
|  | Rating                               | Rating %  |
| Feedback : TE_ELECTRICAL_2019-20_SEM-I       For Section : A         Questions   | Rating<br>3.51                       | Rating %<br>87.75 %                                 |
| Feedback : TE_ELECTRICAL_2019-20_SEM-I       For Section : A         Questions       CLASS ROOM CONTROL AND DISCIPLINE   | 0                                    |   |
| Feedback : TE_ELECTRICAL_2019-20_SEM-I       For Section : A         Questions       CLASS ROOM CONTROL AND DISCIPLINE         HOW DOSE THE TEACHER EXPLAIN THE SUBJECT?       Explain the subject t | 3.51                                 | 87.75 %   |
| Feedback : TE_ELECTRICAL_2019-20_SEM-I       For Section : A         Questions         CLASS ROOM CONTROL AND DISCIPLINE         HOW DOSE THE TEACHER EXPLAIN THE SUBJECT?       HOW IS CLARITY OF COMMUNICATION AND SPEED OF DELIVERY?  | 3.51<br>3.40                         | 87.75 %<br>85.00 %                                  |
| Feedback : TE_ELECTRICAL_2019-20_SEM-I       For Section : A         Questions         CLASS ROOM CONTROL AND DISCIPLINE         HOW DOSE THE TEACHER EXPLAIN THE SUBJECT?       HOW IS CLARITY OF COMMUNICATION AND SPEED OF DELIVERY?  | 3.51<br>3.40<br>3.59                 | 87.75 %<br>85.00 %<br>89.75 %<br>91.75 %            |
| Feedback : TE_ELECTRICAL_2019-20_SEM-I       For Section : A         Questions         Questions         CLASS ROOM CONTROL AND DISCIPLINE         HOW DOSE THE TEACHER EXPLAIN THE SUBJECT?         HOW IS CLARITY OF COMMUNICATION AND SPEED OF DELIVERY?         NEATNESS AND CLARITY OF WRITING ON BLACK BOARD   | 3.51<br>3.40<br>3.59<br>3.67         | 87.75 %<br>85.00 %<br>89.75 %<br>91.75 %            |
| Feedback : TE_ELECTRICAL_2019-20_SEM-I       For Section : A         Questions         Questions         CLASS ROOM CONTROL AND DISCIPLINE         HOW DOSE THE TEACHER EXPLAIN THE SUBJECT?         HOW IS CLARITY OF COMMUNICATION AND SPEED OF DELIVERY?         NEATNESS AND CLARITY OF WRITING ON BLACK BOARD         WHETHER TEACHER SOLVE OR DISCUSES UNIVERSITY QUESTION PAPER IN CLASSROOM?   | 3.51<br>3.40<br>3.59<br>3.67<br>3.39 | 87.75 %<br>85.00 %<br>89.75 %<br>91.75 %<br>84.75 % |

Total No Of Students : 36

SATISFACTORY ANSWER?

All Question Average Rating : 3.64

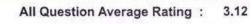
Staff Name : KALE MANGAL NIVRUTTI

#### Subject : MACHINE LEARNING AND APPLICATIONS For Section : A

Feedback : BE\_IT\_REVISED\_SEM-I-2019-20

Rating Questions Rating % CLASS ROOM CONTROL AND DISCIPLINE 3.12 78.00 % 3.28 82.00 % HOW DOSE THE TEACHER EXPLAIN THE SUBJECT? 3.12 78.00 % HOW IS CLARITY OF COMMUNICATION AND SPEED OF DELIVERY? 3.00 75.00 % NEATNESS AND CLARITY OF WRITING ON BLACK BOARD 2.96 74.00 % WHETHER TEACHER SOLVE OR DISCUSES UNIVERSITY QUESTION PAPER IN CLASSROOM? 80.25 % 3.21 WHETHER THE TEACHER WAS WELL PREPARED FOR THE SUBJECT? 79.75 % WHETHER THE TEACHER CONDUCTS LECTURES REGULARLY? 3.19 WHETHER THE TEACHER ENCOURAGES QUESTIONS FROM STUDENT AND PROVIDES 3.04 76.00 % SATISFACTORY ANSWER?

Total No Of Students : 24



91.08 %



#### Staff Name : RAUT RAHUL GANPAT

#### Feedback : FE \_REVISED\_SEM\_I\_2019-20

#### Subject : PROGRAMMING AND PROBLEM SOLVING For Section : C

| Questions  | Rating                               | Rating %  |
|--|--------------------------------------|---|
| CLASS ROOM CONTROL AND DISCIPLINE  | 3.29                                 | 82.25 %   |
| HOW DOSE THE TEACHER EXPLAIN THE SUBJECT?  | 3.19                                 | 79.75 %   |
| NEATNESS AND CLARITY OF WRITING ON BLACK BOARD   | 2.93                                 | 73.25 %   |
| WHETHER TEACHER SOLVE OR DISCUSES UNIVERSITY QUESTION PAPER IN CLASSROOM?  | 3.03                                 | 75.75 %   |
| WHETHER THE TEACHER WAS WELL PREPARED FOR THE SUBJECT?   | 3.21                                 | 80.25 %   |
| WHETHER THE TEACHER CONDUCTS LECTURES REGULARLY?   | 3.82                                 | 95.50 %   |
| WHETHER THE TEACHER ENCOURAGES QUESTIONS FROM STUDENT AND PROVIDES   | 3.20                                 | 80.00 %   |
| SATISFACTORY ANSWER?<br>Feedback : TE_IT_REVISED_SEM-I_2019-20 For Section : A   |                                      |   |
|  | Rating                               | Rating %  |
| Feedback : TE_IT_REVISED_SEM-I_2019-20 For Section : A   | Rating<br>3.08                       | <b>Rating %</b> 77.00 %                             |
| Feedback : TE_IT_REVISED_SEM-I_2019-20       For Section : A         Questions   |                                      |   |
| Feedback : TE_IT_REVISED_SEM-I_2019-20       For Section : A         Questions       CLASS ROOM CONTROL AND DISCIPLINE   | 3.08                                 | 77.00 %   |
| Feedback : TE_IT_REVISED_SEM-I_2019-20       For Section : A         Questions         CLASS ROOM CONTROL AND DISCIPLINE         HOW DOSE THE TEACHER EXPLAIN THE SUBJECT?   | 3.08<br>3.09                         | 77.00 %<br>77.25 %                                  |
| Feedback : TE_IT_REVISED_SEM-I_2019-20       For Section : A         Questions         CLASS ROOM CONTROL AND DISCIPLINE         HOW DOSE THE TEACHER EXPLAIN THE SUBJECT?         HOW IS CLARITY OF COMMUNICATION AND SPEED OF DELIVERY?         NEATNESS AND CLARITY OF WRITING ON BLACK BOARD | 3.08<br>3.09<br>3.09                 | 77.00 %<br>77.25 %<br>77.25 %                       |
| Feedback : TE_IT_REVISED_SEM-I_2019-20       For Section : A         Questions       CLASS ROOM CONTROL AND DISCIPLINE         HOW DOSE THE TEACHER EXPLAIN THE SUBJECT?       HOW IS CLARITY OF COMMUNICATION AND SPEED OF DELIVERY?  | 3.08<br>3.09<br>3.09<br>2.93         | 77.00 %<br>77.25 %<br>77.25 %<br>73.25 %            |
| Feedback : TE_IT_REVISED_SEM-I_2019-20       For Section : A         Questions         CLASS ROOM CONTROL AND DISCIPLINE         HOW DOSE THE TEACHER EXPLAIN THE SUBJECT?   | 3.08<br>3.09<br>3.09<br>2.93<br>3.05 | 77.00 %<br>77.25 %<br>77.25 %<br>73.25 %<br>76.25 % |

55 Total No Of Students :

All Question Average Rating : 3.14

78.45 %

Staff Name : BAVANE ARTI BHANUDAS

Subject : PROBLEM SOLVING AND **OBJECT ORIENTED PROGRAMMING** For Section : A

Feedback : SE\_IT\_2019-20\_SEM-I

| Questions   | Rating | Rating % |
|---|--------|----------|
| CLASS ROOM CONTROL AND DISCIPLINE   | 3.10   | 77.50 %  |
| HOW DOSE THE TEACHER EXPLAIN THE SUBJECT?   | 2.89   | 72.25 %  |
| HOW IS CLARITY OF COMMUNICATION AND SPEED OF DELIVERY?                                  | 2.75   | 68.75 %  |
| NEATNESS AND CLARITY OF WRITING ON BLACK BOARD  | 2.82   | 70.50 %  |
| WHETHER TEACHER SOLVE OR DISCUSES UNIVERSITY QUESTION PAPER IN CLASSROOM?               | 2.74   | 68.50 %  |
| WHETHER THE TEACHER WAS WELL PREPARED FOR THE SUBJECT?                                  | 2.82   | 70.50 %  |
| WHETHER THE TEACHER CONDUCTS LECTURES REGULARLY?  | 3.30   | 82.50 %  |
| WHETHER THE TEACHER ENCOURAGES QUESTIONS FROM STUDENT AND PROVIDES SATISFACTORY ANSWER? | 2.82   | 70.50 %  |
| Total No Of Students: 35 All Question Average Rating                                    | : 2.91 | 72.63 %  |

#### Total No Of Students : 35

#### Staff Name : DAHANE GANESH MADHUKAR

Feedback : FE \_REVISED\_SEM\_I\_2019-20

Subject : PROGRAMMING AND PROBLEM SOLVING For Section : A

| Questions   | Rating | Rating % |
|---|--------|----------|
| CLASS ROOM CONTROL AND DISCIPLINE   | 3.16   | 79.00 %  |
| HOW DOSE THE TEACHER EXPLAIN THE SUBJECT?                                 | 3.00   | 75.00 %  |
| NEATNESS AND CLARITY OF WRITING ON BLACK BOARD                            | 3.21   | 80.25 %  |
| WHETHER TEACHER SOLVE OR DISCUSES UNIVERSITY QUESTION PAPER IN CLASSROOM? | 3.10   | 77.50 %  |
| WHETHER THE TEACHER WAS WELL PREPARED FOR THE SUBJECT?                    | 3.16   | 79.00 %  |

ge of Engin

Principal alvao Vikhe Patil



| WHETHER THE TEACHER CONDUCTS LECTURES REGULARLY?   | 3.78        | 94.50 %  |
|--|-------------|----------|
| WHETHER THE TEACHER ENCOURAGES QUESTIONS FROM STUDENT AND PROVIDES SATISFACTORY ANSWER?    | 3.30        | 82.50 %  |
| Feedback : FE_2019-20_SEM-I For Section : E  | and the set |          |
| Questions  | Rating      | Rating % |
| CLASS ROOM CONTROL AND DISCIPLINE  | 2.53        | 63.25 %  |
| HOW DOSE THE TEACHER EXPLAIN THE SUBJECT?  | 2.40        | 60.00 %  |
| HOW IS CLARITY OF COMMUNICATION AND SPEED OF DELIVERY?                                     | 2.47        | 61.75 %  |
| NEATNESS AND CLARITY OF WRITING ON BLACK BOARD   | 2.00        | 50.00 %  |
| WHETHER TEACHER SOLVE OR DISCUSES UNIVERSITY QUESTION PAPER IN CLASSROOM?                  | 2.59        | 64.75 %  |
| WHETHER THE TEACHER WAS WELL PREPARED FOR THE SUBJECT?                                     | 2.94        | 73.50 %  |
| WHETHER THE TEACHER CONDUCTS LECTURES REGULARLY?   | 3.06        | 76.50 %  |
| WHETHER THE TEACHER ENCOURAGES QUESTIONS FROM STUDENT AND PROVIDES SATISFACTORY ANSWER?    | 2.50        | 62.50 %  |
| Feedback : SE_IT_2019-20_SEM-I For Section : A   |             |          |
| Questions  | Rating      | Rating % |
| CLASS ROOM CONTROL AND DISCIPLINE  | 3.31        | 82.75 %  |
| HOW DOSE THE TEACHER EXPLAIN THE SUBJECT?  | 2.98        | 74.50 %  |
| HOW IS CLARITY OF COMMUNICATION AND SPEED OF DELIVERY?                                     | 3.16        | 79.00 %  |
| NEATNESS AND CLARITY OF WRITING ON BLACK BOARD   | 2.96        | 74.00 %  |
| WHETHER TEACHER SOLVE OR DISCUSES UNIVERSITY QUESTION PAPER IN CLASSROOM?                  | 3.19        | 79.75 %  |
| WHETHER THE TEACHER WAS WELL PREPARED FOR THE SUBJECT?                                     | 3.08        | 77.00 %  |
| WHETHER THE TEACHER CONDUCTS LECTURES REGULARLY?   | 3.33        | 83.25 %  |
| WHETHER THE TEACHER ENCOURAGES QUESTIONS FROM STUDENT AND PROVIDES<br>SATISFACTORY ANSWER? | 3.13        | 78.25 %  |

All Question Average Rating : 2.97

74.28 %

# Staff Name : POPHALE SHRUTI SAINATH

Feedback : SE\_IT\_2019-20\_SEM-I

Subject : DISCRETE STRUCTURE For Section : A

| Questions   | Rating                       | Rating %                                 |
|---|------------------------------|--|
| CLASS ROOM CONTROL AND DISCIPLINE   | 3.10                         | 77.50 %                                  |
| HOW DOSE THE TEACHER EXPLAIN THE SUBJECT?   | 2.89                         | 72.25 %                                  |
| HOW IS CLARITY OF COMMUNICATION AND SPEED OF DELIVERY?  | 2.80                         | 70.00 %                                  |
| NEATNESS AND CLARITY OF WRITING ON BLACK BOARD  | 2.89                         | 72.25 %                                  |
| WHETHER TEACHER SOLVE OR DISCUSES UNIVERSITY QUESTION PAPER IN CLASSROOM?   | 3.16                         | 79.00 %                                  |
| WHETHER THE TEACHER WAS WELL PREPARED FOR THE SUBJECT?  | 3.02                         | 75.50 %                                  |
| WHETHER THE TEACHER CONDUCTS LECTURES REGULARLY?  | 3.28                         | 82.00 %                                  |
| WHETHER THE TEACHER ENCOURAGES QUESTIONS FROM STUDENT AND PROVIDES<br>SATISFACTORY ANSWER?  | 2.80                         | 70.00 %                                  |
|   |                              |  |
| Feedback : BE_IT_REVISED_SEM-I-2019-20 For Section : A  | Rating                       | Dating %                                 |
| Questions   | Rating                       |  |
| Questions<br>CLASS ROOM CONTROL AND DISCIPLINE  | 3.42                         | Rating %                                 |
| Questions   |                              | 85.50 %<br>85.00 %                       |
| Questions<br>CLASS ROOM CONTROL AND DISCIPLINE<br>HOW DOSE THE TEACHER EXPLAIN THE SUBJECT?   | 3.42<br>3.40                 |  |
| Questions<br>CLASS ROOM CONTROL AND DISCIPLINE<br>HOW DOSE THE TEACHER EXPLAIN THE SUBJECT?<br>HOW IS CLARITY OF COMMUNICATION AND SPEED OF DELIVERY?<br>NEATNESS AND CLARITY OF WRITING ON BLACK BOARD | 3.42<br>3.40<br>2.96         | 85.50 %<br>85.00 %<br>74.00 %            |
| Questions<br>CLASS ROOM CONTROL AND DISCIPLINE<br>HOW DOSE THE TEACHER EXPLAIN THE SUBJECT?<br>HOW IS CLARITY OF COMMUNICATION AND SPEED OF DELIVERY?   | 3.42<br>3.40<br>2.96<br>3.08 | 85.50 %<br>85.00 %<br>74.00 %<br>77.00 % |

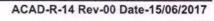


)[.

Dr Vithalia College of

rincipal

o Vikhe Patil Engineering



| WHETHER THE TEACHER ENCOURAGES QUESTIONS FROM STUDENT AND PROVIDES | 3.00        | 75.00 % |
|--|-------------|---------|
| SATISFACTORY ANSWER?   | a marker in |         |

# All Question Average Rating :

77.03 %

#### Staff Name : PUND AVINASH ARUN

Feedback : TE\_IT\_REVISED\_SEM-I\_2019-20

Subject : DATABASE MANAGEMENT SYSTEMS For Section : A

Subject : DIGITAL ELECTRONICS AND

3.08

| Questions   | Rating | Rating % |
|---|--------|----------|
| CLASS ROOM CONTROL AND DISCIPLINE   | 3.25   | 81.25 %  |
| HOW DOSE THE TEACHER EXPLAIN THE SUBJECT?   | 3.41   | 85.25 %  |
| HOW IS CLARITY OF COMMUNICATION AND SPEED OF DELIVERY?                                  | 3.26   | 81.50 %  |
| NEATNESS AND CLARITY OF WRITING ON BLACK BOARD  | 3.29   | 82.25 %  |
| WHETHER TEACHER SOLVE OR DISCUSES UNIVERSITY QUESTION PAPER IN CLASSROOM?               | 3.25   | 81.25 %  |
| WHETHER THE TEACHER WAS WELL PREPARED FOR THE SUBJECT?                                  | 3.37   | 84.25 %  |
| WHETHER THE TEACHER CONDUCTS LECTURES REGULARLY?  | 3.23   | 80.75 %  |
| WHETHER THE TEACHER ENCOURAGES QUESTIONS FROM STUDENT AND PROVIDES SATISFACTORY ANSWER? | 3.28   | 82.00 %  |

Total No Of Students : 55

All Question Average Rating : 3.29

LOGIC DESIGN

For Section : A

82.31 %

#### Staff Name : GUNJAL MONICA SHIVAJI

#### Feedback : SE\_IT\_2019-20\_SEM-I

Questions Rating Rating % 3.29 CLASS ROOM CONTROL AND DISCIPLINE 82.25 % HOW DOSE THE TEACHER EXPLAIN THE SUBJECT? 2.84 71.00 % HOW IS CLARITY OF COMMUNICATION AND SPEED OF DELIVERY? 3.11 77.75 % NEATNESS AND CLARITY OF WRITING ON BLACK BOARD 2.93 73.25 % WHETHER TEACHER SOLVE OR DISCUSES UNIVERSITY QUESTION PAPER IN CLASSROOM? 3.02 75.50 % 3.08 77.00 % WHETHER THE TEACHER WAS WELL PREPARED FOR THE SUBJECT? 3.35 83.75 % WHETHER THE TEACHER CONDUCTS LECTURES REGULARLY? 2.85 WHETHER THE TEACHER ENCOURAGES QUESTIONS FROM STUDENT AND PROVIDES 71.25 % SATISFACTORY ANSWER?

Total No Of Students : 35

# All Question Average Rating : 3.06

76.47 %

Staff Name : GAIDHANI JYOTI PRAFUL

Subject : INFORMATION AND CYBER SECURITY For Section : A

Feedback : BE\_IT\_REVISED\_SEM-I-2019-20

Questions Rating Rating % 3.15 78.75 % CLASS ROOM CONTROL AND DISCIPLINE 3.20 80.00 % HOW DOSE THE TEACHER EXPLAIN THE SUBJECT? HOW IS CLARITY OF COMMUNICATION AND SPEED OF DELIVERY? 3.40 85.00 % 3.04 76.00 % NEATNESS AND CLARITY OF WRITING ON BLACK BOARD 3.25 81.25 % WHETHER TEACHER SOLVE OR DISCUSES UNIVERSITY OUESTION PAPER IN CLASSROOM? 3.17 79.25 % WHETHER THE TEACHER WAS WELL PREPARED FOR THE SUBJECT? 83.75 % WHETHER THE TEACHER CONDUCTS LECTURES REGULARLY? 3.35 WHETHER THE TEACHER ENCOURAGES QUESTIONS FROM STUDENT AND PROVIDES 3.08 77.00 % SATISFACTORY ANSWER?

Total No Of Students : 24

#### All Question Average Rating :

80.13 %

#### Staff Name : GAYAKE PRATIBHA SHASHIKANT



3.21

# Subject : COMPUTER ORGANIZATION

#### Feedback : SE\_IT\_2019-20\_SEM-I

| Questions  | Rating                               | Rating %  |
|--|--------------------------------------|---|
| CLASS ROOM CONTROL AND DISCIPLINE  | 3.12                                 | 78.00 %   |
| HOW DOSE THE TEACHER EXPLAIN THE SUBJECT?  | 2.68                                 | 67.00 %   |
| HOW IS CLARITY OF COMMUNICATION AND SPEED OF DELIVERY?   | 2.89                                 | 72.25 %   |
| NEATNESS AND CLARITY OF WRITING ON BLACK BOARD   | 3.02                                 | 75.50 %   |
| WHETHER TEACHER SOLVE OR DISCUSES UNIVERSITY QUESTION PAPER IN CLASSROOM?  | 2.93                                 | 73.25 %   |
| WHETHER THE TEACHER WAS WELL PREPARED FOR THE SUBJECT?   | 2.90                                 | 72.50 %   |
| WHETHER THE TEACHER CONDUCTS LECTURES REGULARLY?   | 3.30                                 | 82.50 %   |
| WHETHER THE TEACHER ENCOURAGES QUESTIONS FROM STUDENT AND PROVIDES<br>SATISFACTORY ANSWER?   | 2.78                                 | 69.50 %   |
| Feedback : TE_IT_REVISED_SEM-I_2019-20 For Section : A   | - marine                             | CT CATTON   |
|  | Rating                               | Rating %  |
| Feedback : TE_IT_REVISED_SEM-I_2019-20 For Section : A   | Rating<br>3.07                       | Rating %  |
| Feedback : TE_IT_REVISED_SEM-I_2019-20 For Section : A Questions   |                                      |   |
| Feedback : TE_IT_REVISED_SEM-I_2019-20       For Section : A         Questions         CLASS ROOM CONTROL AND DISCIPLINE   | 3.07                                 | 76.75 %   |
| Feedback : TE_IT_REVISED_SEM-I_2019-20       For Section : A         Questions         CLASS ROOM CONTROL AND DISCIPLINE         HOW DOSE THE TEACHER EXPLAIN THE SUBJECT?   | 3.07<br>3.09                         | 76.75 %<br>77.25 %                                  |
| Feedback : TE_IT_REVISED_SEM-I_2019-20       For Section : A         Questions         CLASS ROOM CONTROL AND DISCIPLINE         HOW DOSE THE TEACHER EXPLAIN THE SUBJECT?       HOW IS CLARITY OF COMMUNICATION AND SPEED OF DELIVERY?  | 3.07<br>3.09<br>3.16                 | 76.75 %<br>77.25 %<br>79.00 %                       |
| Feedback : TE_IT_REVISED_SEM-I_2019-20       For Section : A         Questions         CLASS ROOM CONTROL AND DISCIPLINE         HOW DOSE THE TEACHER EXPLAIN THE SUBJECT?         HOW IS CLARITY OF COMMUNICATION AND SPEED OF DELIVERY?         NEATNESS AND CLARITY OF WRITING ON BLACK BOARD   | 3.07<br>3.09<br>3.16<br>3.03         | 76.75 %<br>77.25 %<br>79.00 %<br>75.75 %            |
| Feedback : TE_IT_REVISED_SEM-I_2019-20       For Section : A         Questions         Questions         CLASS ROOM CONTROL AND DISCIPLINE         HOW DOSE THE TEACHER EXPLAIN THE SUBJECT?       HOW IS CLARITY OF COMMUNICATION AND SPEED OF DELIVERY?         NEATNESS AND CLARITY OF WRITING ON BLACK BOARD       WHETHER TEACHER SOLVE OR DISCUSES UNIVERSITY QUESTION PAPER IN CLASSROOM? | 3.07<br>3.09<br>3.16<br>3.03<br>3.00 | 76.75 %<br>77.25 %<br>79.00 %<br>75.75 %<br>75.00 % |

Total No Of Students : 55 All Question Average Rating : 3.00

74.88 %

Staff Name : DEVKHILE SUDAM DADA

Questions

Subject : ENGG MATHEMATICS-I

Rating

Feedback : FE\_2019-20\_SEM-I

For Section : B

Rating % CLASS ROOM CONTROL AND DISCIPLINE 3.50 87.50 % HOW DOSE THE TEACHER EXPLAIN THE SUBJECT? 82.25 % 3.29 HOW IS CLARITY OF COMMUNICATION AND SPEED OF DELIVERY? 3 32 83.00 % NEATNESS AND CLARITY OF WRITING ON BLACK BOARD 3.44 86.00 % WHETHER TEACHER SOLVE OR DISCUSES UNIVERSITY QUESTION PAPER IN CLASSROOM? 3.21 80.25 % WHETHER THE TEACHER WAS WELL PREPARED FOR THE SUBJECT? 3.50 87.50 % WHETHER THE TEACHER CONDUCTS LECTURES REGULARLY? 3.37 84.25 % WHETHER THE TEACHER ENCOURAGES QUESTIONS FROM STUDENT AND PROVIDES 2.97 74.25 % SATISFACTORY ANSWER? Feedback : FE\_2019-20\_SEM-I For Section : E Questions Rating Rating % CLASS ROOM CONTROL AND DISCIPLINE 3.29 82.25 % HOW DOSE THE TEACHER EXPLAIN THE SUBJECT? 3.13 78.25 % HOW IS CLARITY OF COMMUNICATION AND SPEED OF DELIVERY? 2.60 65.00 % NEATNESS AND CLARITY OF WRITING ON BLACK BOARD 2.21 55.25 % WHETHER TEACHER SOLVE OR DISCUSES UNIVERSITY QUESTION PAPER IN CLASSROOM? 3.24 81.00 % WHETHER THE TEACHER WAS WELL PREPARED FOR THE SUBJECT? 3.24 81.00 % WHETHER THE TEACHER CONDUCTS LECTURES REGULARLY? 3.18 79.50 % WHETHER THE TEACHER ENCOURAGES QUESTIONS FROM STUDENT AND PROVIDES 2.50 62.50 % SATISFACTORY ANSWER?



#### Feedback : SE\_ELECTRICAL\_2019-20\_SEM-I

For Section : A

| Questions   | Rating | Rating % |
|---|--------|----------|
| CLASS ROOM CONTROL AND DISCIPLINE   | 3.21   | 80.25 %  |
| HOW DOSE THE TEACHER EXPLAIN THE SUBJECT?   | 2.84   | 71.00 %  |
| HOW IS CLARITY OF COMMUNICATION AND SPEED OF DELIVERY?                                  | 2.78   | 69.50 %  |
| NEATNESS AND CLARITY OF WRITING ON BLACK BOARD  | 3.19   | 79.75 %  |
| WHETHER TEACHER SOLVE OR DISCUSES UNIVERSITY QUESTION PAPER IN CLASSROOM?               | 2.82   | 70.50 %  |
| WHETHER THE TEACHER WAS WELL PREPARED FOR THE SUBJECT?                                  | 3.18   | 79.50 %  |
| WHETHER THE TEACHER CONDUCTS LECTURES REGULARLY?  | 3.60   | 90.00 %  |
| WHETHER THE TEACHER ENCOURAGES QUESTIONS FROM STUDENT AND PROVIDES SATISFACTORY ANSWER? | 2.76   | 69.00 %  |

#### Total No Of Students : 43

# All Question Average Rating : 3.10

For Section : A

77.47 %

# Staff Name : JAGTAP POONAM MAHADEV Feedback : FE\_REVISED\_SEM\_I\_2019-20

Subject : ENGG MATHEMATICS-I

| Questions  | Rating                               | Rating %  |
|--|--------------------------------------|---|
| CLASS ROOM CONTROL AND DISCIPLINE  | 3,45                                 | 86.25 %   |
| HOW DOSE THE TEACHER EXPLAIN THE SUBJECT?  | 3.08                                 | 77.00 %   |
| NEATNESS AND CLARITY OF WRITING ON BLACK BOARD   | 2.72                                 | 68.00 %   |
| WHETHER TEACHER SOLVE OR DISCUSES UNIVERSITY QUESTION PAPER IN CLASSROOM?  | 3.19                                 | 79.75 %   |
| WHETHER THE TEACHER WAS WELL PREPARED FOR THE SUBJECT?   | 3.27                                 | 81.75 %   |
| WHETHER THE TEACHER CONDUCTS LECTURES REGULARLY?   | 3.89                                 | 97.25 %   |
| WHETHER THE TEACHER ENCOURAGES QUESTIONS FROM STUDENT AND PROVIDES SATISFACTORY ANSWER?  | 3.26                                 | 81.50 %   |
| Feedback : FE 2019-20 SEM-I For Section : F  |                                      |   |
| Feedback : FE_2019-20_SEM-I For Section : F Questions  | Rating                               | Rating %  |
| Questions  | Rating<br>2.86                       | Rating %  |
| Questions CLASS ROOM CONTROL AND DISCIPLINE  | 0                                    | 71.50 %   |
|  | 2.86                                 | 71.50 %<br>64.75 %                                  |
| Questions         CLASS ROOM CONTROL AND DISCIPLINE         HOW DOSE THE TEACHER EXPLAIN THE SUBJECT?         HOW IS CLARITY OF COMMUNICATION AND SPEED OF DELIVERY?   | 2.86<br>2.59                         | 71.50 %<br>64.75 %<br>66.25 %                       |
| Questions CLASS ROOM CONTROL AND DISCIPLINE HOW DOSE THE TEACHER EXPLAIN THE SUBJECT? HOW IS CLARITY OF COMMUNICATION AND SPEED OF DELIVERY? NEATNESS AND CLARITY OF WRITING ON BLACK BOARD  | 2.86<br>2.59<br>2.65                 | 71.50 %<br>64.75 %<br>66.25 %<br>68.75 %            |
| Questions CLASS ROOM CONTROL AND DISCIPLINE HOW DOSE THE TEACHER EXPLAIN THE SUBJECT? HOW IS CLARITY OF COMMUNICATION AND SPEED OF DELIVERY? NEATNESS AND CLARITY OF WRITING ON BLACK BOARD  | 2.86<br>2.59<br>2.65<br>2.75         | 71.50 %<br>64.75 %<br>66.25 %<br>68.75 %<br>75.00 % |
| Questions<br>CLASS ROOM CONTROL AND DISCIPLINE<br>HOW DOSE THE TEACHER EXPLAIN THE SUBJECT?<br>HOW IS CLARITY OF COMMUNICATION AND SPEED OF DELIVERY?<br>NEATNESS AND CLARITY OF WRITING ON BLACK BOARD<br>WHETHER TEACHER SOLVE OR DISCUSES UNIVERSITY QUESTION PAPER IN CLASSROOM? | 2.86<br>2.59<br>2.65<br>2.75<br>3.00 |   |

Total No Of Students : 35

All Question Average Rating : 3.05

76.15 %

# Staff Name : KHUBCHANDANI PAYAL ASHOK

Subject : ENGG MATHEMATICS-I

Feedback : FE \_REVISED\_SEM\_I\_2019-20

For Section : C

| Questions  | Rating       | Rating %     |
|--|--------------|--------------|
| CLASS ROOM CONTROL AND DISCIPLINE  | 3.68         | 92.00 %      |
| HOW DOSE THE TEACHER EXPLAIN THE SUBJECT?  | 3.78         | 94.50 %      |
| NEATNESS AND CLARITY OF WRITING ON BLACK BOARD   | 3.56         | 89.00 %      |
| WHETHER TEACHER SOLVE OR DISCUSES UNIVERSITY QUESTION PAPER IN CLASSROOM?                  | 3.63         | 90.75 %      |
| WHETHER THE TEACHER WAS WELL PREPARED FOR THE SUBJECT?                                     | 3.62         | 90.50 %      |
| WHETHER THE TEACHER CONDUCTS LECTURES REGULARLY?   | 3.82         | 95.50 %      |
| WHETHER THE TEACHER ENCOURAGES QUESTIONS FROM STUDENT AND PROVIDES<br>SATISFACTORY ANSWER? | 3.63         | 90.75 %      |
|  | -14 Rev-00 D | ate-15/06/20 |



#### All Question Average Rating : 3.67

91.86 %

# Staff Name : KHUBCHANDANI JYOTI ASHOK Feedback : FE \_REVISED\_SEM\_I\_2019-20

Subject : ENGG MATHEMATICS-I

For Section : D

| Questions  | Rating                               | Rating %  |
|--|--------------------------------------|---|
| CLASS ROOM CONTROL AND DISCIPLINE  | 3.38                                 | 84.50 %   |
| HOW DOSE THE TEACHER EXPLAIN THE SUBJECT?  | 3.47                                 | 86.75 %   |
| NEATNESS AND CLARITY OF WRITING ON BLACK BOARD   | 3.08                                 | 77.00 %   |
| WHETHER TEACHER SOLVE OR DISCUSES UNIVERSITY QUESTION PAPER IN CLASSROOM?  | 3.02                                 | 75.50 %   |
| WHETHER THE TEACHER WAS WELL PREPARED FOR THE SUBJECT?   | 3.64                                 | 91.00 %   |
| WHETHER THE TEACHER CONDUCTS LECTURES REGULARLY?   | 3.81                                 | 95.25 %   |
| WHETHER THE TEACHER ENCOURAGES QUESTIONS FROM STUDENT AND PROVIDES SATISFACTORY ANSWER?  | 3.23                                 | 80.75 %   |
| Feedback : SE_MECH_2019-20_SEM-I For Section : A   | n all more                           |   |
| Feedback : SE_MECH_2019-20_SEM-I     For Section : A       Questions   | Rating                               | Rating %  |
| Feedback : SE_MECH_2019-20_SEM-I       For Section : A         Questions       CLASS ROOM CONTROL AND DISCIPLINE   | 2.86                                 | 71.50 %   |
| Feedback : SE_MECH_2019-20_SEM-I       For Section : A         Questions       CLASS ROOM CONTROL AND DISCIPLINE         HOW DOSE THE TEACHER EXPLAIN THE SUBJECT?       Explain the subject for | 2.86<br>2.82                         | 71.50 %<br>70.50 %                                  |
| Feedback : SE_MECH_2019-20_SEM-I       For Section : A         Questions       CLASS ROOM CONTROL AND DISCIPLINE   | 2.86                                 | 71.50 %<br>70.50 %<br>82.00 %                       |
| Feedback : SE_MECH_2019-20_SEM-I       For Section : A         Questions       CLASS ROOM CONTROL AND DISCIPLINE         HOW DOSE THE TEACHER EXPLAIN THE SUBJECT?       Explain the subject for | 2.86<br>2.82                         | 71.50 %<br>70.50 %                                  |
| Feedback : SE_MECH_2019-20_SEM-I       For Section : A         Questions         CLASS ROOM CONTROL AND DISCIPLINE         HOW DOSE THE TEACHER EXPLAIN THE SUBJECT?         HOW IS CLARITY OF COMMUNICATION AND SPEED OF DELIVERY?         NEATNESS AND CLARITY OF WRITING ON BLACK BOARD   | 2.86<br>2.82<br>3.28                 | 71.50 %<br>70.50 %<br>82.00 %                       |
| Feedback : SE_MECH_2019-20_SEM-I       For Section : A         Questions       Questions         CLASS ROOM CONTROL AND DISCIPLINE       Provide Comparison of the teacher explain the SUBJECT?         HOW DOSE THE TEACHER EXPLAIN THE SUBJECT?       Provide Communication and Speed of Delivery?         NEATNESS AND CLARITY OF WRITING ON BLACK BOARD       Provide Communication Paper in CLASSROOM?  | 2.86<br>2.82<br>3.28<br>2.93         | 71.50 %<br>70.50 %<br>82.00 %<br>73.25 %<br>73.00 % |
| Feedback : SE_MECH_2019-20_SEM-I       For Section : A         Questions       Class Room CONTROL AND DISCIPLINE         HOW DOSE THE TEACHER EXPLAIN THE SUBJECT?       HOW IS CLARITY OF COMMUNICATION AND SPEED OF DELIVERY?  | 2.86<br>2.82<br>3.28<br>2.93<br>2.92 | 71.50 %<br>70.50 %<br>82.00 %<br>73.25 %            |

Total No Of Students : 30 All Question Average Rating : 3.22 80.43 %

# Staff Name : DESAI SANDHYA SANJAY

Subject : ENGINEERING PHYSICS

Feedback : FE \_REVISED\_SEM\_I\_2019-20

For Section : A

| Questions  | Rating                               | Rating %  |
|--|--------------------------------------|---|
| CLASS ROOM CONTROL AND DISCIPLINE  | 3.68                                 | 92.00 %   |
| HOW DOSE THE TEACHER EXPLAIN THE SUBJECT?  | 3.55                                 | 88.75 %   |
| NEATNESS AND CLARITY OF WRITING ON BLACK BOARD   | 3.44                                 | 86.00 %   |
| WHETHER TEACHER SOLVE OR DISCUSES UNIVERSITY QUESTION PAPER IN CLASSROOM?  | 3.50                                 | 87.50 %   |
| WHETHER THE TEACHER WAS WELL PREPARED FOR THE SUBJECT?   | 3.70                                 | 92.50 %   |
| WHETHER THE TEACHER CONDUCTS LECTURES REGULARLY?   | 3.86                                 | 96.50 %   |
| WHETHER THE TEACHER ENCOURAGES QUESTIONS FROM STUDENT AND PROVIDES<br>SATISFACTORY ANSWER?   | 3.43                                 | 85.75 %   |
| Feedback : FE_2019-20_SEM-I For Section : E  | 16                                   |   |
|  | Rating                               | Rating %  |
| Feedback : FE_2019-20_SEM-I For Section : E  | Rating<br>3.35                       | <b>Rating %</b><br>83.75 %                          |
| Feedback : FE_2019-20_SEM-I For Section : E Questions  | en                                   | 1   |
| Feedback : FE_2019-20_SEM-I     For Section : E       Questions       CLASS ROOM CONTROL AND DISCIPLINE  | 3.35                                 | 83.75 %   |
| Feedback : FE_2019-20_SEM-I       For Section : E         Questions       CLASS ROOM CONTROL AND DISCIPLINE         HOW DOSE THE TEACHER EXPLAIN THE SUBJECT?       Explain the subject is a subject in the subject in the subject is a subject in the subject in the subject is a subject in the subject is a subject in the subject in the subject in the subject is a subject in the subje | 3.35<br>3.40                         | 83.75 %<br>85.00 %                                  |
| Feedback : FE_2019-20_SEM-I       For Section : E         Questions         CLASS ROOM CONTROL AND DISCIPLINE         HOW DOSE THE TEACHER EXPLAIN THE SUBJECT?       HOW IS CLARITY OF COMMUNICATION AND SPEED OF DELIVERY?   | 3.35<br>3.40<br>3.13                 | 83.75 %<br>85.00 %<br>78.25 %                       |
| Feedback : FE_2019-20_SEM-I       For Section : E         Questions       Class Room Control and Discipline         HOW DOSE THE TEACHER EXPLAIN THE SUBJECT?       Image: Clarity of Communication and Speed of Delivery?         NEATNESS AND CLARITY OF WRITING ON BLACK BOARD       Image: Clarity of Writing on Black Board   | 3.35<br>3.40<br>3.13<br>2.54         | 83.75 %<br>85.00 %<br>78.25 %<br>63.50 %            |
| Feedback : FE_2019-20_SEM-I       For Section : E         Questions         CLASS ROOM CONTROL AND DISCIPLINE         HOW DOSE THE TEACHER EXPLAIN THE SUBJECT?       HOW IS CLARITY OF COMMUNICATION AND SPEED OF DELIVERY?         NEATNESS AND CLARITY OF WRITING ON BLACK BOARD       WHETHER TEACHER SOLVE OR DISCUSES UNIVERSITY QUESTION PAPER IN CLASSROOM?  | 3.35<br>3.40<br>3.13<br>2.54<br>3.29 | 83.75 %<br>85.00 %<br>78.25 %<br>63.50 %<br>82.25 % |

All Question Average Rating : 3.35 83.

83.70 %

Staff Name : HALNOR SURESHKUMAR JAYRAM Subject : ENGINEERING CHEMISTRY

Feedback : FE \_REVISED\_SEM\_I\_2019-20

For Section : D

| Questions   | Rating               | Rating %                                 |
|---|----------------------|--|
| CLASS ROOM CONTROL AND DISCIPLINE   | 3.56                 | 89.00 %                                  |
| HOW DOSE THE TEACHER EXPLAIN THE SUBJECT?   | 3.62                 | 90.50 %                                  |
| NEATNESS AND CLARITY OF WRITING ON BLACK BOARD  | 3.50                 | 87.50 %                                  |
| WHETHER TEACHER SOLVE OR DISCUSES UNIVERSITY QUESTION PAPER IN CLASSROOM?   | 3.24                 | 81.00 %                                  |
| WHETHER THE TEACHER WAS WELL PREPARED FOR THE SUBJECT?  | 3.61                 | 90.25 %                                  |
| WHETHER THE TEACHER CONDUCTS LECTURES REGULARLY?  | 3.69                 | 92.25 %                                  |
| WHETHER THE TEACHER ENCOURAGES QUESTIONS FROM STUDENT AND PROVIDES SATISFACTORY ANSWER?   | 3.23                 | 80.75 %                                  |
| Questions   | Rating               | Rating %                                 |
| CLASS ROOM CONTROL AND DISCIPLINE   | 3.75                 | 93.75 %                                  |
| HOW DOSE THE TEACHER EXPLAIN THE SUBJECT?   | 3.64                 |  |
|   |                      | 91.00 %                                  |
| HOW IS CLARITY OF COMMUNICATION AND SPEED OF DELIVERY?  | 3.75                 | 91.00 %<br>93.75 %                       |
|   | 3.75<br>3.89         | 2007/02/2007                             |
| NEATNESS AND CLARITY OF WRITING ON BLACK BOARD  | 0,000                | 93.75 %<br>97.25 %                       |
| NEATNESS AND CLARITY OF WRITING ON BLACK BOARD<br>WHETHER TEACHER SOLVE OR DISCUSES UNIVERSITY QUESTION PAPER IN CLASSROOM?   | 3.89                 | 93.75 %<br>97.25 %<br>85.75 %            |
| HOW IS CLARITY OF COMMUNICATION AND SPEED OF DELIVERY?<br>NEATNESS AND CLARITY OF WRITING ON BLACK BOARD<br>WHETHER TEACHER SOLVE OR DISCUSES UNIVERSITY QUESTION PAPER IN CLASSROOM?<br>WHETHER THE TEACHER WAS WELL PREPARED FOR THE SUBJECT?<br>WHETHER THE TEACHER CONDUCTS LECTURES REGULARLY? | 3.89<br>3.43         | 93.75 %                                  |
| NEATNESS AND CLARITY OF WRITING ON BLACK BOARD<br>WHETHER TEACHER SOLVE OR DISCUSES UNIVERSITY QUESTION PAPER IN CLASSROOM?<br>WHETHER THE TEACHER WAS WELL PREPARED FOR THE SUBJECT?   | 3.89<br>3.43<br>3.82 | 93.75 %<br>97.25 %<br>85.75 %<br>95.50 % |

Total No Of Students : 30

All Question Average Rating : 3.56 89.12 %

Staff Name : HAJARE CHANDU TUKARAM

Subject : ENGINEERING CHEMISTRY For Section : F

Feedback : FE\_2019-20\_SEM-I

Rating Rating % Questions 3.29 82.25 % CLASS ROOM CONTROL AND DISCIPLINE 3.41 85.25 % HOW DOSE THE TEACHER EXPLAIN THE SUBJECT? 3.05 76.25 % HOW IS CLARITY OF COMMUNICATION AND SPEED OF DELIVERY? 2.90 72.50 % NEATNESS AND CLARITY OF WRITING ON BLACK BOARD 81.75 % WHETHER TEACHER SOLVE OR DISCUSES UNIVERSITY QUESTION PAPER IN CLASSROOM? 3.27 3.27 81.75 % WHETHER THE TEACHER WAS WELL PREPARED FOR THE SUBJECT? 3.33 83.25 % WHETHER THE TEACHER CONDUCTS LECTURES REGULARLY? 3.26 81.50 % WHETHER THE TEACHER ENCOURAGES QUESTIONS FROM STUDENT AND PROVIDES SATISFACTORY ANSWER?

Total No Of Students : 16

# All Question Average Rating :

80.56 %

Staff Name : KANDAKE RAHUL ASHOK

Subject : SYSTEM IN MECHANICAL ENGG

3.22

Feedback : FE\_2019-20\_SEM-I

For Section : B

| Questions  | Rating | Rating % |
|--|--------|----------|
| CLASS ROOM CONTROL AND DISCIPLINE                      | 3.82   | 95.50 %  |
| HOW DOSE THE TEACHER EXPLAIN THE SUBJECT?              | 3.71   | 92.75 %  |
| HOW IS CLARITY OF COMMUNICATION AND SPEED OF DELIVERY? | 3.71   | 92.75 %  |
| NEATNESS AND CLARITY OF WRITING ON BLACK BOARD         | 3.78   | 94.50 %  |



| WHETHER TEACHER SOLVE OR DISCUSES UNIVERSITY QUESTION PAPER IN CLASSROOM?   | 3.50           | 87.50 %  |
|---|----------------|----------|
| WHETHER THE TEACHER WAS WELL PREPARED FOR THE SUBJECT?  | 3.61           | 90.25 %  |
| WHETHER THE TEACHER CONDUCTS LECTURES REGULARLY?  | 3.60           | 90.00 %  |
| WHETHER THE TEACHER ENCOURAGES QUESTIONS FROM STUDENT AND PROVIDES SATISFACTORY ANSWER?                                     | 3.33           | 83.25 %  |
| Feedback : BE_MECH_2019-20_SEM-I For Section : A Questions  | Rating         | Rating % |
| CLASS ROOM CONTROL AND DISCIPLINE   | 4.00           | 100.00 % |
| HOW DOSE THE TEACHER EXPLAIN THE SUBJECT?   | 4.00           | 100.00 % |
|   | 3.75           | 93.75 %  |
| HOW IS CLARITY OF COMMUNICATION AND SPEED OF DELIVERY?  | 5.15           |          |
| HOW IS CLARITY OF COMMUNICATION AND SPEED OF DELIVERY?<br>NEATNESS AND CLARITY OF WRITING ON BLACK BOARD                    | 4.00           | 100.00 % |
| NEATNESS AND CLARITY OF WRITING ON BLACK BOARD  | (21/2) () (24) | 100.00 % |
|   | 4.00           | 100.00 % |
| NEATNESS AND CLARITY OF WRITING ON BLACK BOARD<br>WHETHER TEACHER SOLVE OR DISCUSES UNIVERSITY QUESTION PAPER IN CLASSROOM? | 4.00<br>4.00   |          |

All Question Average Rating : 3.79

94.63 %

Staff Name : MANE ARCHANA RAJENDRA Feedback : TE\_ETC\_2019-20\_SEM-I

Subject : DIGITAL COMMUNICATION For Section : A

| Questions   | Rating | Rating % |
|---|--------|----------|
| CLASS ROOM CONTROL AND DISCIPLINE   | 3.50   | 87.50 %  |
| HOW DOSE THE TEACHER EXPLAIN THE SUBJECT?   | 3.50   | 87.50 %  |
| HOW IS CLARITY OF COMMUNICATION AND SPEED OF DELIVERY?                                  | 3.00   | 75.00 %  |
| NEATNESS AND CLARITY OF WRITING ON BLACK BOARD  | 3.00   | 75.00 %  |
| WHETHER TEACHER SOLVE OR DISCUSES UNIVERSITY QUESTION PAPER IN CLASSROOM?               | 3.50   | 87.50 %  |
| WHETHER THE TEACHER WAS WELL PREPARED FOR THE SUBJECT?                                  | 3.50   | 87.50 %  |
| WHETHER THE TEACHER CONDUCTS LECTURES REGULARLY?  | 4.00   | 100.00 % |
| WHETHER THE TEACHER ENCOURAGES QUESTIONS FROM STUDENT AND PROVIDES SATISFACTORY ANSWER? | 3.00   | 75.00 %  |

Total No Of Students : 2

All Question Average Rating : 3.38

84.38 %

# Staff Name : GHORPADE DATTATRAY SOPAN

Feedback : BE\_MECH\_2019-20\_SEM-I

Subject : CAD CAM AND AUTOMATION For Section : A

| Questions   | Rating | Rating % |
|---|--------|----------|
| CLASS ROOM CONTROL AND DISCIPLINE   | 4.00   | 100.00 % |
| HOW DOSE THE TEACHER EXPLAIN THE SUBJECT?   | 4.00   | 100.00 % |
| HOW IS CLARITY OF COMMUNICATION AND SPEED OF DELIVERY?                                  | 4.00   | 100.00 % |
| NEATNESS AND CLARITY OF WRITING ON BLACK BOARD  | 4.00   | 100.00 % |
| WHETHER TEACHER SOLVE OR DISCUSES UNIVERSITY QUESTION PAPER IN CLASSROOM?               | 3.50   | 87.50 %  |
| WHETHER THE TEACHER WAS WELL PREPARED FOR THE SUBJECT?                                  | 4.00   | 100.00 % |
| WHETHER THE TEACHER CONDUCTS LECTURES REGULARLY?  | 4.00   | 100.00 % |
| WHETHER THE TEACHER ENCOURAGES QUESTIONS FROM STUDENT AND PROVIDES SATISFACTORY ANSWER? | 4.00   | 100.00 % |

Total No Of Students : 4

# All Question Average Rating : 3.94

Subject : ECM

98.44 %

Staff Name : GODGE RENUKA AMIT



| Questions   | Rating | Rating % |
|---|--------|----------|
| CLASS ROOM CONTROL AND DISCIPLINE   | 3.63   | 90.75 %  |
| HOW DOSE THE TEACHER EXPLAIN THE SUBJECT?   | 3.63   | 90.75 %  |
| HOW IS CLARITY OF COMMUNICATION AND SPEED OF DELIVERY?                                  | 3.29   | 82.25 %  |
| NEATNESS AND CLARITY OF WRITING ON BLACK BOARD  | 3.39   | 84.75 %  |
| WHETHER TEACHER SOLVE OR DISCUSES UNIVERSITY QUESTION PAPER IN CLASSROOM?               | 3.54   | 88.50 %  |
| WHETHER THE TEACHER WAS WELL PREPARED FOR THE SUBJECT?                                  | 3.50   | 87.50 %  |
| WHETHER THE TEACHER CONDUCTS LECTURES REGULARLY?  | 3.76   | 94.00 %  |
| WHETHER THE TEACHER ENCOURAGES QUESTIONS FROM STUDENT AND PROVIDES SATISFACTORY ANSWER? | 3.32   | 83.00 %  |

# Subject : COMPUTER NETWORKS

Feedback : BE\_ETC\_2019-20\_SEM-I

Staff Name : GHOLAP SWATI BALASAHEB

For Section : A

All Question Average Rating : 3.51

| Questions   | Rating | Rating % |
|---|--------|----------|
| CLASS ROOM CONTROL AND DISCIPLINE   | 2.63   | 65.75 %  |
| HOW DOSE THE TEACHER EXPLAIN THE SUBJECT?   | 2.10   | 52.50 %  |
| HOW IS CLARITY OF COMMUNICATION AND SPEED OF DELIVERY?                                  | 2.13   | 53.25 %  |
| NEATNESS AND CLARITY OF WRITING ON BLACK BOARD  | 2.44   | 61.00 %  |
| WHETHER TEACHER SOLVE OR DISCUSES UNIVERSITY QUESTION PAPER IN CLASSROOM?               | 2.67   | 66.75 %  |
| WHETHER THE TEACHER WAS WELL PREPARED FOR THE SUBJECT?                                  | 2.20   | 55.00 %  |
| WHETHER THE TEACHER CONDUCTS LECTURES REGULARLY?  | 3.13   | 78.25 %  |
| WHETHER THE TEACHER ENCOURAGES QUESTIONS FROM STUDENT AND PROVIDES SATISFACTORY ANSWER? | 2.00   | 50.00 %  |

Total No Of Students : 8

All Question Average Rating : 2.41

60.31 %

87.69 %

Staff Name : AHER AMRUT SAHEBRAO

## Feedback : TE\_MECH\_2019-20\_SEM-I

#### Subject : DESIGN OF MACHINE ELEMENTS I For Section : A

| Questions   | Rating | Rating % |
|---|--------|----------|
| CLASS ROOM CONTROL AND DISCIPLINE   | 3.56   | 89.00 %  |
| HOW DOSE THE TEACHER EXPLAIN THE SUBJECT?   | 3.45   | 86.25 %  |
| HOW IS CLARITY OF COMMUNICATION AND SPEED OF DELIVERY?                                  | 3.35   | 83.75 %  |
| NEATNESS AND CLARITY OF WRITING ON BLACK BOARD  | 3.29   | 82.25 %  |
| WHETHER TEACHER SOLVE OR DISCUSES UNIVERSITY QUESTION PAPER IN CLASSROOM?               | 3.30   | 82.50 %  |
| WHETHER THE TEACHER WAS WELL PREPARED FOR THE SUBJECT?                                  | 3.42   | 85.50 %  |
| WHETHER THE TEACHER CONDUCTS LECTURES REGULARLY?  | 3.67   | 91.75 %  |
| WHETHER THE TEACHER ENCOURAGES QUESTIONS FROM STUDENT AND PROVIDES SATISFACTORY ANSWER? | 3.42   | 85.50 %  |

Total No Of Students : 25

#### Staff Name : DHAWALE ANIL RAMDAS

## Feedback : FE \_REVISED\_SEM\_I\_2019-20

Subject : ENGINEERING PHYSICS

For Section : C

All Question Average Rating : 3.43

| Questions                                      | Rating | Rating % |
|--|--------|----------|
| CLASS ROOM CONTROL AND DISCIPLINE              | 2.96   | 74.00 %  |
| HOW DOSE THE TEACHER EXPLAIN THE SUBJECT?      | 2.63   | 65.75 %  |
| NEATNESS AND CLARITY OF WRITING ON BLACK BOARD | 2.48   | 62.00 %  |



ACAD-R-14 Rev-00 Date-15/06/2017

85.81 %

| WHETHER TEACHER SOLVE OR DISCUSES UNIVERSITY QUESTION PAPER IN CLASSROOM?                  | 2.30 | 57.50 % |
|--|------|---------|
| WHETHER THE TEACHER WAS WELL PREPARED FOR THE SUBJECT?                                     | 2.62 | 65.50 % |
| WHETHER THE TEACHER CONDUCTS LECTURES REGULARLY?   | 3.61 | 90.25 % |
| WHETHER THE TEACHER ENCOURAGES QUESTIONS FROM STUDENT AND PROVIDES<br>SATISFACTORY ANSWER? | 2.83 | 70.75 % |

All Question Average Rating : 2.78

69.39 %

90.55 %

Staff Name : BORA TUSHAR ASHOK

Subject : SYSTEM IN MECHANICAL ENGG For Section : F

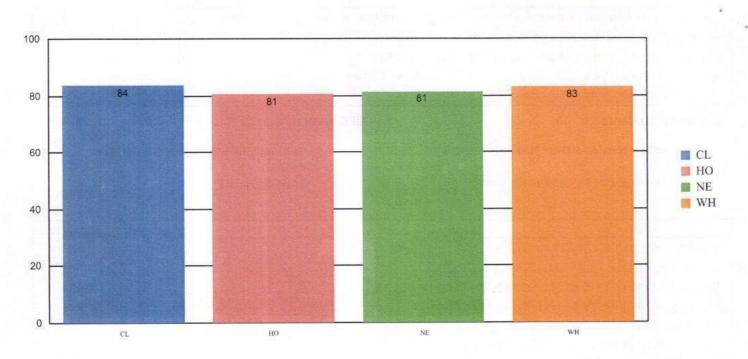
Feedback : FE\_2019-20\_SEM-I

| Questions  | Rating                               | Rating %  |
|--|--------------------------------------|---|
| CLASS ROOM CONTROL AND DISCIPLINE  | 3.62                                 | 90.50 %   |
| HOW DOSE THE TEACHER EXPLAIN THE SUBJECT?  | 3.64                                 | 91.00 %   |
| HOW IS CLARITY OF COMMUNICATION AND SPEED OF DELIVERY?   | : 3.20                               | 80.00 %   |
| NEATNESS AND CLARITY OF WRITING ON BLACK BOARD   | 3.55                                 | 88.75 %   |
| WHETHER TEACHER SOLVE OR DISCUSES UNIVERSITY QUESTION PAPER IN CLASSROOM?  | 3.59                                 | 89.75 %   |
| WHETHER THE TEACHER WAS WELL PREPARED FOR THE SUBJECT?   | 3.32                                 | 83.00 %   |
| WHETHER THE TEACHER CONDUCTS LECTURES REGULARLY?   | 3.43                                 | 85.75 %   |
| WHETHER THE TEACHER ENCOURAGES QUESTIONS FROM STUDENT AND PROVIDES SATISFACTORY ANSWER?  | 3.70                                 | 92.50 %   |
| Feedback : TE_MECH_2019-20_SEM-I For Section : B   | 的研究会选择                               | antaki bili   |
| Feedback : TE_MECH_2019-20_SEM-I For Section : B Questions   | Rating                               | Rating %  |
|  | Rating<br>3.52                       | Rating %  |
| Questions  |                                      |   |
| Questions<br>CLASS ROOM CONTROL AND DISCIPLINE   | 3.52                                 | 88.00 %   |
| Questions<br>CLASS ROOM CONTROL AND DISCIPLINE<br>HOW DOSE THE TEACHER EXPLAIN THE SUBJECT?  | 3.52<br>3.67                         | 88.00 %<br>91.75 %                                  |
| Questions<br>CLASS ROOM CONTROL AND DISCIPLINE<br>HOW DOSE THE TEACHER EXPLAIN THE SUBJECT?<br>HOW IS CLARITY OF COMMUNICATION AND SPEED OF DELIVERY?  | 3.52<br>3.67<br>3.79                 | 88.00 %<br>91.75 %<br>94.75 %                       |
| Questions<br>CLASS ROOM CONTROL AND DISCIPLINE<br>HOW DOSE THE TEACHER EXPLAIN THE SUBJECT?<br>HOW IS CLARITY OF COMMUNICATION AND SPEED OF DELIVERY?<br>NEATNESS AND CLARITY OF WRITING ON BLACK BOARD<br>WHETHER TEACHER SOLVE OR DISCUSES UNIVERSITY QUESTION PAPER IN CLASSROOM? | 3.52<br>3.67<br>3.79<br>3.64         | 88.00 %<br>91.75 %<br>94.75 %<br>91.00 %            |
| Questions<br>CLASS ROOM CONTROL AND DISCIPLINE<br>HOW DOSE THE TEACHER EXPLAIN THE SUBJECT?<br>HOW IS CLARITY OF COMMUNICATION AND SPEED OF DELIVERY?<br>NEATNESS AND CLARITY OF WRITING ON BLACK BOARD  | 3.52<br>3.67<br>3.79<br>3.64<br>3.77 | 88.00 %<br>91.75 %<br>94.75 %<br>91.00 %<br>94.25 % |

Total No Of Students : 25

All Question Average Rating : 3.62

Principal Dr Vithalrao Vikhe Petil College of Engineering Ahmednager



Teachers sign pal Dr. Vithairao Vikhe Patil College of Engineering Ahmednagar

Dr. Vithalrao Vikhe Patil Foundation Vadgaon Gupta (Vilad Ghat), Ahmednagar

(ALTA

HOD Sign

# R. VITHALRAON COLLEGE OF

O MIDC, VILAD GHAT, AHMEDNAGAR - 414111

# **Staff Wise Feedback**

Feedback for the year : 2020-2021 Branch : FIRST YR Year : 1ST YR

## Staff Name : BHALERAO AARTI UMESH

Feedback : FE FEEDBACK

#### Subject : ENGINEERING MECHANICS

For Section : B

| Questions   | Rating | Rating % |
|---|--------|----------|
| CLASS ROOM CONTROL AND DISCIPLINE   | 3.08   | 77.00 %  |
| HOW DOSE THE TEACHER EXPLAIN THE SUBJECT?   | 3.00   | 75.00 %  |
| HOW IS CLARITY OF COMMUNICATION AND SPEED OF DELIVERY?                                  | 2.95   | 73.75 %  |
| NEATNESS AND CLARITY OF WRITING ON BLACK BOARD  | 3.03   | 75.75 %  |
| WHETHER TEACHER SOLVE OR DISCUSES UNIVERSITY QUESTION PAPER IN CLASSROOM?               | 2.58   | 64.50 %  |
| WHETHER THE TEACHER WAS WELL PREPARED FOR THE SUBJECT?                                  | 3.15   | 78.75 %  |
| WHETHER THE TEACHER CONDUCTS LECTURES REGULARLY?  | 3.68   | 92.00 %  |
| WHETHER THE TEACHER ENCOURAGES QUESTIONS FROM STUDENT AND PROVIDES SATISFACTORY ANSWER? | 3.22   | 80.50 %  |

Total No Of Students : 30

All Question Average Rating :

77.16 %

3.09

3.31

#### Staff Name : RASAL PRASAD PRAMOD

Subject : SYSTEM IN MECHANICAL ENGG For Section : A

#### Feedback : FE FEEDBACK

| Questions   | Rating | Rating % |
|---|--------|----------|
| CLASS ROOM CONTROL AND DISCIPLINE   | 3.32   | 83.00 %  |
| HOW DOSE THE TEACHER EXPLAIN THE SUBJECT?   | 3.31   | 82.75 %  |
| HOW IS CLARITY OF COMMUNICATION AND SPEED OF DELIVERY?                                  | 2.98   | 74.50 %  |
| NEATNESS AND CLARITY OF WRITING ON BLACK BOARD  | 3.25   | 81.25 %  |
| WHETHER TEACHER SOLVE OR DISCUSES UNIVERSITY QUESTION PAPER IN CLASSROOM?               | 3.30   | 82.50 %  |
| WHETHER THE TEACHER WAS WELL PREPARED FOR THE SUBJECT?                                  | 3.39   | 84.75 %  |
| WHETHER THE TEACHER CONDUCTS LECTURES REGULARLY?  | 3.58   | 89.50 %  |
| WHETHER THE TEACHER ENCOURAGES QUESTIONS FROM STUDENT AND PROVIDES SATISFACTORY ANSWER? | 3.32   | 83.00 %  |

Total No Of Students : 27

All Question Average Rating :

82.66 %

Subject : SYSTEM IN MECHANICAL ENGG For Section : B

Feedback : FE FEEDBACK

Staff Name : TAMBE SUPRIYA RAVINDRA

Questions Rating Rating % CLASS ROOM CONTROL AND DISCIPLINE 3.16 79.00 % HOW DOSE THE TEACHER EXPLAIN THE SUBJECT? 3.03 75.75 % HOW IS CLARITY OF COMMUNICATION AND SPEED OF DELIVERY? 3.10 77.50 % NEATNESS AND CLARITY OF WRITING ON BLACK BOARD 81.25 % 3 25 WHETHER TEACHER SOLVE OR DISCUSES UNIVERSITY QUESTION PAPER IN CLASSROOM? 2.58 64.50 % WHETHER THE TEACHER WAS WELL PREPARED FOR THE SUBJECT? 3.15 78.75 % WHETHER THE TEACHER CONDUCTS LECTURES REGULARLY? 92.00 % 3.68 WHETHER THE TEACHER ENCOURAGES QUESTIONS FROM STUDENT AND PROVIDES 2.89 72.25 % SATISFACTORY ANSWER?

Total No Of Students : 30



# All Question Average Rating : 3.11

and the second second second second

77.63 %

#### Staff Name : KADAM KAVERI SOMNATH

#### Feedback : FE FEEDBACK

Subject : SYSTEM IN MECHANICAL ENGG For Section : C

| Questions   | Rating | Rating % |
|---|--------|----------|
| CLASS ROOM CONTROL AND DISCIPLINE   | 3.47   | 86.75 %  |
| HOW DOSE THE TEACHER EXPLAIN THE SUBJECT?   | 3.42   | 85.50 %  |
| HOW IS CLARITY OF COMMUNICATION AND SPEED OF DELIVERY?                                  | 3.16   | 79.00 %  |
| NEATNESS AND CLARITY OF WRITING ON BLACK BOARD  | 3.41   | 85.25 %  |
| WHETHER TEACHER SOLVE OR DISCUSES UNIVERSITY QUESTION PAPER IN CLASSROOM?               | 3.12   | 78.00 %  |
| WHETHER THE TEACHER WAS WELL PREPARED FOR THE SUBJECT?                                  | 3.43   | 85.75 %  |
| WHETHER THE TEACHER CONDUCTS LECTURES REGULARLY?  | 3.42   | 85.50 %  |
| WHETHER THE TEACHER ENCOURAGES QUESTIONS FROM STUDENT AND PROVIDES SATISFACTORY ANSWER? | 3.25   | 81.25 %  |

Total No Of Students : 34

# All Question Average Rating : 3.34

83.38 %

#### Staff Name : DESHPANDE NILKANTH MUKUND

#### Subject : BASIC ELECTRONICS ENGINEERING For Section : B

Feedback : FE FEEDBACK

| Questions   | Rating  | Rating %       |
|---|---------|----------------|
| CLASS ROOM CONTROL AND DISCIPLINE   | 2.71    | 67.75 %        |
| HOW DOSE THE TEACHER EXPLAIN THE SUBJECT?   | 2.45    | 61.25 %        |
| HOW IS CLARITY OF COMMUNICATION AND SPEED OF DELIVERY?                                  | 2.38    | 59.50 %        |
| NEATNESS AND CLARITY OF WRITING ON BLACK BOARD  | 2.49    | 62.25 %        |
| WHETHER TEACHER SOLVE OR DISCUSES UNIVERSITY QUESTION PAPER IN CLASSROOM?               | 2.27    | 56.75 %        |
| WHETHER THE TEACHER WAS WELL PREPARED FOR THE SUBJECT?                                  | 2.68    | 67.00 %        |
| WHETHER THE TEACHER CONDUCTS LECTURES REGULARLY?  | 3.53    | 88.25 %        |
| WHETHER THE TEACHER ENCOURAGES QUESTIONS FROM STUDENT AND PROVIDES SATISFACTORY ANSWER? | 2.47    | 61.75 %        |
|   | 250.046 | Sector Manager |

Total No Of Students : 30

All Question Average Rating : 2.62

65.56 %

#### Staff Name : MARKAD SATISH ASHOKRAO

### Subject : BASIC ELECTRICAL ENGINEERING For Section : A

Feedback : FE FEEDBACK

| Questions   | Rating | Rating % |
|---|--------|----------|
| CLASS ROOM CONTROL AND DISCIPLINE   | 3.52   | 88.00 %  |
| HOW DOSE THE TEACHER EXPLAIN THE SUBJECT?   | 3.34   | 83.50 %  |
| HOW IS CLARITY OF COMMUNICATION AND SPEED OF DELIVERY?                                  | 2.98   | 74.50 %  |
| NEATNESS AND CLARITY OF WRITING ON BLACK BOARD  | 3.43   | 85.75 %  |
| WHETHER TEACHER SOLVE OR DISCUSES UNIVERSITY QUESTION PAPER IN CLASSROOM?               | 3.52   | 88.00 %  |
| WHETHER THE TEACHER WAS WELL PREPARED FOR THE SUBJECT?                                  | 3.36   | 84.00 %  |
| WHETHER THE TEACHER CONDUCTS LECTURES REGULARLY?  | 3.45   | 86.25 %  |
| WHETHER THE TEACHER ENCOURAGES QUESTIONS FROM STUDENT AND PROVIDES SATISFACTORY ANSWER? | 3.29   | 82.25 %  |

#### Total No Of Students : 27

All Question Average Rating : 3.36

84.03 %

Staff Name : SHIRSATH GANESH KAILASH

#### Feedback : FE FEEDBACK

ENGINEERING For Section : C

Subject : BASIC ELECTRICAL

Questions



| CLASS ROOM CONTROL AND DISCIPLINE   | 2.97 | 74.25 % |
|---|------|---------|
| HOW DOSE THE TEACHER EXPLAIN THE SUBJECT?   | 2.92 | 73.00 % |
| HOW IS CLARITY OF COMMUNICATION AND SPEED OF DELIVERY?                                  | 3.02 | 75.50 % |
| NEATNESS AND CLARITY OF WRITING ON BLACK BOARD  | 3.03 | 75.75 % |
| WHETHER TEACHER SOLVE OR DISCUSES UNIVERSITY QUESTION PAPER IN CLASSROOM?               | 2.85 | 71.25 % |
| WHETHER THE TEACHER WAS WELL PREPARED FOR THE SUBJECT?                                  | 3.09 | 77.25 % |
| WHETHER THE TEACHER CONDUCTS LECTURES REGULARLY?  | 3.17 | 79.25 % |
| WHETHER THE TEACHER ENCOURAGES QUESTIONS FROM STUDENT AND PROVIDES SATISFACTORY ANSWER? | 3.06 | 76.50 % |

#### All Question Average Rating : 3.01

75.34 %

#### Staff Name : KALE MANGAL NIVRUTTI

#### Feedback : FE FEEDBACK

#### Ouestions Rating Rating % 3.54 CLASS ROOM CONTROL AND DISCIPLINE 88.50 % 3.52 88.00 % HOW DOSE THE TEACHER EXPLAIN THE SUBJECT? HOW IS CLARITY OF COMMUNICATION AND SPEED OF DELIVERY? 3.50 87.50 % 3.43 85.75 % NEATNESS AND CLARITY OF WRITING ON BLACK BOARD WHETHER TEACHER SOLVE OR DISCUSES UNIVERSITY QUESTION PAPER IN CLASSROOM? 3.56 89.00 % WHETHER THE TEACHER WAS WELL PREPARED FOR THE SUBJECT? 3.57 89.25 % 3.57 89.25 % WHETHER THE TEACHER CONDUCTS LECTURES REGULARLY? WHETHER THE TEACHER ENCOURAGES OUESTIONS FROM STUDENT AND PROVIDES 3.46 86.50 % SATISFACTORY ANSWER?

Total No Of Students : 27

#### All Question Average Rating : 3.52

87.97 %

Staff Name : RAUT RAHUL GANPAT

#### Subject : PROGRAMMING AND PROBLEM SOLVING For Section : C

Subject : PROGRAMMING AND

PROBLEM SOLVING

For Section : A

Feedback : FE FEEDBACK

Rating Questions Rating % CLASS ROOM CONTROL AND DISCIPLINE 3.39 84.75 % HOW DOSE THE TEACHER EXPLAIN THE SUBJECT? 3.36 84.00 % HOW IS CLARITY OF COMMUNICATION AND SPEED OF DELIVERY? 3.39 84.75 % 3.12 78.00 % NEATNESS AND CLARITY OF WRITING ON BLACK BOARD WHETHER TEACHER SOLVE OR DISCUSES UNIVERSITY QUESTION PAPER IN CLASSROOM? 3 32 83.00 % 3.40 WHETHER THE TEACHER WAS WELL PREPARED FOR THE SUBJECT? 85.00 % 3.56 89.00 % WHETHER THE TEACHER CONDUCTS LECTURES REGULARLY? WHETHER THE TEACHER ENCOURAGES QUESTIONS FROM STUDENT AND PROVIDES 3.28 82.00 % SATISFACTORY ANSWER? Total No Of Students : 34 All Question Average Rating : 3.35

# Staff Name : JAGTAP POONAM MAHADEV

83.81 %

# Feedback : FE FEEDBACK

Subject : ENGG MATHEMATICS-I For Section : A

| Questions   | Rating | Rating % |
|---|--------|----------|
| CLASS ROOM CONTROL AND DISCIPLINE   | 3.69   | 92.25 %  |
| HOW DOSE THE TEACHER EXPLAIN THE SUBJECT?                                 | 3.55   | 88.75 %  |
| HOW IS CLARITY OF COMMUNICATION AND SPEED OF DELIVERY?                    | 3.69   | 92.25 %  |
| NEATNESS AND CLARITY OF WRITING ON BLACK BOARD                            | 3.46   | 86.50 %  |
| WHETHER TEACHER SOLVE OR DISCUSES UNIVERSITY QUESTION PAPER IN CLASSROOM? | 3.48   | 87.00 %  |
|   |        |          |



| WHETHER THE TEACHER WAS WELL PREPARED FOR THE SUBJECT?                                  | 3.54   | 88.50 %  |
|---|--------|----------|
| WHETHER THE TEACHER CONDUCTS LECTURES REGULARLY?  | 3.55   | 88.75 %  |
| WHETHER THE TEACHER ENCOURAGES QUESTIONS FROM STUDENT AND PROVIDES SATISFACTORY ANSWER? | 3.68   | 92.00 %  |
| Feedback : FE FEEDBACK For Section : B  |        |          |
| Questions   | Rating | Rating % |
| CLASS ROOM CONTROL AND DISCIPLINE   | 3.10   | 77.50 %  |
| HOW DOSE THE TEACHER EXPLAIN THE SUBJECT?   | 2.90   | 72.50 %  |
| HOW IS CLARITY OF COMMUNICATION AND SPEED OF DELIVERY?                                  | 3.10   | 77.50 %  |
| NEATNESS AND CLARITY OF WRITING ON BLACK BOARD  | 2.69   | 67.25 %  |
| WHETHER TEACHER SOLVE OR DISCUSES UNIVERSITY QUESTION PAPER IN CLASSROOM?               | 2.76   | 69.00 %  |
| WHETHER THE TEACHER WAS WELL PREPARED FOR THE SUBJECT?                                  | 3.12   | 78.00 %  |
| WHETHER THE TEACHER CONDUCTS LECTURES REGULARLY?  | 3.85   | 96.25 %  |
| WHETHER THE TEACHER ENCOURAGES QUESTIONS FROM STUDENT AND PROVIDES SATISFACTORY ANSWER? | 3.23   | 80.75 %  |
| Feedback : FE FEEDBACK For Section : C  |        |          |
| Questions   | Rating | Rating % |
| CLASS ROOM CONTROL AND DISCIPLINE   | 3.31   | 82.75 %  |
| HOW DOSE THE TEACHER EXPLAIN THE SUBJECT?   | 3.18   | 79.50 %  |
| HOW IS CLARITY OF COMMUNICATION AND SPEED OF DELIVERY?                                  | 3.29   | 82.25 %  |
| NEATNESS AND CLARITY OF WRITING ON BLACK BOARD  | 3.21   | 80.25 %  |
| WHETHER TEACHER SOLVE OR DISCUSES UNIVERSITY QUESTION PAPER IN CLASSROOM?               | 3.03   | 75.75 %  |
| WHETHER THE TEACHER WAS WELL PREPARED FOR THE SUBJECT?                                  | 3.11   | 77.75 %  |
| WHETHER THE TEACHER CONDUCTS LECTURES REGULARLY?  | 3.50   | 87.50 %  |
| WHETHER THE TEACHER ENCOURAGES QUESTIONS FROM STUDENT AND PROVIDES                      | 2.97   | 74.25 %  |
| SATISFACTORY ANSWER?  |        |          |

Staff Name : DESAI SANDHYA SANJAY

Feedback : FE FEEDBACK

Subject : ENGINEERING PHYSICS

For Section : A

82.28 %

#### Rating Questions Rating % 3.89 97.25 % CLASS ROOM CONTROL AND DISCIPLINE 3.72 93.00 % HOW DOSE THE TEACHER EXPLAIN THE SUBJECT? 3.85 96.25 % HOW IS CLARITY OF COMMUNICATION AND SPEED OF DELIVERY? 3.61 90.25 % NEATNESS AND CLARITY OF WRITING ON BLACK BOARD WHETHER TEACHER SOLVE OR DISCUSES UNIVERSITY QUESTION PAPER IN CLASSROOM? 3.74 93.50 % WHETHER THE TEACHER WAS WELL PREPARED FOR THE SUBJECT? 3.68 92.00 % 92.00 % WHETHER THE TEACHER CONDUCTS LECTURES REGULARLY? 3.68 3.79 94.75 % WHETHER THE TEACHER ENCOURAGES QUESTIONS FROM STUDENT AND PROVIDES SATISFACTORY ANSWER? Feedback : FE FEEDBACK For Section : C Questions Rating Rating % 91.00 % CLASS ROOM CONTROL AND DISCIPLINE 3.64 HOW DOSE THE TEACHER EXPLAIN THE SUBJECT? 3.75 93.75 % 3.70 92.50 % HOW IS CLARITY OF COMMUNICATION AND SPEED OF DELIVERY? NEATNESS AND CLARITY OF WRITING ON BLACK BOARD 3.65 91.25 % 3.53 88.25 % WHETHER TEACHER SOLVE OR DISCUSES UNIVERSITY QUESTION PAPER IN CLASSROOM? 3.49 87.25 % WHETHER THE TEACHER WAS WELL PREPARED FOR THE SUBJECT?



21-a <sup>p</sup>rincipal Wao Vikhe Patil

| WHETHER THE TEACHER CONDUCTS LECTURES REGULARLY?  | 3.67 | 91.75 % |
|---|------|---------|
| WHETHER THE TEACHER ENCOURAGES QUESTIONS FROM STUDENT AND PROVIDES SATISFACTORY ANSWER? | 3.61 | 90.25 % |

## All Question Average Rating : 3.69

92.19 %

# Staff Name : HALNOR SURESHKUMAR JAYRAM

Feedback : FE FEEDBACK

## Subject : ENGINEERING CHEMISTRY For Section : A

Ouestions Rating Rating % 3.11 77.75 % CLASS ROOM CONTROL AND DISCIPLINE 3.10 77.50 % HOW DOSE THE TEACHER EXPLAIN THE SUBJECT? 3 25 81.25 % HOW IS CLARITY OF COMMUNICATION AND SPEED OF DELIVERY? 3.14 78 50 % NEATNESS AND CLARITY OF WRITING ON BLACK BOARD 78.75 % WHETHER TEACHER SOLVE OR DISCUSES UNIVERSITY QUESTION PAPER IN CLASSROOM? 3.15 3.11 77.75 % WHETHER THE TEACHER WAS WELL PREPARED FOR THE SUBJECT? WHETHER THE TEACHER CONDUCTS LECTURES REGULARLY? 3.30 82.50 % WHETHER THE TEACHER ENCOURAGES QUESTIONS FROM STUDENT AND PROVIDES 3.11 77.75 % SATISFACTORY ANSWER? Feedback : FE FEEDBACK For Section : B Questions Rating Rating % CLASS ROOM CONTROL AND DISCIPLINE 3.87 96.75 % 96.75 % HOW DOSE THE TEACHER EXPLAIN THE SUBJECT? 3.87 HOW IS CLARITY OF COMMUNICATION AND SPEED OF DELIVERY? 3.95 98.75 % NEATNESS AND CLARITY OF WRITING ON BLACK BOARD 3 89 97 25 % 3.64 91.00 % WHETHER TEACHER SOLVE OR DISCUSES UNIVERSITY OUESTION PAPER IN CLASSROOM? 99.25 % WHETHER THE TEACHER WAS WELL PREPARED FOR THE SUBJECT? 3.97 WHETHER THE TEACHER CONDUCTS LECTURES REGULARLY? 3.94 98.50 % WHETHER THE TEACHER ENCOURAGES OUESTIONS FROM STUDENT AND PROVIDES 3.95 98.75 % SATISFACTORY ANSWER?

Total No Of Students : 30

# All Question Average Rating :

88.05 %

## Staff Name : HAKE SANDEEP LAXMAN Feedback : FE FEEDBACK

Subject : ENGINEERING MECHANICS For Section : B

3.52

Rating Ouestions Rating % CLASS ROOM CONTROL AND DISCIPLINE 3.34 83.50 % HOW DOSE THE TEACHER EXPLAIN THE SUBJECT? 3.10 77.50 % HOW IS CLARITY OF COMMUNICATION AND SPEED OF DELIVERY? 3.28 82.00 % NEATNESS AND CLARITY OF WRITING ON BLACK BOARD 3.28 82.00 % 68.25 % WHETHER TEACHER SOLVE OR DISCUSES UNIVERSITY QUESTION PAPER IN CLASSROOM? 2.73 WHETHER THE TEACHER WAS WELL PREPARED FOR THE SUBJECT? 3.35 83.75 % WHETHER THE TEACHER CONDUCTS LECTURES REGULARLY? 3.76 94.00 % WHETHER THE TEACHER ENCOURAGES QUESTIONS FROM STUDENT AND PROVIDES 3.32 83.00 % SATISFACTORY ANSWER?

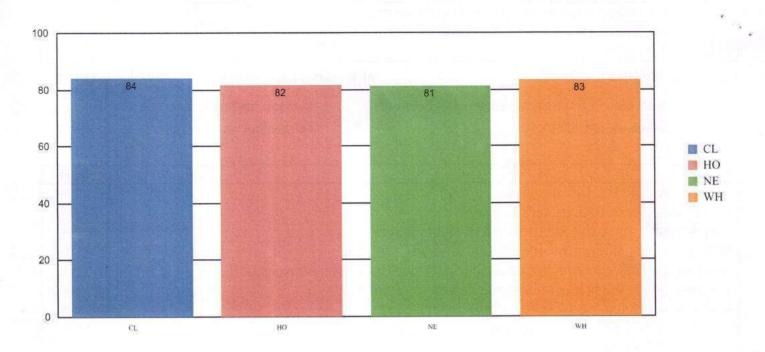
#### Total No Of Students : 30

All Question Average Rating :

81.75 %



3.27



Teachers Sign Vithalizo Vikhe Patil College of Engineering Ahmednagar

Dy. Director (Tech.) Dr. Vithalrao Vikhe Patil Foundation Vadgaon Gupta (Vilad Ghat), Ahmednagar HOD Sign

# DR. VITHALRAO VIKHE PATIL COLLEGE OF ENGINEERING PO MIDC, VILAD GHAT, AHMEDNAGAR - 414111

## Employee Wise Weekly Load

Date :04/06/2022

; COURSE = B.E.

#### Name : DAULE SHASHIR NAMDEO

ID: T007

Designation : ASSTT.PROF.(LECT.)

| Sr. No. | Subject                | Sub. Type | Load | Sect. | Year      | Email                  | Contact No. |
|---------|------------------------|-----------|------|-------|-----------|------------------------|-------------|
| 1       | STRUCTURAL ANALYSIS II | THEORY    | 4    | A     | 3RD<br>YR | shashirdaule@gmail.com | 9423749654  |
| 2       | STRUCTURAL DESIGN II   | THEORY    | 3    | A     | 3RD<br>YR | shashirdaule@gmail.com | 9423749654  |

**Total Working Load :** 

#### Name : BHANDARI PIYUSH KHUSHALCHAND

7

ID: T012

Desid

Designation : ASSTT.PROF.(LECT.)

| Sr. No. | Subject                    | Sub. Type | Load | Sect. | Year      | Email                       | Contact No. |
|---------|----------------------------|-----------|------|-------|-----------|-----------------------------|-------------|
| 1       | ADVANCE SURVEYING          | THEORY    | 3    | A     | 3RD<br>YR | piyush.bhandari08@gmail.com | 9762529238  |
| 2       | CONSTRUCTION<br>MANAGEMENT | ELECTIVE  | 3    | A     | 4TH<br>YR | piyush.bhandari08@gmail.com | 9762529238  |

Total Working Load : 6

Name : ASAVA SURAJ LAXMINARAYAN

ID: T018

Designation : ASSTT.

ASSTT.PROF.(LECT.)

| Sr. No. | Subject  | Sub. Type            | Load | Sect. | Year      | Email                | Contact No. |
|---------|--|----------------------|------|-------|-----------|----------------------|-------------|
| 1       | PROJECT MANAGEMENT<br>AND ENGINEERING<br>ECONOMICS | THEORY               | 3    | A     | 3RD<br>YR | surajasava@gmail.com | 7588169747  |
| 2       | ENVIRONMENTAL<br>STUDIES-I                         | NON CREDIT<br>COURSE | 3    | A     | 1ST<br>YR | surajasava@gmail.com | 7588169747  |

Total Working Load :

Dr.Vinahao Vikhe Patil in of Engineering mednagar

6

Report for Employee Wise Detail

Dy Airedbr -pm Dr. Vithalrao Vikhe P il Foundation Vadgaon Gupta (Vilad Ghat), AhmednagaPage 1 of 2

Designed by SyNchRoniK Inc., Nagpur

#### Name : TAMBE SUPRIYA RAVINDRA

ID: T048

#### Designation : ASSTT.PROF.(LECT.)

| Sr. No. | Subject                      | Sub. Type | Load | Sect. | Year      | Email                  | Contact No. |
|---------|------------------------------|-----------|------|-------|-----------|------------------------|-------------|
| 1       | SYSTEM IN MECHANICAL<br>ENGG | THEORY    | 4    | В     | 1ST<br>YR | gadhesupriya@gmail.com | 9763050363  |

Total Working Load :

#### Name : RAUT RAHUL GANPAT

4

ID: T104

Designation :

n: ASSTT.PROF.(LECT.)

| Sr. No. | Subject                            | Sub. Type | Load | Sect. | Year      | Email | Contact No. |
|---------|------------------------------------|-----------|------|-------|-----------|-------|-------------|
| 1       | PROGRAMMING AND<br>PROBLEM SOLVING | THEORY    | 1    | С     | 1ST<br>YR |       | 9860613261  |

Total Working Load :

Name : KALHAPURE RAJENDRA EKNATH

1

4

etertile - harden

ID: T124

Designation : W/S SUPTD.

| Sr. No. | Subject                          | Sub. Type | Load | Sect. | Year      | Email                      | Contact No. |
|---------|----------------------------------|-----------|------|-------|-----------|----------------------------|-------------|
| 1       | METROLOGY AND<br>QUALITY CONTROL | THEORY    | 4    | A     | 3RD<br>YR | rekalhapure@rediffmail.com | 9960601929  |

Total Working Load :



Principal Dr Vithalvao Vikhe Petil College of Engineering

Designed by SyNchRoniK Inc., Nagpur

Report for Employee Wise Detail